	GMERS Medical College Sola, Ahmedabad						
			ise Time table 3rd				
		14-Feb-22	15-Feb-22	16-Feb-22	17-Feb-22		
		Monday	Tuesday	Wednesday	Thursday		
	09 AM -10 AM	Clinical Posting	Clinical Posting	Clinical Posting	Clinical Posting		
	10 AM -10 AM	Clinical Posting	Clinical Posting	Clinical Posting	Clinical Posting		
	11 AM -10 AM	Clinical Posting	Clinical Posting	Clinical Posting	Clinical Posting		
Week-1	12 AM -10 AM	Lecture CM8.1 Acute Respiratory Infections	Lecture-PE- 1.1,1.2,1.3,1.4- Normal Growth and Development	Lecture SU11.5 post- operative pain Management & chronic pain management	Lecture FM 2.24, FM 2.25 Burns		
	13 AM -10 AM			Lunch Break			
	02 PM - 03 PM						
	Batch A	SGT IM 1.8 Describe and discuss the pathogenesis and development of common arrythmias involved in heart failure particularly atrial fibrillation	RADIOLGY . SGD Ultrasound of uterine & ovarian pathology	SGT OG 13.1 enumerate and discuss physiology of normal labour, mechanism of labour in OA, monitoring of labour including partograph, conduct of labour, pain relief	SGT SU6.1 Gas Gangrene, cellulitis, Necrotising fasciitis		
	Batch B	SGT SU6.1 Gas Gangrene, cellulitis, Necrotising fasciitis	SGT IM 1.8 Describe and discuss the pathogenesis and development of common arrythmias involved in heart failure particularly atrial fibrillation	RADIOLGY . SGD Ultrasound of uterine & ovarian pathology	SGT OG 13.1 enumerate and discuss physiology of normal labour, mechanism of labour in OA, monitoring of labour including partograph, conduct of labour, pain relief		
	Batch C	SGT OG 13.1 enumerate and discuss physiology of normal labour, mechanism of labour in OA, monitoring of labour including partograph, conduct of labour, pain relief	SGT SU6.1 Gas Gangrene, cellulitis, Necrotising fasciitis	SGT IM 1.8 Describe and discuss the pathogenesis and development of common arrythmias involved in heart failure particularly atrial fibrillation	RADIOLGY . SGD Ultrasound of uterine & ovarian pathology		
	Batch D	RADIOLGY . SGD Ultrasound of uterine & ovarian pathology	SGT OG 13.1 enumerate and discuss physiology of normal labour, mechanism of labour in OA, monitoring of labour including partograph, conduct of labour, pain relief	SGT SU6.1 Gas Gangrene, cellulitis, Necrotising fasciitis	SGT IM 1.8 Describe and discuss the pathogenesis and development of common arrythmias involved in heart failure particularly atrial fibrillation		
	03 PM - 04 PM						

Dotoh A	SGT FM 2.35		OPHTHAL- IS- 1.2	SGT_CM 10.2& 10.4
Batch A	Autopsy report- burns	SGT EN 3.6 4.6 SOM & EAR DISCHARGE	define, classify, types, methods of correcting refractive errors	Antenatal care
Batch B	SGT CM 10.2& 10.4 Antenatal care	SGT FM 2.35 Autopsy report- burns	SGTEN 3.6 4.6 SOM & EAR DISCHARGE	OPHTHAL- IS- 1.2 define, classify, types, methods of correcting refractive errors
Batch C	OPHTHAL- IS- 1.2 define, classify, types,methods of correcting refractive errors	SGT CM 10.2& 10.4 Antenatal care	SGT FM 2.35 Autopsy report- burns	SGTEN 3.6 4.6 SOM & EAR DISCHARGE
Batch D	SGT EN 3.6 4.6 SOM & EAR DISCHARGE	OPHTHAL- IS- 1.2 define, classify, types, methods of correcting refractive errors	SGT_CM 10.2& 10.4 Antenatal care	SGT FM 2.35 Autopsy report- burns
04 PM - 05 PM				
Batch A	SGT FM 2.35 Autopsy report - electrical injury	ANAESTHESIA- AS4.4 AS4.5 Observe and describe the principles and the steps/ techniques in maintenance of vital organ functions in patients undergoing surgical procedures Observe and describe the principles and the steps/ techniques in monitoring patients during anaesthesia AS4.6 Observe and describe the principles and the steps/ techniques involved in day care anesthesia AS4.7 Observe and describe the principles and the steps/ techniques involved in anaesthesia outside the operating room	OPHTHAL- IS- 1.2 Hypermetropia, Presbyopia	SGT CM 10.2& 10.4 Antenatal care

Batch B	SGT_CM 10.2&	SGT FM 2.35 Autopsy	ANAESTHESIA- AS4.4	OPHTHAL- IS- 1.2
	10.4 Antenatal care	report - electrical injury	AS4.5 Observe and describe the principles and the steps/ techniques in maintenance of vital organ functions in patients undergoing surgical procedures Observe and describe the principles and the steps/ techniques in monitoring patients during anaesthesia	Hypermetropia, Presbyopia
			AS4.6 Observe and describe the principles and the steps/ techniques involved in day care anesthesia AS4.7 Observe and describe the principles and the steps/ techniques involved in anaesthesia outside the operating room	
Batch C	OPHTHAL- IS- 1.2 Hypermetropia, Presbyopia	SGT CM 10.2& 10.4 Antenatal care	SGT FM 2.35 Autopsy report - electrical injury	ANAESTHESIA- AS4.4 AS4.5 Observe and describe the principles and the steps/ techniques in maintenance of vital organ functions in patients undergoing surgical procedures Observe and describe the principles and the steps/ techniques in monitoring patients during anaesthesia
				AS4.6 Observe and describe the principles and the steps/ techniques involved in day care anesthesia AS4.7 Observe and describe the principles and the steps/ techniques involved in anaesthesia outside the operating room

	Batch D	ANAESTHESIA- AS4.4 AS4.5 Observe and describe the principles and the steps/ techniques in maintenance of vital organ functions in patients undergoing surgical procedures Observe and describe the principles and the steps/ techniques in monitoring patients during anaesthesia AS4.6 Observe and describe the principles and the steps/ techniques involved in day care anesthesia AS4.7 Observe and describe the principles and the steps/ techniques involved in day care anesthesia outside the operating room	OPHTHAL- IS- 1.2 Hypermetropia, Presbyopia	SGT CM 10.2& 10.4 Antenatal care	SGT FM 2.35 Autopsy report - electrical injury
--	---------	---	--	-------------------------------------	---

		21-Feb-22	22-Feb-22	23-Feb-22	24-Feb-22
		Monday	Tuesday	Wednesday	Thursday
	09 AM -10 AM	Clinical Posting	Clinical Posting	Clinical Posting	Clinical Posting
	10 AM - 11 AM	Clinical Posting	Clinical Posting	Clinical Posting	Clinical Posting
	11 AM - 12 PM	Clinical Posting	Clinical Posting	Clinical Posting	Clinical Posting
Week-2	12 PM - 01 PM	Lecture CM8.1 Polio (National Program)	Lec 1.1 Define and birth rate, maternal mortality & morbdity.Lecture 1.2 Define and discuss perinatal mortality and morbidity including perinatal and neonatal mortality and morbidity audit.Lecture 1.3 Define and discuss still birth and abortion.	Lecture SU12.1 Basics in Nutrition	Lecture FM 2.24, FM 2.25 Scalds, Electrocution
	01 PM - 02 PM			Lunch Break	
	02 PM - 03 PM				
	Batch A	SGT IM 1.9 Describe and discuss the clinical presentation and features, diagnosis, recognition and management of acute rheumatic fever	RADIOLOGY SGD Ultrasound in female infertility and HSG	SGT OG 13.1 principles of induction and acceleration of labour, management of third stage of labour	SGT SU6.1 SIRS: systemic Inflammatory Response Syndrome and Sepsis

	Batch B	SGT SU6.1 SIRS: systemic Inflammatory Response Syndrome and Sepsis	SGT IM 1.9 Describe and discuss the clinical presentation and features, diagnosis, recognition and management of acute rheumatic fever	RADIOLOGY SGD Ultrasound in female infertility and HSG	SGT OG 13.1 principles of induction and acceleration of labour, management of third stage of labour
	Batch C	SGT OG 13.1 principles of induction and acceleration of labour, management of third stage of labour	SGT SU6.1 SIRS: systemic Inflammatory Response Syndrome and Sepsis	SGT IM 1.9 Describe and discuss the clinical presentation and features, diagnosis, recognition and management of acute rheumatic fever	RADIOLOGY SGD Ultrasound in female infertility and HSG
	Batch D	RADIOLOGY SGD Ultrasound in female infertility and HSG	SGT OG 13.1 principles of induction and acceleration of labour, management of third stage of labour	SGT SU6.1 SIRS: systemic Inflammatory Response Syndrome and Sepsis	SGT IM 1.9 Describe and discuss the clinical presentation and features, diagnosis, recognition and management of acute rheumatic fever
	03 PM - 04 PM				
	Batch A	SGT FM 2.35 Autopsy report - hanging	SGT EN 2.4 3.1 TFT & OTOMICROSCOPY EXAMINATION	OPHTHAL- IS - 1.2 MYOPIA	SGT CM 10.2& 10.4 Intranatal Care
	Batch B	SGT CM 10.2& 10.4 Intranatal Care	SGT FM 2.35 Autopsy report - hanging	SGT EN 2.4 3.1 TFT & OTOMICROSCOPY EXAMINATION	OPHTHAL- IS - 1.2 MYOPIA
	Batch C	OPHTHAL- IS - 1.2 MYOPIA	SGT CM 10.2& 10.4 Intranatal Care	SGT FM 2.35 Autopsy report - hanging	SGT EN 2.4 3.1 TFT & OTOMICROSCOPY EXAMINATION
	Batch D	SGT EN 2.4 3.1 TFT & OTOMICROSCOPY EXAMINATION	ophthal- IS - 1.2 Myopia	SGT CM 10.2& 10.4 Intranatal Care	SGT FM 2.35 Autopsy report - hanging
	04 PM - 05 PM				
	Batch A	SGT FM 2.21 Examination of a scene of hanging	SGT PE-1.4, 11.5- Perform anthropometric measurements, document on growth charts and interpret,BMI	OPHTHAL- 1.2 Astigmatisum, Aphakia	SGT CM 10.2& 10.4 Intranatal Care
	Batch B	SGT CM 10.2& 10.4 Intranatal Care	SGT FM 2.21 Examination of a scene of hanging	SGT PE-1.4, 11.5- Perform anthropometric measurements, document on growth charts and interpret,BMI	OPHTHAL- 1.2 Astigmatisum, Aphakia
	Batch C	OPHTHAL- 1.2 Astigmatisum, Aphakia	SGT CM 10.2& 10.4 Intranatal Care	SGT FM 2.21 Examination of a scene of hanging	SGT PE-1.4, 11.5- Perform anthropometric measurements, document on growth charts and interpret,BMI
	Batch D	SGT PE-1.4, 11.5- Perform anthropometric measurements, document on growth charts and interpret, BMI	OPHTHAL- 1.2 Astigmatisum, Aphakia	SGT CM 10.2& 10.4 Intranatal Care	SGT FM 2.21 Examination of a scene of hanging
1					
		28-Feb-22	1-Mar-22	2-Mar-22	3-Mar-22

	09 AM -10 AM	Clinical Posting	Holiday	Clinical Posting	Clinical Posting
	10 AM - 11 AM	Clinical Posting		Clinical Posting	Clinical Posting
Week-3	11 AM - 12 PM	Clinical Posting		Clinical Posting	Clinical Posting
	12 PM - 01 PM	Lecture CM8.1 Food Poisoning & hookwork infection		Lecture SU12.2 fluid and electrolyte balance 1	Introduction to orthopaedics
	01 PM - 02 PM			Lunch Break	
	02 PM - 03 PM		Holiday		
	Batch A	SGT IM 1.23 Describe, prescribe and communicate non pharmacologic management of heart failure including sodium restriction, physical activity and limitations		SGT OG 13.2 define, describe the causes, pathophysiology, diagnosis, investigation and management of preterm labour, PROM and postdate pregnancy	SGT SU6.2 Prevention of surgical Infection & Antimicrobial treatment
	Batch B	SGT SU6.2 Prevention of surgical Infection & Antimicrobial treatment		RADIOLOGY SGD X- ray SPINE and Role of MRI of Spine	SGT OG 13.2 define, describe the causes, pathophysiology, diagnosis, investigation and management of preterm labour, PROM and postdate pregnancy
	Batch C	SGT OG 13.2 define, describe the causes, pathophysiology, diagnosis, investigation and management of preterm labour, PROM and postdate pregnancy		SGT IM 1.23Describe, prescribe and communicate non pharmacologic management of heart failure including sodium restriction, physical activity and limitations	RADIOLOGY SGD X- ray SPINE and Role of MRI of Spine
	Batch D	RADIOLOGY SGD X-ray SPINE and Role of MRI of Spine		SGT SU6.2 Prevention of surgical Infection & Antimicrobial treatment	SGT IM 1.23Describe, prescribe and communicate non pharmacologic management of heart failure including sodium restriction, physical activity and limitations
	03 PM - 04 PM				

Batch A	OR 3.2 joint Aspration		OPHTHAL- IS- 1.3 "Demonstrate the steps in performing the visual acuity assessment for distance vision, near vision, colour vision, the pin hole test and the menace and blink reflexes	SGT CM 10.2& 10.4 Post natal care
Batch B	SGT CM 10.2& 10.4 Post natal care		SGT EN 2.8 PTA & IMPEDANCE	OPHTHAL- IS- 1.3 "Demonstrate the steps in performing the visual acuity assessment for distance vision, near vision, colour vision, the pin hole test and the menace and blink reflexes "
Batch C	OPHTHAL- IS- 1.3 "Demonstrate the steps in performing the visual acuity assessment for distance vision, near vision, colour vision, the pin hole test and the menace and blink reflexes		OR 3.2 joint Aspration	SGT EN 2.8 PTA & IMPEDANCE
Batch D	SGT EN 2.8 PTA & IMPEDANCE		SGT CM 10.2& 10.4 Post natal care	OR 3.2 joint Aspration
04 PM - 05 PM				
Batch A	OR 3.3 DOAP session video demo - Drainage of ascent		OPHTHAL- SDL -9.3 Describe the role of refractive error correction in a patient with headache and enumerate the indications for referral.	SGT CM 10.2& 10.4 Post natal care
Batch B	SGT CM 10.2& 10.4 Post natal care			OPHTHAL- SDL -9.3 Describe the role of refractive error correction in a patient with headache and enumerate the indications for referral.
Batch C	OPHTHAL- SDL -9.3 Describe the role of refractive error correction in a patient with headache and enumerate the indications for referral.		OR 3.3 DOAP session video demo - Drainage of ascent	
Batch D			SGT CM 10.2& 10.4 Post natal care	OR 3.3 DOAP session video demo - Drainage of ascent
	7-Mar-22	8-Mar-22	9-Mar-22	10-Mar-22
	Monday	Tuesday	Wednesday	Thursday
09 AM -10 AM	Clinical Posting	Clinical Posting	Clinical Posting	Clinical Posting
	1.		-	

10 AM - 11 AM

Clinical Posting

Clinical Posting Clinical Posting

Clinical Posting

	11 AM - 12 PM	Clinical Posting	Clinical Posting	Clinical Posting	Clinical Posting
Week-4	12 PM - 01 PM	Lecture CM8.1 Vector borne Diseases (Malaria)	Lecture-PE- 8.1,8.2,8.3,8.4,8.5 - Infant and young child feeding practices.	ANAESTHESIA LECTURE- AS1.2 Describe the evolution of Anaesthesiology as a modern specialty Describe the roles of Anaesthesiologist in the medical profession (including as a peri- operative physician, in the intensive care and high dependency units, in the management of acute and chronic pain, including labour analgesia, in the resuscitation of acutely ill) AS1.4 Describe the prospects of Anaesthesiology as a career	Lecture FM FM 2.24, FM 2.25 Miscellaneous thermal injuries
	01 PM - 02 PM			Lunch break	
	02 PM - 03 PM				
	Batch A	SGT IM 1.24 Describe and discuss the pharmacology of drugs including indications, contraindications in the management of heart failure including diuretics, ACE inhibitors, Beta blockers, aldosterone antagonists and	RADIOLOGY SGD Rickets and scurvy- Radiological findings	SGD OG 13.2 define, describe the causes, pathophysiology, diagnosis, investigation and management of preterm labour, PROM and postdate pregnancy	SGT SU6.1 Tropical Infections and infestations: Amoebiasis, Hydatid disease
	Batch B	SGT SU6.1 Tropical Infections and infestations: Amoebiasis, Hydatid disease	SGT IM 1.24Describe and discuss the pharmacology of drugs including indications, contraindications in the management of heart failure including diuretics, ACE inhibitors, Beta blockers, aldosterone antagonists and cardiac glycosides	RADIOLOGY SGD Rickets and scurvy- Radiological findings	SGD OG 13.2 define, describe the causes, pathophysiology, diagnosis, investigation and management of preterm labour, PROM and postdate pregnancy
	Batch C	SGD OG 13.2 define, describe the causes, pathophysiology, diagnosis, investigation and management of preterm labour, PROM and postdate pregnancy	SGT SU6.1 Tropical Infections and infestations: Amoebiasis, Hydatid disease	SGT IM 1.24Describe and discuss the pharmacology of drugs including indications, contraindications in the management of heart failure including diuretics, ACE inhibitors, Beta blockers, aldosterone antagonists and cardiac glycosides	RADIOLOGY SGD Rickets and scurvy- Radiological findings

D-L D				
Batch D 03 PM - 04 PM	RADIOLOGY SGD Rickets and scurvy- Radiological findings	SGD OG 13.2 define, describe the causes, pathophysiology, diagnosis, investigation and management of preterm labour, PROM and postdate pregnancy	SGT SU6.1 Tropical Infections and infestations: Amoebiasis, Hydatid disease	SGT IM 1.24Describe and discuss the pharmacology of drugs including indications, contraindications in the management of heart failure including diuretics, ACE inhibitors, Beta blockers, aldosterone antagonists and cardiac glycosides
03 PM - 04 PM				
Batch A	SGT FM 2.35 Autopsy report - strangulation/throttli ng	SGT EN 2.9 X RAYS, CT & HPE	OPHTHAL- IS- 2.1, 2.2 Enumerate the causes, describe and discuss the aetiology, clinical presentations,	SGT CM 10.2& 10.4 Newborn care
Batch B	SGT CM 10.2& 10.4 Newborn care	SGT FM 2.35 Autopsy report - strangulation/throttling	SGT EN 2.9 X RAYS, CT & HPE	OPHTHAL- IS- 2.1, 2.2 Enumerate the causes, describe and discuss the aetiology, clinical presentations, symptoms and signs, and diagnostic features of common conditions of the lid and adnexa including Hordeolum externum/ internum, blepharitis, preseptal cellulitis
Batch C	OPHTHAL- IS- 2.1, 2.2 Enumerate the causes, describe and discuss the aetiology, clinical presentations, symptoms and signs, and diagnostic features of common conditions of the lid and adnexa including Hordeolum externum/ internum, blepharitis, preseptal cellulitis	SGT CM 10.2& 10.4 Newborn care	SGT FM 2.35 Autopsy report - strangulation/throttling	SGT EN 2.9 X RAYS, CT & HPE
Batch D	SGT EN 2.9 X RAYS, CT & HPE	OPHTHAL- IS- 2.1, 2.2 Enumerate the causes, describe and discuss the aetiology, clinical presentations, symptoms and signs, and diagnostic features of common conditions of the lid and adnexa including Hordeolum externum/ internum, blepharitis, preseptal cellulitis	SGT CM 10.2& 10.4 Newborn carej	SGT FM 2.35 Autopsy report - strangulation/throttling
04 PM - 05 PM				

Batch A	SGT FM 2.35 Autopsy report - drowning		OPHTHAL- IS- 2.1, 2.3 Enumerate the causes, describe and discuss the aetiology, clinical presentations, symptoms and signs, and diagnostic features of common conditions of the lid and adnexa, ptosis, entropion, ectropion	SGT CM 10.2& 10.4 Newborn care
Batch B	SGT CM 10.2& 10.4 Newborn care	SGT FM 2.35 Autopsy report - drowning		OPHTHAL- IS- 2.1, 2.3 Enumerate the causes, describe and discuss the aetiology, clinical presentations, symptoms and signs, and diagnostic features of common conditions of the lid and adnexa, ptosis, entropion, ectropion
Batch C	OPHTHAL- IS- 2.1, 2.3 Enumerate the causes, describe and discuss the aetiology, clinical presentations, symptoms and signs, and diagnostic features of common conditions of the lid and adnexa, ptosis, entropion, ectropion	SGT CM 10.2& 10.4 Newborn care	SGT FM 2.35 Autopsy report - drowning	
Batch D		OPHTHAL- IS- 2.1, 2.3 Enumerate the causes, describe and discuss the aetiology, clinical presentations, symptoms and signs, and diagnostic features of common conditions of the lid and adnexa, ptosis, entropion, ectropion	SGT CM 10.2& 10.4 Newborn care	SGT FM 2.35 Autopsy report - drowning

		14-Mar-22	15-Mar-22	16-Mar-22	17-Mar-22
		Monday	Tuesday	Wednesday	Thursday
	09 AM -10 AM	Clinical Posting	Clinical Posting	Clinical Posting	Clinical Posting
	10 AM - 11 AM	Clinical Posting	Clinical Posting	Clinical Posting	Clinical Posting
	11 AM - 12 PM	Clinical Posting	Clinical Posting	Clinical Posting	Clinical Posting
Week-5	12 PM - 01 PM	Lecture CM8.1 Vector borne Diseases (Dengue and Chikengunea)	Lecture 2.1 Describe and discuss the development and anatomy of the feamale reproductive tract, relationship to other pelvic organs, applied anatomy as related to Obstetrics and Gynaecology.	Lecture SU12.2 fluid and electrolyte balance 2	Lecture FM 2.21, FM 2.22 Hanging
	01 PM - 02 PM			Lunch break	
	02 PM - 03 PM				

Batch A	SGT IM 2.15	RADIOLOGY SGD X-	SGT OG 14.1	SGT SU6.1 Tropical
DatenA	Discuss and describe the medications used in patients with an acute coronary syndrome based on the clinical presentation	RAY KUB + IVP and CT scan IVP	enumerate and discuss the diameters of maternal pelvis and types	Infections and infestations: Round Worm, Asiatic Cholangiohepatitis
Batch B	SGT SU6.1 Tropical Infections and infestations: Round Worm, Asiatic Cholangiohepatitis	SGT IM 2.15 Discuss and describe the medications used in patients with an acute coronary syndrome based on the clinical presentation	SGD X-RAY KUB + IVP and CT scan IVP	SGT OG 14.1 enumerate and discuss the diameters of maternal pelvis and types
Batch C	SGT OG 14.1 enumerate and discuss the diameters of maternal pelvis and types	SGT SU6.1 Tropical Infections and infestations: Round Worm, Asiatic Cholangiohepatitis	SGT IM 2.15 Discuss and describe the medications used in patients with an acute coronary syndrome based on the clinical presentation	RADIOLOGY SGD X- RAY KUB + IVP and CT scan IVP
Batch D	RADIOLOGY SGD X-RAY KUB + IVP and CT scan IVP	SGT OG 14.1 enumerate and discuss the diameters of maternal pelvis and types	SGT SU6.1 Tropical Infections and infestations: Round Worm, Asiatic Cholangiohepatitis	SGT IM 2.15 Discuss and describe the medications used in patients with an acute coronary syndrome based on the clinical presentation
03 PM - 04 PM				
Batch A	SGT FM 3.22, FM 3.23 Certificate of potency in male	SGT EN 2.11 PREMALIGNANT & MALIGNANT CONDITIONS	OPHTHAL-IS, 2.1, 2.4 Enumerate the causes, describe and discuss the aetiology, clinical presentations, symptoms and signs, and diagnostic features of common conditions of the lid and adnexa dacryocystitis, hemangioma, dermoid	SGT CM 10.2& 10.4 Child health Problems Low birth weight
Batch B	SGT CM 10.2& 10.4 Child health Problems Low birth weight	SGT FM 3.22, FM 3.23 Certificate of potency in male	SGT EN 2.11 PREMALIGNANT & MALIGNANT CONDITIONS	OPHTHAL- IS, 2.1, 2.4 Enumerate the causes, describe and discuss the aetiology, clinical presentations, symptoms and signs, and diagnostic features of common conditions of the lid and adnexa dacryocystitis, hemangioma, dermoid

	Batch C	OPHTHAL-IS, 2.1, 2.4 Enumerate the causes, describe and discuss the aetiology, clinical presentations, symptoms and signs, and diagnostic features of common conditions of the lid and adnexa dacryocystitis, hemangioma, dermoid	SGT CM 10.2& 10.4 Child health Problems Low birth weight	SGT FM 3.22, FM 3.23 Certificate of potency in male	SGT EN 2.11 PREMALIGNANT & MALIGNANT CONDITIONS
	Batch D	SGT EN 2.11 PREMALIGNANT & MALIGNANT CONDITIONS	OPHTHAL- 2.1, 2.4 Enumerate the causes, describe and discuss the aetiology, clinical presentations, symptoms and signs, and diagnostic features of common conditions of the lid and adnexa dacryocystitis, hemangioma, dermoid	SGT CM 10.2& 10.4 Child health Problems Low birth weight	SGT FM 3.22, FM 3.23 Certificate of potency in male
	04 PM - 05 PM				
	Batch A	SGT FM 3.22, FM 3.23 Certificate of potency in female	SGT PE-1.7-Perform developmental assessment and interpret	OPHTHAL- SDL-2.1 differeantiate between various lid abnormalities	SGT CM 10.2& 10.4 Child health Problems Low birth weight
	Batch B	SGT CM 10.2& 10.4 Child health Problems Low birth weight	SGT FM 3.22, FM 3.23 Certificate of potency in female	SGT-PE-1.7-Perform developmental assessment and interpret	OPHTHAL- SDL-2.1 differeantiate between various lid abnormalities
	Batch C	OPHTHAL- SDL-2.1 differeantiate between various lid abnormalities	SGT CM 10.2& 10.4 Child health Problems Low birth weight	SGT FM 3.22, FM 3.23 Certificate of potency in female	SGT-PE-1.7-Perform developmental assessment and interpre
	Batch D	SGT-PE-1.7- Perform developmental assessment and interpret	OPHTHAL- SDL-2.1 differeantiate between various lid abnormalities	SGT CM 10.2& 10.4 Child health Problems Low birth weight	SGT FM 3.22, FM 3.23 Certificate of potency in female
		21-Mar-22	22-Mar-22	23-Mar-22	24-Mar-22
		Monday	Tuesday	Wednesday	Thursday
	09 AM -10 AM	Clinical Posting	Clinical Posting	Clinical Posting	Clinical Posting
	10 AM - 11 AM	Clinical Posting	Clinical Posting	Clinical Posting	Clinical Posting
	11 AM - 12 PM	Clinical Posting	Clinical Posting	Clinical Posting	Clinical Posting
Week-6	12 PM - 01 PM	CM8.1 Vector borne Diseases (Fileriasis & others)	lecture OG 22.1describe the clinical characteristics of physiological vaginal discharge	Lecture SU12.3 Enteral and Parenteral Nutrition	
	01 PM - 02 PM			LUNCH BRECK	
	02 PM - 03 PM				

Batch A	SGT IM 2.14 2.15 Discuss and describe the indications for admission to a coronary care unit and supportive therapy for a patient with acute coronary syndrome	RADIOLOGY SGD Imaging in CV stroke	SGT OG 14.2 discuss the mechanism of normal labour, define nd describe obstructed labour, its clinical features, prevention and management	SGT SU6.1 Tropical Infections and infestations: filariasis, mycetoma
Batch B	SGT SU6.1 Tropical Infections and infestations: filariasis, mycetoma	SGT IM 2.14 Discuss and describe the indications for admission to a coronary care unit and supportive therapy for a patient with acute coronary syndrome	RADIOLOGY SGD Imaging in CV stroke	SGT OG 14.2 discuss the mechanism of normal labour, define nd describe obstructed labour, its clinical features, prevention and management
Batch C	SGT OG 14.2 discuss the mechanism of normal labour, define nd describe obstructed labour, its clinical features, prevention and management	SGT SU6.1 Tropical Infections and infestations: filariasis, mycetoma	SGT IM 2.14 2.15 Discuss and describe the indications for admission to a coronary care unit and supportive therapy for a patient with acute coronary syndrome	RADIOLOGY SGD Imaging in CV stroke
Batch D 03 PM - 04 PM	RADIOLOGY SGD Imaging in CV stroke	SGT OG 14.2 discuss the mechanism of normal labour, define nd describe obstructed labour, its clinical features, prevention and management	SGT SU6.1 Tropical Infections and infestations: filariasis, mycetoma	SGT IM 2.14 2.15 Discuss and describe the indications for admission to a coronary care unit and supportive therapy for a patient with acute coronary syndrome
Batch A	OR 13.1 Cast	SGT EN 2.12	OPHTHAL- IS 2.3	SGT CM 10.2& 10.4
	application	INFORMED CONSENT TO PATIENT & FAMILY	Demonstrate under supervision clinical procedures performed in the lid including: bells phenomenon, assessment of entropion/ ectropion, perform the regurgitation test of lacrimal sac. massage technique in cong. dacryocystitis, and trichiatic cilia removal by epilation	Child health Problems - Behavioral Problems

D- L-L-D				
Batch B	SGT CM 10.2& 10.4 Child health Problems - Behavioral Problems	OR 13.1 Cast application	SGT EN 2.12 INFORMED CONSENT TO PATIENT & FAMILY	OPHTHAL- IS 2.3 Demonstrate under supervision clinical procedures performed in the lid including: bells phenomenon, assessment of entropion/ ectropion, perform the regurgitation test of lacrimal sac. massage technique in cong. dacryocystitis, and trichiatic cilia removal by epilation
Batch C	OPHTHAL- IS 2.3 Demonstrate under supervision clinical procedures performed in the lid including: bells phenomenon, assessment of entropion/ ectropion, perform the regurgitation test of lacrimal sac. massage technique in cong. dacryocystitis, and trichiatic cilia removal by epilation	SGT CM 10.2& 10.4 Child health Problems - Behavioral Problems	OR 13.1 Cast application	SGT EN 2.12 INFORMED CONSENT TO PATIENT & FAMILY
Batch D	SGT EN 2.12 INFORMED CONSENT TO PATIENT & FAMILY	OPHTHAL- IS 2.3 Demonstrate under supervision clinical procedures performed in the lid including: bells phenomenon, assessment of entropion/ ectropion, perform the regurgitation test of lacrimal sac. massage technique in cong. dacryocystitis, and trichiatic cilia removal by epilation	SGT CM 10.2& 10.4 Child health Problems - Behavioral Problems	OR 13.1 Cast application
04 PM - 05 PM				
Batch A	OR 13.2 Demostion	ANAESTHESIA-SGD- AS6.1 Describe the principles of monitoring and resuscitation in the recovery room AS6.2 Observe and enumerate the contents of the crash cart and describe the equipment used in the recovery room AS6.3 Describe the common complications encountered by patients in the recovery room, their recognition and principles of management	OPHTHAL- SDL-2.3 , Demonstrate under supervision clinical procedures performed in the lid including: bells phenomenon, assessment of entropion/ ectropion, perform the regurgitation test of lacrimal sac. massage technique in cong. dacryocystitis, and trichiatic cilia removal by epilation	SGT CM 10.2& 10.4 Child health Problems - Behavioral Problems

Batch B	SGT CM 10.2& 10.4 Child health Problems - Behavioral Problems	OR 13.2 Demostion	ANAESTHESIA-SGD- AS6.1 Describe the principles of monitoring and resuscitation in the recovery room AS6.2 Observe and enumerate the contents of the crash cart and describe the equipment used in the recovery room AS6.3 Describe the common complications encountered by patients in the recovery room, their recognition and principles of management	OPHTHAL- SDL-2.3 , Demonstrate under supervision clinical procedures performed in the lid including: bells phenomenon, assessment of entropion/ ectropion, perform the regurgitation test of lacrimal sac. massage technique in cong. dacryocystitis, and trichiatic cilia removal by epilation
Batch C	OPHTHAL- SDL-2.3 , Demonstrate under supervision clinical procedures performed in the lid including: bells phenomenon, assessment of entropion/ ectropion, perform the regurgitation test of lacrimal sac. massage technique in cong. dacryocystitis, and trichiatic cilia removal by epilation	SGT CM 10.2& 10.4 Child health Problems - Behavioral Problems	OR 13.2 Demostion	ANAESTHESIA-SGD- AS6.1 Describe the principles of monitoring and resuscitation in the recovery room AS6.2 Observe and enumerate the contents of the crash cart and describe the equipment used in the recovery room AS6.3 Describe the common complications encountered by patients in the recovery room, their recognition and principles of management
Batch D	ANAESTHESIA- SGD- AS6.1 Describe the principles of monitoring and resuscitation in the recovery room AS6.2 Observe and enumerate the contents of the crash cart and describe the equipment used in the recovery room AS6.3 Describe the common complications encountered by patients in the recovery room, their recognition and principles of management	OPHTHAL- SDL-2.3, Demonstrate under supervision clinical procedures performed in the lid including: bells phenomenon, assessment of entropion/ ectropion, perform the regurgitation test of lacrimal sac. massage technique in cong. dacryocystitis, and trichiatic cilia removal by epilation	SGT CM 10.2& 10.4 Child health Problems - Behavioral Problems	OR 13.2 Demostion

		28-Mar-22	29-Mar-22	30-Mar-22	31-Mar-22
		Monday	Tuesday	Wednesday	Thursday
	09 AM -10 AM	Clinical Posting	Clinical Posting	Clinical Posting	Clinical Posting
	10 AM - 11 AM	Clinical Posting	Clinical Posting	Clinical Posting	Clinical Posting
	11 AM - 12 PM	Clinical Posting	Clinical Posting	Clinical Posting	Clinical Posting
Week-7	12 PM - 01 PM	Lecture CM3.6,CM8. 3 National Vector Borne Ddisease Control Programme	Lecture 3.1 Describe the physiology of ovulation, menstruation, ferilization, and implitation and gametogenesis.	Lecture SU13.1 Organ transplantation - immunological basis Principles of immunosuppressive therapy	Lecture FM 2.21, FM2. 22 Strangulation, Suffocation etc
	01 PM - 02 PM			Lunch break	
	02 PM - 03 PM				
	Batch A	SGT IM 2.15 Discuss and describe the medications used in patients with an acute coronary syndrome based on the clinical presentation	RADIOLOGY SGD Chest X-ray- Abnormal- RS	SGT OG 14.2 discuss the mechanism of normal labour, define nd describe obstructed labour, its clinical features, prevention and management	SGT SU6.1 Tropical Infections and infestations: Leprosy, tuberculous cervical lymphadenitis
	Batch B	SGT SU6.1 Tropical Infections and infestations: Leprosy, tuberculous cervical lymphadenitis	SGT IM 2.15 Discuss and describe the medications used in patients with an acute coronary syndrome based on the clinical presentation	SGD Chest X-ray- Abnormal- RS	SGT OG 14.2 discuss the mechanism of normal labour, define nd describe obstructed labour, its clinical features, prevention and management
	Batch C	SGT OG 14.2 discuss the mechanism of normal labour, define nd describe obstructed labour, its clinical features, prevention and management	SGT SU6.1 Tropical Infections and infestations: Leprosy, tuberculous cervical lymphadenitis	SGT IM 2.15 Discuss and describe the medications used in patients with an acute coronary syndrome based on the clinical presentation	RADIOLOGY SGD Chest X-ray- Abnormal- RS

Datch D				
Batch D	RADIOLOGY SGD Chest X-ray- Abnormal- RS	SGT OG 14.2 discuss the mechanism of normal labour, define nd describe obstructed labour, its clinical features, prevention and management	SGT SU6.1 Tropical Infections and infestations: Leprosy, tuberculous cervical lymphadenitis	SGT IM 2.15 Discuss and describe the medications used in patients with an acute coronary syndrome based on the clinical presentation
03 PM - 04 PM				
Batch A	SGT FM 14.10 Visit to museum - for photographs	SGT EN 2.13 FOREIGN BODIES IN EMERGENCIES OF ENT	OPHTHAL- IS -2.4 Describe the aetiology, clinical presentation. Discuss the complications and management of orbital cellulitis	SGT CM 10.2& 10.4 Infant & Young Child Feeding (BFHI/MAA,)
Batch B	SGT CM 10.2& 10.4 Infant & Young Child Feeding (BFHI/MAA,)	SGT FM 14.10 Visit to museum - for photographs	SGT EN 2.13 FOREIGN BODIES IN EMERGENCIES OF ENT	OPHTHAL- IS -2.4 Describe the aetiology, clinical presentation. Discuss the complications and management of orbital cellulitis
Batch C	OPHTHAL- IS -2.4 Describe the aetiology, clinical presentation. Discuss the complications and management of orbital cellulitis	SGT CM 10.2& 10.4 Infant & Young Child Feeding (BFHI/MAA,)	SGT FM 14.10 Visit to museum - for photographs	SGT EN 2.13 FOREIGN BODIES IN EMERGENCIES OF ENT
Batch D	SGT EN 2.13 FOREIGN BODIES IN EMERGENCIES OF ENT	OPHTHAL- IS -2.4 Describe the aetiology, clinical presentation. Discuss the complications and management of orbital cellulitis	SGT CM 10.2& 10.4 Infant & Young Child Feeding (BFHI/MAA,)	SGT FM 14.10 Visit to museum - for photographs
04 PM - 05 PM				
Batch A	SGT FM 14.10 Visit to museum for wet specimens	SGT-PE-34.6, 34.7- Identification of BCG scar and MT interpretation	OPHTHAL -IS -2.5, Describe the clinical features on ocular examination and management of a patient with cavernous sinus thrombosis	SGT CM 10.2& 10.4 Infant & Young Child Feeding (BFHI/MAA,)
Batch B	SGT CM 10.2& 10.4 Infant & Young Child Feeding (BFHI/MAA,)	SGT FM 14.10 Visit to museum for wet specimens	SGT-PE-34.6, 34.7- Identification of BCG scar and MT interpretation	OPHTHAL -IS -2.5, Describe the clinical features on ocular examination and management of a patient with cavernous sinus thrombosis
Batch C	OPHTHAL -IS -2.5, Describe the clinical features on ocular examination and management of a patient with cavernous sinus thrombosis	SGT CM 10.2& 10.4 Infant & Young Child Feeding (BFHI/MAA,)	SGT FM 14.10 Visit to museum for wet specimens	SGT-PE-34.6, 34.7- Identification of BCG scar and MT interpretation

	Batch D	SGT-PE-34.6, 34.7- Identification of BCG scar and MT interpretation	OPHTHAL -IS -2.5, Describe the clinical features on ocular examination and management of a patient with cavernous sinus thrombosis	SGT CM 10.2& 10.4 Infant & Young Child Feeding (BFHI/MAA,)	SGT FM 14.10 Visit to museum for wet specimens
	1	4-Apr-22	5-Apr-22	6-Apr-22	7-Apr-22
		Monday	Tuesday	Wednesday	Thursday
	09 AM -10 AM	Clinical Posting	Clinical Posting	Clinical Posting	Clinical Posting
	10 AM - 11 AM	Clinical Posting	Clinical Posting	Clinical Posting	Clinical Posting
	11 AM - 12 PM	Clinical Posting	Clinical Posting	Clinical Posting	Clinical Posting
Week-8	12 PM - 01 PM	Lecture CM8.1 Rabies	Lecture-PE- 19.1,19.2,19.3,19.4,19.5 ,19.8,19.9,19.16- Universal Immunization Program and vaccines	ANAESTHESIA LECTURE-AS3.1 Describe the principles of preoperative evaluation Elicit, present and document an appropriate history including medication history in a patient AS3.2 undergoing Surgery as it pertains to a preoperative anaesthetic evaluation Demonstrate and document an appropriate clinical examination in a patient undergoing General AS3.3 Surgery AS3.4 Choose and interpret appropriate testing for patients undergoing Surgery AS3.5 Determine the readiness for General Surgery in a patient based on the preoperative evaluation AS3.6 Choose and write a prescription for appropriate premedications for patients undergoing surgery	Lecture FM 2.23 Drowning
	01 PM - 02 PM			Lunch Break	
	02 PM - 03 PM				
	Batch A	SGT IM 5.4 Describe and discuss the epidemiology, microbiology, immunology and clinical evolution of infective (viral)	RADIOLOGY SGD Barium Study and CT scan for bowel	SGT OG 14.3 describe and discuss rupture uterus, causes, diagnosis, management	SGT SU14.1 Aseptic techniques, sterilization and disinfection
	Batch B	SGT SU14.1 Aseptic techniques, sterilization and disinfection	SGT IM 5.4 Describe and discuss the epidemiology, microbiology, immunology and clinical evolution of infective (viral) hepatitis	RADIOLOGY SGD Barium Study and CT scan for bowel	SGT OG 14.3 describe and discuss rupture uterus, causes, diagnosis, management

D-1-1-C				
Batch C	SGT OG 14.3 describe and discuss rupture uterus, causes, diagnosis, management	SGT SU14.1 Aseptic techniques, sterilization and disinfection	SGT IM 5.4 Describe and discuss the epidemiology, microbiology, immunology and clinical evolution of infective (viral) hepatitis	RADIOLOGY SGD Barium Study and CT scan for bowel
Batch D	RADIOLOGY SGD Barium Study and CT scan for bowel	SGT OG 14.3 describe and discuss rupture uterus, causes, diagnosis, management	SGT SU14.1 Aseptic techniques, sterilization and disinfection	SGT IM 5.4 Describe and discuss the epidemiology, microbiology, immunology and clinical evolution of infective (viral) hepatitis
03 PM - 04 PM				
Batch A	SGT FM 6.1 to 6.3 Examination of slides	SGT EN 2.15 3.6 EMERGENCY OF ENT & NATIONAL PROGRAMS	OPHTHAL- IS-2.6 Enumerate the causes and describe the differentiating features, and clinical features and management of proptosis	SGT CM 10.2& 10.4 Infant & Young Child Feeding (Kangaroo mother care and ect)
Batch B	SGT CM 10.2& 10.4 Infant & Young Child Feeding (Kangaroo mother care and ect)	SGT FM 6.1 to 6.3 Examination of slides	SGT EN 2.15 3.6 EMERGENCY OF ENT & NATIONAL PROGRAMS	OPHTHAL- IS-2.6 Enumerate the causes and describe the differentiating features, and clinical features and management of proptosis
Batch C	OPHTHAL- IS-2.6 Enumerate the causes and describe the differentiating features, and clinical features and management of proptosis	SGT CM 10.2& 10.4 Infant & Young Child Feeding (Kangaroo mother care and ect)	SGT FM 6.1 to 6.3 Examination of slides	SGT EN 2.15 3.6 EMERGENCY OF ENT & NATIONAL PROGRAMS
Batch D	SGT EN 2.15 3.6 EMERGENCY OF ENT & NATIONAL PROGRAMS	OPHTHAL- IS-2.6 Enumerate the causes and describe the differentiating features, and clinical features and management of proptosis	SGT CM 10.2& 10.4 Infant & Young Child Feeding (Kangaroo mother care and ect)	SGT FM 6.1 to 6.3 Examination of slides
04 PM - 05 PM				
Batch A	SDL FM 2.4 Legal provisions of HOTA		OPHTHAL- IS- 2.6 : Management of proptosis	SGT CM 10.2& 10.4 Infant & Young Child Feeding (Kangaroo mother care and ect)
Batch B	SGT CM 10.2& 10.4 Infant & Young Child Feeding (Kangaroo mother care and ect)			OPHTHAL- IS- 2.6 : Management of proptosis
Batch C	OPHTHAL- IS- 2.6 : Management of proptosis	SGT CM 10.2& 10.4 Infant & Young Child Feeding (Kangaroo mother care and ect)	SDL FM 2.4 Legal provisions of HOTA	

	Batch D		OPHTHAL- IS- 2.6 : Management of proptosis	SGT CM 10.2& 10.4 Infant & Young Child Feeding (Kangaroo	SDL FM 2.4 Legal provisions of HOTA
				mother care and ect)	
		1			
		11-Apr-22	12-Apr-22	13-Apr-22	14-Apr-22
		Monday	Tuesday	Wednesday	Thursday
	09 AM -10 AM	Clinical Posting	Clinical Posting	Clinical Posting	Holiday
	10 AM - 11 AM	Clinical Posting	Clinical Posting	Clinical Posting	
	11 AM - 12 PM	Clinical Posting	Clinical Posting	Clinical Posting	
Week-9	12 PM - 01 PM	Lecture CM8.1 Emerging and re- emerging infections	lecture 7.1Enumerate the induction and describe the investigation including the use of ultrasound in the initial assessment and monitoring in pregnancy.	Lecture SU13.2 Indications, surgical principles & management of organ transplantation	
	01 PM - 02 PM			Lunch Break	
	02 PM - 03 PM				Holiday
	Batch A		RADIOLOGY SGD Ultrasound in male infertility	SGT OG 14.4 describe and discuss the classification, diagnosis, management of abnormal labour	
	Batch B	SGT SU14.2 Surgical approaches & skin incisions		RADIOLOGY SGD Ultrasound in male infertility	
	Batch C	SGT OG 14.4 describe and discuss the classification, diagnosis, management of abnormal labour	SGT SU14.2 Surgical approaches & skin incisions		
	Batch D	RADIOLOGY SGD Ultrasound in male infertility	SGT OG 14.4 describe and discuss the classification, diagnosis, management of abnormal labour	SGT SU14.2 Surgical approaches & skin incisions	
	03 PM - 04 PM				
	Batch A	SGT IM 7.3 Classify cause of joint pain based on the pathophysiology	SGT EN 3.3 3.4 LARYNGOSCOPY & FOREIGN BODY IN LARYNX	OPHTHAL-DL-3.1 , Anatomy and physiology of conjunctiva	
	Batch B	SGT CM10.2 growth chart	SGT IM 7.3 Classify cause of joint pain based on the pathophysiology	SGT EN 3.3 3.4 LARYNGOSCOPY & FOREIGN BODY IN LARYNX	

	Ratch C		SCT CM10.2 growth	SCT IM 7 2 Clossify	
	Batch C	OPHTHAL-DL-3.1 , Anatomy and physiology of conjunctiva	SGT CM10.2 growth chart	SGT IM 7.3 Classify cause of joint pain based on the pathophysiology	
	Batch D	SGT EN 3.3 3.4 LARYNGOSCOPY & FOREIGN BODY IN LARYNX	OPHTHAL-DL-3.1 , Anatomy and physiology of conjunctiva	SGT CM10.2 growth chart	
	04 PM - 05 PM				
	Batch A		SGT-PE-27.28-Provide Basic life support on pediatric manikin	OPHTHAL- 3.1, IS , Elicit signs and symptoms of "red eye"	
	Batch B	SGT CM10.2 growth chart		SGT-PE-27.28-Provide Basic life support on pediatric manikin	
	Batch C	OPHTHAL- 3.1, IS , Elicit signs and symptoms of "red	SGT CM10.2 growth chart		
	Batch D	SGT-PE-27.28- Provide Basic life support on pediatric manikin	OPHTHAL- 3.1, IS , Elicit signs and symptoms of "red eye" including congestion, discharge, pain	SGT CM10.2 growth chart	
		18-Apr-22	19-Apr-22	20-Apr-22	21-Apr-22
		Monday	Tuesday	Wednesday	Thursday
	09 AM -10 AM	Clinical Posting	Clinical Posting	Clinical Posting	Clinical Posting
	10 AM - 11 AM	Clinical Posting	Clinical Posting	Clinical Posting	Clinical Posting
	11 AM - 12 PM	Clinical Posting	Clinical Posting	Clinical Posting	Clinical Posting
Week-10	12 PM - 01 PM	Lecture CM8.1 Nosocomial infection	Lecture-PE-34.15- Vaccine preventable disease -1	Lecture SU13.3 Organ donation - legal & ethical issues	OR 1.5 Dislocation of major joint
	01 PM - 02 PM			Lunch Break	
	02 PM - 03 PM				

Batch A	SGT IM 6.4 6.18 Enumerate the indications and discuss prophylactic drugs used to prevent HIV related opportunistic infections	RADIOLOGY SGD Imaging in liver pathology.	SGT OG 15.1 enumerate and describe the indications and steps of common obstetrics procedures, techniques and complications: episiotomy, vacuum extraction, low forceps, caesarean section, assisted breech delivery, external cephalic version, cervical circlage	SGT SU14.2 use of instruments in Surgery
Batch B	SGT SU14.2 use of instruments in Surgery	SGT IM 6.4 6.18 Enumerate the indications and discuss prophylactic drugs used to prevent HIV related opportunistic infections	RADIOLOGY SGD Imaging in liver pathology.	SGT OG 15.1 enumerate and describe the indications and steps of common obstetrics procedures, techniques and complications: episiotomy, vacuum extraction, low forceps, caesarean section, assisted breech delivery, external cephalic version, cervical circlage
Batch C	SGT OG 15.1 enumerate and describe the indications and steps of common obstetrics procedures, techniques and complications: episiotomy, vacuum extraction, low forceps, caesarean section, assisted breech delivery, external cephalic version, cervical circlage	SGT SU14.2 use of instruments in Surgery	SGT IM 6.4 6.18 Enumerate the indications and discuss prophylactic drugs used to prevent HIV related opportunistic infections	RADIOLOGY SGD Imaging in liver pathology.

Batch D 03 PM - 04 PM	RADIOLOGY SGD Imaging in liver pathology.	SGT OG 15.1 enumerate and describe the indications and steps of common obstetrics procedures, techniques and complications: episiotomy, vacuum extraction, low forceps, caesarean section, assisted breech delivery, external cephalic version, cervical circlage	SGT SU14.2 use of instruments in Surgery	SGT IM 6.4 6.18 Enumerate the indications and discuss prophylactic drugs used to prevent HIV related opportunistic infections
Batch A	SDL Ortho # Healing	SGT EN 3.5 SURGICAL	OPHTHAL SDL-3.1	SGT CM 10.1 ,CM 10.2
Datorra		PROCEDURES	Elicit document and present an appropriate history in a patient presenting with a "red eye" including congestion, discharge, pain	& 10.4 Maternal Mortality Rate
Batch B	SGT CM 10.1 ,CM 10.2& 10.4 Maternal Mortality Rate	SDL Ortho # Healing	SGT EN 3.5 SURGICAL PROCEDURES	OPHTHAL SDL-3.1 Elicit document and present an appropriate history in a patient presenting with a "red eye" including congestion, discharge, pain
Batch C	OPHTHAL SDL-3.1 Elicit document and present an appropriate history in a patient presenting with a "red eye" including congestion, discharge, pain	SGT CM 10.1 ,CM 10.2 & 10.4 Maternal Mortality Rate	SDL Ortho # Healing	SGT EN 3.5 SURGICAL PROCEDURES
Batch D	SGT EN 3.5 SURGICAL PROCEDURES	OPHTHAL SDL-3.1 Elicit document and present an appropriate history in a patient presenting with a "red eye" including congestion, discharge, pain	SGT CM 10.1 ,CM 10.2 & 10.4 Maternal Mortality Rate	SDL Ortho # Healing
04 PM - 05 PM				
Batch A	OR 14.1 Ability to counsel patient	ANAESTHESIA-SGD- AS2.1 Enumerate the indications, describe the steps and demonstrate in a simulated environment, Basic Life Support in adults, children and neonates AS7.2 Enumerate and describe the criteria for admission and discharge of a patient to an ICU AS7.3 Observe and describe the management of an unconscious patient	OPHTHAL- IS -3.2, Demonstrate document and present the correct method of examination of a "red eye" including vision assessment, corneal lustre.	SGT CM 10.1 ,CM 10.2 & 10.4 Maternal Mortality Rate

 Databa				
Batch B	SGT CM 10.1 ,CM 10.2& 10.4 Maternal Mortality Rate	OR 14.1 Ability to counsel patient	ANAESTHESIA-SGD- AS2.1 Enumerate the indications, describe the steps and demonstrate in a simulated environment, Basic Life Support in adults, children and neonates AS7.2 Enumerate and describe the criteria for admission and discharge of a patient to an ICU AS7.3 Observe and describe the management of an unconscious patient	OPHTHAL- IS -3.2, Demonstrate document and present the correct method of examination of a "red eye" including vision assessment, corneal lustre.
Batch C	OPHTHAL- IS -3.2, Demonstrate document and present the correct method of examination of a "red eye" including vision assessment, corneal lustre.	SGT CM 10.1 ,CM 10.2 & 10.4 Maternal Mortality Rate	OR 14.1 Ability to counsel patient	ANAESTHESIA-SGD- AS2.1 Enumerate the indications, describe the steps and demonstrate in a simulated environment, Basic Life Support in adults, children and neonates AS7.2 Enumerate and describe the criteria for admission and discharge of a patient to an ICU AS7.3 Observe and describe the management of an unconscious patient
Batch D	ANAESTHESIA- SGD- AS2.1 Enumerate the indications, describe the steps and demonstrate in a simulated environment, Basic Life Support in adults, children and neonates AS7.2 Enumerate and describe the criteria for admission and discharge of a patient to an ICU AS7.3 Observe and describe the management of an unconscious patient	OPHTHAL- IS -3.2, Demonstrate document and present the correct method of examination of a "red eye" including vision assessment, corneal lustre.	SGT CM 10.1 ,CM 10.2 & 10.4 Maternal Mortality Rate	OR 14.1 Ability to counsel patient
I	95 Apr 99	26-Apr-22	27 Apr 22	29 Apr 22
	25-Apr-22 Monday	Zo-Apr-22 Tuesday	27-Apr-22 Wednesday	28-Apr-22 Thursday
09 AM -10 AM	Clinical Posting	Clinical Posting	Clinical Posting	Clinical Posting
	Chinical Fosting	Cinical Fosting		

Clinical Posting

Clinical Posting

Clinical Posting

Clinical Posting

Clinical Posting

Clinical Posting

10 AM - 11 AM

11 AM - 12 PM

Clinical Posting

Clinical Posting

Week-11	12 PM - 01 PM	Lecture CM8.1 Yellow fever, Japanese Enc, KFD	lecture OG 8.8Classify, define and discuss the etiology and management of abortions including threathened, incomplete, inevitable, missed and septic.	Lecture SU16.1 Minimally invasive General Surgery: indications, advantages & disadvantages - Laparoscopic surgery	Lecture FM 4.1 to 4.30 Law & Ethics - 1
	01 PM - 02 PM			Lunch Break	
	02 PM - 03 PM				
	Batch A	SGT IM 7.3 7.10 Describe the systemic manifestations of rheumatologic disease	RADIOLOGY Imaging in case of jaundice	SGT OG 15.1 enumerate and describe the indications and steps of common obstetrics procedures, techniques and complications: episiotomy, vacuum extraction, low forceps, caesarean section, assisted breech delivery, external cephalic version, cervical circlage	SGT SU14.3 Surgical wound closure (sutures, knots and needles) materials and methods
	Batch B	SGT SU14.3 Surgical wound closure (sutures, knots and needles) materials and methods	SGT IM 7.3 7.10 Describe the systemic manifestations of rheumatologic disease	RADIOLOGY Imaging in case of jaundice	SGT OG 15.1 enumerate and describe the indications and steps of common obstetrics procedures, techniques and complications: episiotomy, vacuum extraction, low forceps, caesarean section, assisted breech delivery, external cephalic version, cervical circlage

Batch C	SGT OG 15.1 enumerate and describe the indications and steps of common obstetrics procedures, techniques and complications: episiotomy, vacuum extraction, low forceps, caesarean section, assisted breech delivery, external cephalic version, cervical circlage	SGT SU14.3 Surgical wound closure (sutures, knots and needles) materials and methods	SGT IM 7.3 7.10 Describe the systemic manifestations of rheumatologic disease	RADIOLOGY Imaging in case of jaundice
Batch D	RADIOLOGY Imaging in case of jaundice	SGT OG 15.1 enumerate and describe the indications and steps of common obstetrics procedures, techniques and complications: episiotomy, vacuum extraction, low forceps, caesarean section, assisted breech delivery, external cephalic version, cervical circlage	SGT SU14.3 Surgical wound closure (sutures, knots and needles) materials and methods	SGT IM 7.3 7.10 Describe the systemic manifestations of rheumatologic disease
03 PM - 04 PM				
Batch A	SGT FM14.14 FM 14.15 Certificate of victim of rape	SGT EN 3.5 SURGICAL PROCEDURES	OPHTHAL- IS, 3.2, Demonstrate document and present the correct method of examination pupil abnormality, ciliary tenderness	SGT CM 10.1 ,CM 10.2 & 10.4 IMR
Batch B	SGT CM 10.1 ,CM 10.2& 10.4 IMR	SGT FM14.14 FM 14.15 Certificate of victim of rape	SGT EN 3.5 SURGICAL PROCEDURES	OPHTHAL- IS, 3.2, Demonstrate document and present the correct method of examination pupil abnormality, ciliary tenderness
Batch C	OPHTHAL- IS, 3.2, Demonstrate document and present the correct method of examination pupil abnormality, ciliary tenderness	SGT CM 10.1 ,CM 10.2 & 10.4 IMR	SGT FM14.14 FM 14.15 Certificate of victim of rape	SGT EN 3.5 SURGICAL PROCEDURES
Batch D	SGT EN 3.5 SURGICAL PROCEDURES	OPHTHAL- IS, 3.2, Demonstrate document and present the correct method of examination pupil abnormality, ciliary tenderness	SGT CM 10.1 ,CM 10.2 & 10.4 IMR	SGT FM14.14 FM 14.15 Certificate of victim of rape
04 PM - 05 PM				
Batch A	SGT FM 14.14, FM 14.15 Certificate of accused of rape	SGT-PE-33.6-Urine dip stick method for sugar and protein	OPHTHAL- IS-3.3 Describe the aetiology, pathophysiology, ocular features, differential diagnosis of various causes of conjunctivitis	SGT CM 10.1 ,CM 10.2 & 10.4 IMR

	Batch B Batch C	SGT CM 10.1 ,CM 10.2& 10.4 IMR OPHTHAL- IS-3.3 Describe the aetiology, pathophysiology, ocular features, differential diagnosis of various causes of conjunctivitis	SGT FM 14.14, FM 14.15 Certificate of accused of rape SGT CM 10.1 ,CM 10.2 & 10.4 IMR	SGT-PE-33.6-Urine dip stick method for sugar and protein SGT FM 14.14, FM 14.15 Certificate of accused of rape	OPHTHAL- IS-3.3 Describe the aetiology, pathophysiology, ocular features, differential diagnosis of various causes of conjunctivitis SGT-PE-33.6-Urine dip stick method for sugar and protein
	Batch D	SGT-PE-33.6-Urine dip stick method for sugar and protein	OPHTHAL- IS-3.3 Describe the aetiology, pathophysiology, ocular features, differential diagnosis of various causes of conjunctivitis	SGT CM 10.1 ,CM 10.2 & 10.4 IMR	SGT FM 14.14, FM 14.15 Certificate of accused of rape
			Summer Vacation	from 1st to 15th May 202	2
		16-May-22	17-May-22	18-May-22	19-May-22
		Monday	Tuesday	Wednesday	Thursday
	09 AM -10 AM	Clinical Posting	Holiday	Clinical Posting	Clinical Posting
	10 AM - 11 AM	Clinical Posting		Clinical Posting	Clinical Posting
	11 AM - 12 PM	Clinical Posting		Clinical Posting	Clinical Posting
Week-12	12 PM - 01 PM	Lecture CM8.1 Plague		ANAESTHESIA LECTURE- AS4.2 Describe the anatomy of the airway and its implications for general anaesthesia AS4.1 Describe and discuss the pharmacology of drugs used in induction and maintenance of general anaesthesia (including intravenous and inhalation induction agents, opiate and non- opiate analgesics, depolarising muscle relaxants, anticholinesterases) AS4.3 Observe and describe the principles and the practical aspects of induction and maintenance of anesthesia	Lecture FM 4.1 to 4.30 Law & Ethics - 2
	01 PM - 02 PM			Lunch Break	
	02 PM - 03 PM		Holiday		

-			
Batch A	SGT IM 8.6 Define, describe and discuss and recognise hypertensive urgency and emergency	SGT OG 16.1 enumerate and discuss causes,prevention, diagnosis,management, appropriate use of blood and blood products in post partum haemorrhage	SGT SU14.3 Principles of anastomosis: bowel, vascular, Laparoscopic
Batch B	SGT SU14.3 Principles of anastomosis: bowel, vascular, Laparoscopic	RADIOLOGY Ultrasound in ovarian pathology	SGT OG 16.1 enumerate and discuss causes,prevention, diagnosis,management appropriate use of blood and blood products in post partum haemorrhage
Batch C	SGT OG 16.1 enumerate and discuss causes, prevention, diagnosis, management, appropriate use of blood and blood products in post partum	SGT IM 8.6 Define, describe and discuss and recognise hypertensive urgency and emergency	RADIOLOGY Ultrasound in ovarian pathology
Batch D	RADIOLOGY Ultrasound in ovarian pathology	SGT SU14.3 Principles of anastomosis: bowel, vascular, Laparoscopic	SGT IM 8.6 Define, describe and discuss and recognise hypertensive urgency and emergency
03 PM - 04 PM			
Batch A	SGT FM 14.14, FM 14.15 Autopsy report in a case of victim of rape	OPHTHAL- IS -3.3- Describe the complications. and management of various causes of conjunctivitis	SGT CM 10.2& 10.4 Other child mortality indicator
Batch B	SGT CM 10.2& 10.4 Other child mortality indicator	SGT EN 3.5 SURGICAL PROCEDURES	OPHTHAL- IS -3.3- Describe the complications. and management of various causes of conjunctivitis
Batch C	OPHTHAL- IS -3.3- Describe the complications. and management of various causes of	SGT FM 14.14, FM 14.15 Autopsy report in a case of victim of rape	SGT EN 3.5 SURGICAL PROCEDURES
Batch D	SGT EN 3.5 SURGICAL PROCEDURES	SGT CM 10.2& 10.4 Other child mortality indicator	SGT FM 14.14, FM 14.15 Autopsy report in a case of victim of rape
04 PM - 05 PM			
Batch A		OPHTHAL- IS- 3.5 Describe the aetiology, pathophysiology, ocular features, differential diagnosis of vernal catarrh	SGT CM 10.2& 10.4 Other child mortality indicator

	Batch B Batch C Batch D	SGT CM 10.2& 10.4 Other child mortality indicator		SGT CM 10.2& 10.4 Other child mortality indicator	OPHTHAL- IS- 3.5 Describe the aetiology, pathophysiology, ocular features, differential diagnosis of vernal catarrh
		23-May-22	24-May-22	25-May-22	26-May-22
		Monday	Tuesday	Wednesday	Thursday
	09 AM -10 AM	Clinical Posting	Clinical Posting	Clinical Posting	Clinical Posting
	10 AM - 11 AM	Clinical Posting	Clinical Posting	Clinical Posting	Clinical Posting
	11 AM - 12 PM	Clinical Posting	Clinical Posting	Clinical Posting	Clinical Posting
Week-13	12 PM - 01 PM	Lecture CM8.1 Leptospirosis, Kala azar	Lecture-PE-34.16,34.17- Vaccine preventable disease-2	Lecture SU16.1 Robotic Surgery	OR 3.1 Acute Osteomylitis
	01 PM - 02 PM			Lunch Break	
	02 PM - 03 PM				
	Batch A	SGT IM 8.14 Develop an appropriate treatment plan for essential hypertension	SKIN DR. 2.2,3.1,3.2,3.3, 4.1,16.1, 16.2 (Practical approach to Vitiligo + Papulosquamous Disorder + LP)	SGT OG 16.2 describe and discuss uternine inversion,causes, prevention ,diagnosis and management	SU14.3 SGTDrains: chest drains, T-tube drains & others
	Batch B	SU14.3 SGTDrains: chest drains, T-tube drains & others	SGT IM 8.14Develop an appropriate treatment plan for essential hypertension	SKIN DR. 2.2,3.1,3.2,3.3, 4.1,16.1, 16.2 (Practical approach to Vitiligo + Papulosquamous Disorder + LP)	SGT OG 16.2 describe and discuss uternine inversion,causes, prevention ,diagnosis and management

Batch C	SGT OG 16.2 describe and discuss uternine inversion,causes, prevention , diagnosis and management	SU14.3 SGTDrains: chest drains, T-tube drains & others	SGT IM 8.14Develop an appropriate treatment plan for essential hypertension	2.2,3.1,3.2,3.3, 4.1,16.1, 16.2 (Practical approach to Vitiligo + Papulosquamous Disorder + LP)
Batch D	SKIN DR. 2.2,3.1,3.2,3.3, 4.1,16.1, 16.2 (Practical approach to Vitiligo + Papulosquamous Disorder + LP)	SGT OG 16.2 describe and discuss uternine inversion,causes, prevention ,diagnosis and management	SU14.3 SGTDrains: chest drains, T-tube drains & others	SGT IM 8.14Develop an appropriate treatment plan for essential hypertension
03 PM - 04 PM				
Batch A	OR 14.1 Complication of #	SGT EN 4.10 4.11 MYRINGOTOMY, MYRINGOPLASTY & MASTOIDECTOMY	OPHTHAL- IS-3.6 Describe the complications and management of pterygium	SGT CM 10.2& 10.4 School health/ RBSK
Batch B	SGT CM 10.2& 10.4 School health/ RBSK	OR 14.1 Complication of #	SGT EN 4.10 4.11 MYRINGOTOMY, MYRINGOPLASTY & MASTOIDECTOMY	OPHTHAL- IS-3.6 Describe the complications and management of pterygium
Batch C	OPHTHAL- IS-3.6 Describe the complications and management of pterygium	SGT CM 10.2& 10.4 School health/ RBSK	OR 14.1 Complication of #	SGT EN 4.10 4.11 MYRINGOTOMY, MYRINGOPLASTY & MASTOIDECTOMY
Batch D	SGT EN 4.10 4.11 MYRINGOTOMY, MYRINGOPLASTY & MASTOIDECTOMY	OPHTHAL- IS-3.6 Describe the complications and management of pterygium	SGT CM 10.2& 10.4 School health/ RBSK	OR 14.1 Complication of #
04 PM - 05 PM				
Batch A	OR 14.1 Galleazi # Montegia #		OPHTHAL-IS-3.5 Describe the complications and management of vernal catarrh	SGT CM 10.2& 10.4 School health/ RBSK
Batch B	SGT CM 10.2& 10.4 School health/ RBSK	OR 14.1 Galleazi # Montegia #		OPHTHAL-IS-3.5 Describe the complications and management of vernal catarrh
Batch C	OPHTHAL-IS-3.5 Describe the complications and management of vernal catarrh	SGT CM 10.2& 10.4 School health/ RBSK	OR 14.1 Galleazi # Montegia #	

	Batch D		OPHTHAL-IS-3.5 Describe the complications and management of vernal catarrh	SGT CM 10.2& 10.4 School health/ RBSK	OR 14.1 Galleazi # Montegia #
		30-May-22	31-May-22	1-Jun-22	2-Jun-22
		Monday	Tuesday	Wednesday	Thursday
	09 AM -10 AM	Clinical Posting	Clinical Posting	Clinical Posting	Clinical Posting
	10 AM - 11 AM	Clinical Posting	Clinical Posting	Clinical Posting	Clinical Posting
	11 AM - 12 PM	Clinical Posting	Clinical Posting	Clinical Posting	Clinical Posting
Week-14	12 PM - 01 PM	Lecture CM8.1 Leprosy	lecture OG9.1 Classify, define and discuss the etiology and management of abortions including threathened, incomplete, inevitable, missed and septic.	Lecture SU17.1 Trauma: Assessment & Response (Principles of First Aid)	Lecture FM 3.13, FM 3.18 Virginity & Rape
	01 PM - 02 PM			Lunch Break	
	02 PM - 03 PM				
	Batch A	SGT IM 8.14 Develop an appropriate treatment plan for essential hypertension	SKIN DR 5.2, 6.2, 14.2, 14.3, 14.4, 15.1, 15.2 (Practical approach to Scabies + Pediculosis + Urticaria)	SGT OG 16.3 Describe and discuss causes, clinical picture, diagnosis, investigations, monitoring of fetal wellbeing,including ultrasound and fetal doppler,principles of	SGT SU14.3 Principles of Diathermy: Electro surgery & advanced energy devices
	Batch B	SGT SU14.3 Principles of Diathermy: Electro surgery & advanced energy devices	SGT IM 8.14Develop an appropriate treatment plan for essential hypertension	SKIN DR 5.2, 6.2, 14.2, 14.3, 14.4, 15.1, 15.2 (Practical approach to Scabies + Pediculosis + Urticaria)	SGT OG 16.3 Describe and discuss causes, clinical picture, diagnosis, investigations, monitoring of fetal wellbeing,including
	Batch C	SGT OG 16.3 Describe and discuss causes, clinical picture, diagnosis, investigations, monitoring of fetal wellbeing,including ultrasound and fetal doppler,principles of	SGT SU14.3 Principles of Diathermy: Electro surgery & advanced energy devices	SGT IM 8.14Develop an appropriate treatment plan for essential hypertension	SKIN DR 5.2, 6.2, 14.2, 14.3, 14.4, 15.1, 15.2 (Practical approach to Scabies + Pediculosis + Urticaria)
	Batch D	SKIN DR 5.2, 6.2, 14.2, 14.3, 14.4, 15.1, 15.2 (Practical approach to Scabies + Pediculosis + Urticaria)	SGT OG 16.3 Describe and discuss causes, clinical picture, diagnosis, investigations, monitoring of fetal wellbeing, including ultrasound and fetal doppler, principles of management of, prevention and	SGT SU14.3 Principles of Diathermy: Electro surgery & advanced energy devices	SGT IM 8.14Develop an appropriate treatment plan for essential hypertension
	03 PM - 04 PM				
	Batch A	SGT FM 14.14, FM 14.15 Discussion on sexual offences & current orders	SGT EN 4.14 SUDDEN SNHL	OPHTHAL-IS 4.1, Enumerate, describe and discuss fungal keratitis	SGT CM 10.8 & 10.9 Adolecent Health

19.9 Adolecent Health 14.15 Discussion on current orders SNHL Enumerate, describe and discussion on bernets Batch C OPHTHAL-13, J. SCT CM 10.8 4 10.9 Adolecent Health SCT FM 14.14, FM 14.15 Discussion on bernets SOT FM 14.14, FM 14.15 Discussion on bernets SOT FM 14.14, FM 14.15 Discussion on bernets SOT FM 14.14, FM 14.15 Discussion on bernets Batch D SCT FM 3.19, FM 3.20 Signs of preparancy SCT FM 2.19, FM 3.20 Signs of pregnancy SCT CM 10.8 4 10.0 SCT FM 3.19, FM 3.20 Signs of pregnancy SCT CM 10.8 4 10.0 SCT FM 3.19, FM 3.20 Signs of pregnancy SCT CM 10.8 4 10.0 SCT FM 3.19, FM 3.20 Signs of pregnancy Batch D SCT FM 2.19, FM 3.20 SCT FM 3.19, FM 3.20 SCT CM 10.8 4 10.0 SCT FM 3.19, FM 3.20 Signs of pregnancy SCT CM 10.8 4 10.0 SCT FM 3.19, FM 3.20 Signs of pregnancy SCT CM 10.8 4 10.0 SCT FM 3.19, FM 3.20 Signs of pregnancy Batch D SCT FM 2.19, FM 3.20 SCT CM 10.8 4 10.0 SCT FM 3.19, FM 3.20 Signs of pregnancy SCT FM 3.19, FM 3.20 Signs of pregnancy SCT FM 3.19, FM 3.20 Signs of pregnancy						
Health sexual offences & current orders med discussion on rescual offences & current orders Batch C OPHTMALIS 4.1 Enumerate, describe Adolecent Health SGT EM 14.14, FM 14.15 Discussion on sexual offences & current orders SGT EM 14.14, FM 14.15 Discussion on sexual offences & current orders SGT FM 14.14, FM 14.15 Discussion on sexual offences & current orders SGT FM 14.14, FM 14.15 Discussion on sexual offences & current orders SGT FM 14.14, FM 14.15 Discussion on sexual offences & current orders SGT FM 14.14, FM 14.15 Discussion on sexual offences & current orders SGT FM 14.14, FM 14.15 Discussion on sexual offences & current orders 04 PM - 05 PM SGT FM 13.0, FM 2.0 Signs of programory SGT FM 13.0, FM 3.20 Signs of programory SGT FM 13.20 Signs of programory SGT FM 13.19, FM 3.20 Signs of progr		Batch B	SGT CM 10.8 &	SGT FM 14.14, FM	SGT EN 4.14 SUDDEN	OPHTHAL-IS 4.1,
Current orders Kentitis Batch C OPHTHALLS 41, Enumerical, describe and niccus fungi kratitis SGT CM 10.8 & 10.9 Aclocent Health and Incus fungi kratitis SGT EM 14.14, FM subcleant Health and Incus fungi kratitis SGT EM 10.8 & 10.9 sGT EM 14.14, FM subcleant Health and Incus fungi kratitis SGT EM 10.8 a.10.9 SGT EM 10.8 a.10.9					SNHL	
Enumerate. describe weratits Adolecent Health scurent orders 14:5 Discussion scurent orders SNHL Batch D SGT EN 4.14 SUDDEN SNHL OPHTHALJS 4.1 Enumerate, describe and discuss fungiti weratitis SGT CM 10.8 8.10.9 Adolecent Health			Ticalar			
Enumerate. describe weratits Adolecent Health scurent orders 14:5 Discussion scurent orders SNHL Batch D SGT EN 4.14 SUDDEN SNHL OPHTHALJS 4.1 Enumerate, describe and discuss fungiti weratitis SGT CM 10.8 8.10.9 Adolecent Health						
and discuss fungal kratits sexual offences & current orders Batch D SGT EN 4.14 SUDDEN SNHL OPHTHAL-IS 4.1 Enumariate, describe and discuss fungal kratits SGT CM 10.8 & 10.9 Addiecent Health SGT FM 14.14, FM 14.15 Discussion on sexual offences & current orders 04 PM - 05 PM SGT EM 3.19, FM 3.20 Signs of pregnancy SGT CM 10.8 & 10.9 Addiecent Health SGT CM 10.8 & 10.9 Addiecent Health Batch A SGT CM 10.8 & 10.9 Addiecent Health SGT CM 10.8 & 10.9 Addiecent Health SGT CM 10.8 & 10.9 Addiecent Health Batch B SGT CM 10.8 & 10.9 Addiecent Health SGT CM 10.8 & 10.9 Addiecent Health SGT FP 2.72 21-Different opes of 1/V fluids and choosing correct fluid in a patient of shock. SGT FP 2.72 21-Different spes of 1/V fluids and choosing correct fluid a patient of shock. SGT FP 2.72 21-Different spes of 1/V fluids and choosing correct fluid in a patient of shock. SGT FP 2.72 21-Different spes of 1/V fluids and choosing correct fluid in a patient of shock. SGT FP 3.19, FM 3.20 SGT FP 3.19, FM 3.20 SGT SGT SGT SGT SGT SGT SGT SGT SGT SGT		Batch C	OPHTHAL-IS 4.1,	SGT CM 10.8 & 10.9		SGT EN 4.14 SUDDEN
Batch D SGT EN 4.14 SUDDEN SNHL OPHTHAL IS 4.1 Enumerate, decays fungin and discuss fungin wraitis SGT EM 10.8 10.9 SGT CM 10.8 10.9 SGT FM 14.14, FM 14.15 Discussion on sexual offences 8 or example and discuss fungin wraitis SGT CM 10.8 10.9 Addresent Health SGT CM 10.8 10.9 Addresent Health SGT CM 10.8 10.9 Addresent Health 04 PM - 05 PM SGT FM 3.19, FM 350 Sgns of pregnancy SGT-PE-27.21-Different aptent of shock OPHTHAL 35, 3.0 SGT CM 10.8 4.10.9 Addresent Health SGT CM 10.8 4.10.9 Addresent Health SGT CM 10.8 4.10.9 Addresent Health SGT CM 10.8 5.10.9 Addresent Health SGT CM 10.8 5.0.9 SGT CM 10.8 5.0.9 Addresent Health SGT CM 10.8 5.0.9 SGT CM 10.8 5.0.9 Addresent Health SGT CM 10.8 5.0.9 SGT CM 10.8 5.0.9 SGT SWT 3.10, FM 3.10, FM 3.10, FM 3.10,				Adolecent Health		SNHL
Batch D SGT EN 4.14 SUDDEN SNHL OPHTHAL-IS 4 1 Enumerate, describe and discuss fungal SGT CM 10.8 & 10.9 Addecent Health SGT FM 14.14, FM 14.15 Description 04 PM - 05 PM Batch A SGT FM 3.19, FM 3.20 Signs of pregnancy SGT FM 3.19, FM 3.20 Signs of pregnancy SGT FM 3.19, FM 3.20 Signs of pregnancy SGT CM 10.8 & 10.9 Addecent Health SGT CM 10.8 & 10.9 Addecent Health Batch B SGT CM 10.8 & 10.9 Addecent Health SGT CM 10.8 & 10.9 Addecent Health SGT CM 10.8 & 10.9 Addecent Health Batch B SGT CM 10.8 & 10.9 Addecent Health SGT CM 10.8 & 10.9 Addecent Health SGT CM 10.8 & 10.9 Addecent Health Batch D SGT CM 2.2, 21-Differential digmosits of red eye goreed fluid in a patient of shock SGT CM 10.8 & 10.9 Addecent Health SGT CM 10.8 & 10.9 Addecent Health Batch D SGT PE-27.21-Differential digmosits of red eye goreed fluid in a patient of shock SGT CM 10.8 & 10.9 Addecent Health SGT CM 10.8 & 10						
SUDDEN SNHL Enumente, describe and discuss fungal kerältis Adolecent Health 14.15 Discussion on sexual offences & current orders 04 PM - 05 PM SGT FM 3.19, FM 3.20 Signs of pregnancy SGT-PE-27.21-Different indignosis of red wy apatient of shock OPHTHAL-35, 3.0 SGT-PE-27.21-Different diagnosis of red wy apatient of shock SGT-PE-27.21-Different diagnosis of red wy apatient of shock SGT FM 3.19, FM 3.3 SGT SUT 30 SGT FM 3.19, FM 3.3 SGT FM 3.19, FM 3.			Keratitis		current orders	
SUDDEN SNHL Enumente, describe and discuss fungal kerältis Adolecent Health 14.15 Discussion on sexual offences & current orders 04 PM - 05 PM SGT FM 3.19, FM 3.20 Signs of pregnancy SGT-PE-27.21-Different indignosis of red wy apatient of shock OPHTHAL-35, 3.0 SGT-PE-27.21-Different diagnosis of red wy apatient of shock SGT-PE-27.21-Different diagnosis of red wy apatient of shock SGT FM 3.19, FM 3.3 SGT SUT 30 SGT FM 3.19, FM 3.3 SGT FM 3.19, FM 3.		Batch D	SGT EN 4 14	OPHTHAI -IS 4 1	SGT CM 10 8 & 10 9	SGT FM 14 14 FM
Batch A SGT FM 3.19, FM 3.20 Signs of pregnancy SGT-PE-27.21-Different types of IV fluids and choosing correct fluid in aganosis of red eye apatient of shock OPHTHAL-35, 3.6 SGT-PE-27.21-Different diagnosis of pregnancy OPHTHAL-35, 3.6 SGT FM 3.19, FM 3.2 SGT EM 3.19, FM 3.2 SGT EM 3.19, FM 3.2 SGT EM 3.19, F						· · · · · · · · · · · · · · · · · · ·
O4 PM - 05 PM SGT FM 3.19, FM SGT-PE-27.21-Different choosing correct fluid in a patient of shock OPHTHAL-3 5, 3 B SDL - Differential diagnosis of red eye SGT CM 10.8 & 10.9 Batch B SGT CM 10.8 & 10.9 Addicecnt Health SGT FM 3.19, FM 3.20 SGT FM 3.19, FM 3.20 SGT FM 3.19, FM 3.20 SGT FPE-27.21-Different diagnosis of red eye OPHTHAL-35, 3 6 SGT CM 10.8 & 10.9 SGT FPE-27.21-Different diagnosis of red eye OPHTHAL-35, 3 6 SGT FM 3.19, FM 3.20 SGT FPE-27.21-Different diagnosis of red eye OPHTHAL-35, 3 6 SGT CM 10.8 & 10.9 SGT FPE-27.21-Different diagnosis of red eye SGT FM 3.19, FM 3.20 SGT FPE-27.21-Different diagnosis of red eye SGT FM 3.19, FM 3.20 SGT FPE-27.21-Different diagnosis of red eye SGT FPE-27.21-Different diagnosis of red eye SGT FM 3.19, FM 3.20 SGT FPE-27.21-Different diagnosis of red eye SGT FPE-27.21-Different diagnosis of red eye SGT FM 3.19, FM 3.20 SGT FPE-27.21-Different byees of IV fluids and choosing correct fluid in a patient of shock SGT FM 3.19, FM 3.20 SGT FPE-27.21-Different spees of IV fluids and choosing correct fluid in a patient of shock SGT FM 3.20 SGT FPE-27.21-Different spees of IV fluids and choosing correct fluid in a patient of shock SGT FM 3.20 SGT FPE-27.21-Different spees of IV fluids and choosing correct fluid in a patient of shock SGT FM 3.20 SGT FPE-27.21-Different spees of IV fluids and choosing correct fluid apa				U U U U U U U U U U U U U U U U U U U		
Batch A SGT FM 3.19, FM 3.20 Signs of prepancy SGT-PE-27.21-Different choosing correct fluid in a patient of shock OPHTHAL-35, 5 & 6 SDL_Differential diagnosis of red eye SGT CM 10.8 & 10.9 Advicement Health Batch B SGT CM 10.8 & 10.9 Advicent Health SGT FM 3.19, FM 3.20 SGT FPE-27.21-Different diagnosis of red eye OPHTHAL-35, 3 & SGT FM 3.19, FM 3.20 SGT FPE-27.21-Different diagnosis of red eye SGT FM 3.19, FM 3.20 SGT SU 5.1 SGT CM 10.8 & 10.9 Advicement adm management of severe trauma (prima) & assessment adm management of severe trauma (prima) & assest adm approphia methods of disposal methods of disposal methods				keratitis		current orders
Batch A SGT FM 3.19, FM 3.20 Signs of prepancy SGT-PE-27.21-Different choosing correct fluid in a patient of shock OPHTHAL-35, 5 & 6 SDL_Differential diagnosis of red eye SGT CM 10.8 & 10.9 Advicement Health Batch B SGT CM 10.8 & 10.9 Advicent Health SGT FM 3.19, FM 3.20 SGT FPE-27.21-Different diagnosis of red eye OPHTHAL-35, 3 & SGT FM 3.19, FM 3.20 SGT FPE-27.21-Different diagnosis of red eye SGT FM 3.19, FM 3.20 SGT SU 5.1 SGT CM 10.8 & 10.9 Advicement adm management of severe trauma (prima) & assessment adm management of severe trauma (prima) & assest adm approphia methods of disposal methods of disposal methods						
3.20 Signs of pregnancy types of IV fluids and explained of shock in a patient of shock in spatient of sh		04 PIVI - 05 PIVI				
Pregnancy Choosing correct fluid in a patient of \$hock diagnesis of red eye a patient of \$hock OPHTHAL-35, 3.6 SGT FM 3.19, FM 3.20 Signs of pregnancy Batch D SGT-FPE-27,21- Different types of IV fluids and choosing correct fluid in a patient of shock OPHTHAL-35, 3.6 SDL Differential diagnosis of diagnosis of a deve SGT CM 10.8 & 10.9 Adolecent Health SGT FM 3.19, FM 3.20 Signs of pregnancy Image: Second Sec		Batch A				
Batch B SGT CM 10.8 A SqL M3 19, FM 32.5 SGT-FE-27.21-Different diagnosis of red eye apatient of shock OPHTHAL-35, 3.6 Batch C OPHTHAL-35, 3.0 SGT CM 10.8 & SGT FM 10.8 & SGT FM 319, FM 32.0 SGT PE-27.21-Different graphen of shock SGT PE-27.21-Different graphen of shock </td <td></td> <td></td> <td></td> <td></td> <td></td> <td>Adolecent Health</td>						Adolecent Health
Batch B SCT CM 10.8 & 10.9 Adolecent Health SCT FM 3.19, FM 3.20 SCT FM			pregnancy		diagnosis of red eye	
Image: Signs of pregnancy Health Signs of pregnancy Huids and choosing correct fluid in a patient of shock. SG1: Differential diagnosis of red eye adjust of shock. SG1: PH 32.0 SG1: PH 33.0 SG1: P		Batch B	SGT CM 10.8 &		SGT-PE-27 21-Different	OPHTHAL-3.5.3.6
Health Or North Construction choosing correct fluid in gatemist of red eye in patient of shock. Batch C OPHTHAL-35, 3.6 SDL-Differential diagnosis of ed eye SGT FM 3.19, FM 3.20 Signs of pregnancy SGT-FE-27.21-Differential diagnosis of pregnancy SGT FM 3.19, FM 3.20 Signs of pregnancy SGT FM 3.19, FM 3.20 SGT FM 3.19, FM 3.20 SGT FM 3.19, FM 3.20 Batch D SGT-PE-27.21- Different types of IV fluids and choosing correct fluid in a patient of shock OPHTHAL-35, 36 SDL- Differential diagnosis of red eye SGT CM 10.8 & 10.9 Adolecent Health SGT FM 3.19, FM 3.20 SGT CM 10.8 & 10.9 SGT FM 3.19, FM 3.20 SGT FM 3.19, FM 3.20 SGT FM 3.19, FM 3.20 Signs of pregnancy OPHTHAL-35, 36 SDL- Differential diagnosis of red eye SGT CM 10.8 & 10.9 SGT FM 3.19, FM 3.20 Signs of pregnancy Signs of pregnancy Signs of pregnancy Signs of pregnancy Veal 09 AM -10 AM Clinical Posting Clinical Posting Clinical Posting 10 AM - 11 AM Clinical Posting Clinical Posting Clinical Posting Clinical Posting 11 AM - 12 PM Clinical Posting Clinical Posting Clinical Posting Clinical Posting 12 PM - 01 PM Lecture CM8.1 HIW/ ALDS Lecture PE-9.19.2.9.3- Matos Clinical Posting Lecture FM 3.14, FM 3.5, FM 3.16 01 PM - 02 PM SGT IM 10.4 Describe the evolution, natural his		Daton D				
Batch C OPHTHAL-36, 3.6 SUL-Differential diagnosis of red eye SGT FM 3.19, FM 3.20 Signs of pregnancy SGT FPE-27, 21-Differential diagnosis of red eye Batch D SGT-PE-27, 21-Differential Differential diagnosis of dives and choosing correct fluid in a patient of shock OPH THAL-3.5, 3.6 SDL Differential diagnosis of deye SGT FM 3.19, FM 3.20 Signs of pregnancy SGT FM 3.19, FM 3.20 Signs of pregnancy 0 Batch D SGT-PE-27, 21-Different types of IV fluids and choosing correct fluid in a patient of shock OPH THAL-3.5, 3.6 SDL Differential diagnosis of deye SGT FM 3.19, FM 3.20 SGT FM 3.19,			Health		choosing correct fluid in	diagnosis of red eye
SDL - Differential diagnosis of red eye. Adolecent Health Signs of pregnancy types of IV fluids and choosing correct fluid a patient of shock. Batch D SGT-PE-27.21- Differentlyes of IV fluids and choosing correct fluid in a patient of shock OPHTHAL-3.5, 3.6 SDL Adolecent Health SGT CM 10.8 & 10.9 Adolecent Health SGT FM 3.19, FM 3. Signs of pregnancy Image: SGT CM 10.8 & 10.9 Adolecent Health SGT CM 10.8 & 10.9 Adolecent Health SGT FM 3.19, FM 3. Signs of pregnancy SGT FM 3.19, FM 3. Signs of pregnancy Image: SGT CM 10.8 & 10.9 Adolecent Health SGT CM 10.8 & 10.9 Adolecent Health SGT FM 3.19, FM 3. Signs of pregnancy Image: SGT CM 10.8 & 10.9 Adolecent Health SGT CM 10.8 & 10.9 Adolecent Health SGT CM 10.8 & 10.9 Adolecent Health SGT FM 3.19, FM 3. Signs of pregnancy Image: SGT CM 10.8 & 10.9 Adolecent Health SGT CM 10.8 & 10.9 Adolecent Health SGT CM 10.8 & 10.9 Adolecent Health SGT FM 3.19, FM 3. Signs of pregnancy Image: SGT CM 10.4 M Clinical Posting Clinical Posting Clinical Posting Clinical Posting Image: SGT CM 10.4 M Clinical Posting Clinical Posting Clinical Posting Clinical Posting Image: SGT CM 10.8 M Lecture FM 3.14, FM 3.15, FM3.16 Examination of rape victim & accused SGT						
Batch D SGT-PE-27.21- Different types of IV fluids and choosing correct fluid in a patient of shock OPHTHAL-3.5, 3.6 SDL Differential diagnosis of red eye SGT CM 10.8 & 10.9 Adolecent Health SGT FM 3.19, FM 3. Signs of pregnancy Image: Solution of the state o		Batch C				
Batch D SGT-PE-27.21- Different types of IV fluids and choosing correct fluid in a patient of shock OPHTNL4.35.36 SDL Differential diagnosis of red eye SGT CM 10.8 & 10.9 Adolecent Health SGT PM 3.19, FM 3: Signs of pregnancy Image: SGT PM 3.10, FM 3.10, F				Addiecent Health	Signs of pregnancy	
Batch D SGT FPE-27.21. Different types of IV huids and choosing correct fluid in a patient of shock OPHTHAL-3.5, 8.6 SUL- ed eye SGT CM 10.8.8.10.9 Adolecent Health SGT FM 3.19, FM 3. Signs of pregnancy Image: Super-S						
Different types of IV fuids and choosing correct fluid in a patient of shock Differential diagnosis of red eye Adolecent Health Signs of pregnancy Image: Signs of pregnancy Signs of pregnancy Signs of pregnancy Signs of pregnancy Image: Signs of pregnancy Signs of pregnancy Signs of pregnancy Signs of pregnancy Image: Signs of pregnancy Signs of pregnancy Signs of pregnancy Image: Signs of pregnancy Signs of pregnancy Signs of pregnancy Image: Signs of pregnancy Signs of pregnancy Signs of pregnancy Image: Signs of pregnancy Signs of pregnancy Signs of pregnancy Image: Signs of pregnancy Signs of pregnancy Signs of pregnancy Image: Signs of pregnancy Signs of pregnancy Signs of pregnancy Image: Signs of pregnancy Signs of pregnancy Signs of pregnancy Image: Signs of pregnancy Signs of pregnancy Signs of pregnancy Image: Signs of pregnancy Wednesday Thursday Image: Signs of pregnancy Signs of pregnancy Signs of pregnancy Image: Signs of pregnancy Signs of pregnancy Signs of pregnancy Image: Signs of pregnancy Signs of pregnancy Signs of pregnancy Image: Signs of pregnancy Signs of pregnancy Signs of pregnancy		Batch D	SGT-PE-27.21-	OPHTHAL-3.5, 3.6 SDI -	SGT CM 10.8 & 10.9	SGT FM 3.19, FM 3.20
fuids and choosing patient of shock red eye intermediation of approximation approximation of approximation approximation of approximation of approximation of approximation of approximation of approximation approximate approximation approximation approximation approximation approx						
patient of shock patient of shock 6-Jun-22 7-Jun-22 8-Jun-22 9-Jun-22 Monday Tuesday Wednesday Thursday 09 AM -10 AM Clinical Posting Clinical Posting Clinical Posting Clinical Posting 10 AM - 11 AM Clinical Posting Clinical Posting Clinical Posting Clinical Posting Clinical Posting 11 AM - 12 PM Clinical Posting Lecture FM 3.14, FM Micronutrient Discurrent Posting Discurrent Posting Clinical Posting Stamination of rape Stami			fluids and choosing			
6-Jun-22 7-Jun-22 8-Jun-22 9-Jun-22 Monday Tuesday Wednesday Thursday 09 AM -10 AM Clinical Posting Clinical Posting Clinical Posting 10 AM - 11 AM Clinical Posting Clinical Posting Clinical Posting Clinical Posting 11 AM - 12 PM Clinical Posting Clinical Posting <td< td=""><td></td><td></td><td></td><td></td><td></td><td></td></td<>						
Monday Tuesday Wednesday Thursday 09 AM -10 AM Clinical Posting Cl			patient of shock			
09 AM -10 AM Clinical Posting Lecture FM 3.14, FM 3.15, FM3.16 Examination of rape Clinical Posting Lecture FM 3.14, FM 3.15, FM3.16 Examination of rape Clinical Posting Lecture FM 3.14, FM 3.15, FM3.16 Examination of rape Clinical P			6-Jun-22	7-Jun-22	8-Jun-22	9-Jun-22
Image: Non-Structure Clinical Posting		-				
Image: Non-state index in the state in			Monday	Tuesday	Wednesday	Thursday
Week-15 12 PM - 01 PM Lecture CM8.1 HIV/ AIDS Lecture-PE-9.1,9.2,9.3- Micronutrient Deficiencies – 1 Lecture SU17.3 Principles in management of mass casualties: Early assessment and management of severe trauma (primary & secondary survey) Lecture FM 3.14, FM 3.15, FM3.16 01 PM - 02 PM 01 PM - 02 PM Lunch Break SGT OG 16.3 Describe and discuss causes, clinical picture, diagnosis, investigations, monitoring of fetal wellbeing,including SGT SU15.1 SGT IM 10.4 Describe Batch B SGT SU15.1 SGT IM 10.4 Describe SKIN DR 9.2, 9.3, 9.5, 9.6 (Practical approach to Leprosy) SGT OG 16.3 Describe and discuss causes, clinical picture, diagnosis, investigations, monitoring of fetal wellbeing,including SGT OG 16.3 Describe and discuss causes, clinical picture, diagnosis, investigations, monitoring of fetal wellbeing,including SGT OG 16.3 Describe state A B		09 AM -10 AM		-		
AIDSMicronutrient Deficiencies – 1Principles in management of mass casualties: Early assessment and management of severe trauma (primary & secondary survey)3.15, FM3.16 Examination of rape victim & accused01 PM - 02 PM01 PM - 02 PMLunch Break02 PM - 03 PMSGT IM 10.4 Describe the evolution, natural history and treatment of ARFSKIN DR 9.2, 9.3, 9.5, 9.6 (Practical approach to Leprosy)SGT OG 16.3 Describe and discuss causes, clinical picture, diagnosis, monitoring of fetal wellbeing,includingSGT SU15.1 classification of hosp waste and appropriat methods of disposal methods of disposalBatch BSGT SU15.1SGT IM 10.4 Describe SGT IM 10.4 DescribeSKIN DR 9.2, 9.3, 9.5, SGT OG 16.3 Describe and discuss causes, clinical picture, diagnosis, monitoring of fetal wellbeing,includingSGT SU15.1			Clinical Posting	Clinical Posting	Clinical Posting	Clinical Posting
Deficiencies – 1management of mass casualties: Early assessment and management of severe trauma (primary & secondary survey)Examination of rape victim & accused01 PM - 02 PM01 PM - 02 PMLunch Break02 PM - 03 PMSGT IM 10.4 Describe the evolution, natural history and treatment of ARFSKIN DR 9.2, 9.3, 9.5, 9.6 (Practical approach to Leprosy)SGT OG 16.3 Describe and discuss causes, clinical picture, diagnosis, monitoring of fetal wellbeing,includingSGT SU15.1 classification of hosp waste and appropriat methods of disposal methods of disposal soft OG 16.3 Describe		10 AM - 11 AM	Clinical Posting Clinical Posting	Clinical Posting Clinical Posting	Clinical Posting Clinical Posting	Clinical Posting Clinical Posting
Image: Casualties: Early assessment and management of severe trauma (primary & secondary survey) victim & accused Image: O1 PM - 02 PM Image: Casualties: Early assessment and management of severe trauma (primary & secondary survey) Image: O2 PM - 03 PM Image: Casualties: Early assessment and management of severe trauma (primary & secondary survey) Image: O2 PM - 03 PM Image: Casualties: Early assessment and management of severe trauma (primary & secondary survey) Image: O2 PM - 03 PM Image: Casualties: Early assessment and management of severe trauma (primary & secondary survey) Image: O2 PM - 03 PM SGT IM 10.4 Image: O2 PM - 03 PM SGT IM 10.4 Image: O2 PM - 03 PM SGT IM 10.4 Image: O2 PM - 03 PM SGT IM 10.4 Image: O2 PM - 03 PM SGT IM 10.4 Image: O2 PM - 03 PM SGT IM 10.4 Image: O2 PM - 03 PM SGT IM 10.4 Image: O2 PM - 03 PM SGT IM 10.4 Image: O2 PM - 03 PM SGT IM 10.4 Image: O2 PM - 03 PM SGT IM 10.4 Image: O2 PM - 03 PM SGT IM 10.4 Image: O2 PM - 03 PM SGT IM 10.4 Image: O2 PM - 03 PM SGT IM 10.4 Image: O2 PM - 03 PM SGT IM 10.4 Image: O2 PM - 03 PM	Week-15	10 AM - 11 AM 11 AM - 12 PM	Clinical Posting Clinical Posting Clinical Posting	Clinical Posting Clinical Posting Clinical Posting	Clinical Posting Clinical Posting Clinical Posting Lecture SU17.3	Clinical Posting Clinical Posting Clinical Posting Lecture FM 3.14, FM
assessment and management of severe trauma (primary & secondary survey) 01 PM - 02 PM 02 PM - 03 PM Batch A SGT IM 10.4 Describe the evolution, natural history and treatment of ARF Batch B SGT SU15.1 SGT IM 10.4 Describe SGT OG 16.3 Describe and discuss causes, clinical picture, diagnosis, investigations, monitoring of fetal wellbeing,including SGT SU15.1 SGT OG 16.3 Describe and discuss causes, clinical picture, diagnosis, investigations, monitoring of fetal wellbeing,including SGT OG 16.3 Describe SGT SU15.1	Week-15	10 AM - 11 AM 11 AM - 12 PM	Clinical Posting Clinical Posting Clinical Posting Lecture CM8.1 HIV/	Clinical Posting Clinical Posting Clinical Posting Lecture-PE-9.1,9.2,9.3-	Clinical Posting Clinical Posting Clinical Posting Lecture SU17.3	Clinical Posting Clinical Posting Clinical Posting Lecture FM 3.14, FM 3.15, FM3.16
Image ment of severe trauma (primary & secondary survey) 01 PM - 02 PM 02 PM - 03 PM Batch A SGT IM 10.4 Describe the evolution, natural history and treatment of ARF Batch B SGT SU15.1 SGT IM 10.4 Describe the evolution, natural history and treatment of ARF	Week-15	10 AM - 11 AM 11 AM - 12 PM	Clinical Posting Clinical Posting Clinical Posting Lecture CM8.1 HIV/	Clinical Posting Clinical Posting Clinical Posting Lecture-PE-9.1,9.2,9.3- Micronutrient	Clinical Posting Clinical Posting Clinical Posting Lecture SU17.3 Principles in management of mass	Clinical Posting Clinical Posting Clinical Posting Lecture FM 3.14, FM 3.15, FM3.16 Examination of rape
01 PM - 02 PM trauma (primary & secondary survey) 02 PM - 03 PM Lunch Break 02 PM - 03 PM SGT IM 10.4 Batch A SGT IM 10.4 Describe the evolution, natural history and treatment of ARF SKIN DR 9.2, 9.3, 9.5, 9.6 (Practical approach to Leprosy) SGT OG 16.3 Describe and discuss causes, clinical picture, diagnosis, investigations, monitoring of fetal wellbeing,including SGT OG 16.3 Describe and discuss causes, clinical picture, diagnosis, investigations, monitoring of fetal wellbeing,including Batch B SGT SU15.1 SGT IM 10.4 Describe SKIN DR 9.2, 9.3, 9.5, SGT OG 16.3 Describe and discuss causes, clinical picture, diagnosis, investigations, monitoring of fetal wellbeing, including	Week-15	10 AM - 11 AM 11 AM - 12 PM	Clinical Posting Clinical Posting Clinical Posting Lecture CM8.1 HIV/	Clinical Posting Clinical Posting Clinical Posting Lecture-PE-9.1,9.2,9.3- Micronutrient	Clinical Posting Clinical Posting Clinical Posting Lecture SU17.3 Principles in management of mass casualties: Early	Clinical Posting Clinical Posting Clinical Posting Lecture FM 3.14, FM 3.15, FM3.16 Examination of rape
O1 PM - 02 PM Secondary survey) 02 PM - 03 PM Lunch Break 02 PM - 03 PM SGT IM 10.4 Batch A SGT IM 10.4 Describe the evolution, natural history and treatment of ARF SKIN DR 9.2, 9.3, 9.5, 9.6 (Practical approach to Leprosy) SGT OG 16.3 Describe and discuss causes, clinical picture, diagnosis, investigations, monitoring of fetal wellbeing,including SGT OG 16.3 Describe and discuss causes, clinical picture, diagnosis, investigations, monitoring of fetal wellbeing,including Batch B SGT SU15.1 SGT IM 10.4 Describe SKIN DR 9.2, 9.3, 9.5, SGT OG 16.3 Describe and discuss causes, clinical picture, diagnosis, investigations, monitoring of fetal wellbeing,including	Week-15	10 AM - 11 AM 11 AM - 12 PM	Clinical Posting Clinical Posting Clinical Posting Lecture CM8.1 HIV/	Clinical Posting Clinical Posting Clinical Posting Lecture-PE-9.1,9.2,9.3- Micronutrient	Clinical Posting Clinical Posting Clinical Posting Lecture SU17.3 Principles in management of mass casualties: Early assessment and	Clinical Posting Clinical Posting Clinical Posting Lecture FM 3.14, FM 3.15, FM3.16 Examination of rape
02 PM - 03 PM SGT IM 10.4 SKIN DR 9.2, 9.3, 9.5, SGT OG 16.3 Describe and discuss causes, clinical picture, diagnosis, investigations, monitoring of fetal wellbeing,including SGT SU15.1 Batch B SGT SU15.1 SGT IM 10.4 Describe the evolution, natural history and treatment of ARF SKIN DR 9.2, 9.3, 9.5, SGT OG 16.3 Describe and discuss causes, clinical picture, diagnosis, investigations, monitoring of fetal wellbeing,including SGT OG 16.3 Describe SKIN DR 9.2, 9.3, 9.5, SGT OG 16.3 Describe and discuss causes, clinical picture, diagnosis, investigations, monitoring of fetal wellbeing,including	Week-15	10 AM - 11 AM 11 AM - 12 PM	Clinical Posting Clinical Posting Clinical Posting Lecture CM8.1 HIV/	Clinical Posting Clinical Posting Clinical Posting Lecture-PE-9.1,9.2,9.3- Micronutrient	Clinical Posting Clinical Posting Clinical Posting Lecture SU17.3 Principles in management of mass casualties: Early assessment and management of severe	Clinical Posting Clinical Posting Clinical Posting Lecture FM 3.14, FM 3.15, FM3.16 Examination of rape
Batch ASGT IM 10.4 Describe the evolution, natural history and treatment of ARFSKIN DR 9.2, 9.3, 9.5, 9.6 (Practical approach to Leprosy)SGT OG 16.3 Describe and discuss causes, clinical picture, diagnosis, investigations, monitoring of fetal wellbeing,includingSGT SU15.1 classification of hosp waste and appropriat methods of disposalBatch BSGT SU15.1SGT IM 10.4 DescribeSKIN DR 9.2, 9.3, 9.5, SGT OG 16.3 Describe and discuss causes, clinical picture, diagnosis, investigations, monitoring of fetal wellbeing,includingSGT OG 16.3 Describe classification of hosp waste and appropriat methods of disposal of disposal	Week-15	10 AM - 11 AM 11 AM - 12 PM 12 PM - 01 PM	Clinical Posting Clinical Posting Clinical Posting Lecture CM8.1 HIV/	Clinical Posting Clinical Posting Clinical Posting Lecture-PE-9.1,9.2,9.3- Micronutrient	Clinical Posting Clinical Posting Clinical Posting Lecture SU17.3 Principles in management of mass casualties: Early assessment and management of severe trauma (primary & secondary survey)	Clinical Posting Clinical Posting Clinical Posting Lecture FM 3.14, FM 3.15, FM3.16 Examination of rape
Describe the evolution, natural history and treatment of ARF9.6 (Practical approach to Leprosy)and discuss causes, clinical picture, diagnosis, investigations, monitoring of fetal wellbeing,includingclassification of hosp waste and appropriat methods of disposal soft M 10.4 DescribeBatch BSGT SU15.1SGT IM 10.4 DescribeSKIN DR 9.2, 9.3, 9.5, SGT OG 16.3 Descri	Week-15	10 AM - 11 AM 11 AM - 12 PM 12 PM - 01 PM 01 PM - 02 PM	Clinical Posting Clinical Posting Clinical Posting Lecture CM8.1 HIV/	Clinical Posting Clinical Posting Clinical Posting Lecture-PE-9.1,9.2,9.3- Micronutrient	Clinical Posting Clinical Posting Clinical Posting Lecture SU17.3 Principles in management of mass casualties: Early assessment and management of severe trauma (primary & secondary survey)	Clinical Posting Clinical Posting Clinical Posting Lecture FM 3.14, FM 3.15, FM3.16 Examination of rape
evolution, natural history and treatment of ARFto Leprosy)clinical picture, diagnosis, investigations, monitoring of fetal wellbeing,includingwaste and appropriat methods of disposalBatch BSGT SU15.1SGT IM 10.4 DescribeSKIN DR 9.2, 9.3, 9.5, SGT OG 16.3 Descri	Week-15	10 AM - 11 AM 11 AM - 12 PM 12 PM - 01 PM 01 PM - 02 PM	Clinical Posting Clinical Posting Clinical Posting Lecture CM8.1 HIV/	Clinical Posting Clinical Posting Clinical Posting Lecture-PE-9.1,9.2,9.3- Micronutrient	Clinical Posting Clinical Posting Clinical Posting Lecture SU17.3 Principles in management of mass casualties: Early assessment and management of severe trauma (primary & secondary survey)	Clinical Posting Clinical Posting Clinical Posting Lecture FM 3.14, FM 3.15, FM3.16 Examination of rape
history and treatment of ARF diagnosis, investigations, monitoring of fetal wellbeing,including methods of disposal Batch B SGT SU15.1 SGT IM 10.4 Describe SKIN DR 9.2, 9.3, 9.5, SGT OG 16.3 Descrit	Week-15	10 AM - 11 AM 11 AM - 12 PM 12 PM - 01 PM 01 PM - 02 PM 02 PM - 03 PM	Clinical Posting Clinical Posting Clinical Posting Lecture CM8.1 HIV/ AIDS	Clinical Posting Clinical Posting Clinical Posting Lecture-PE-9.1,9.2,9.3- Micronutrient Deficiencies – 1	Clinical Posting Clinical Posting Clinical Posting Lecture SU17.3 Principles in management of mass casualties: Early assessment and management of severe trauma (primary & secondary survey) Lunch Break	Clinical Posting Clinical Posting Clinical Posting Lecture FM 3.14, FM 3.15, FM3.16 Examination of rape victim & accused
treatment of ARF investigations, monitoring of fetal wellbeing,including Batch B SGT SU15.1 SGT IM 10.4 Describe SKIN DR 9.2, 9.3, 9.5, SGT OG 16.3 Descrit	Week-15	10 AM - 11 AM 11 AM - 12 PM 12 PM - 01 PM 01 PM - 02 PM 02 PM - 03 PM	Clinical Posting Clinical Posting Clinical Posting Lecture CM8.1 HIV/ AIDS	Clinical Posting Clinical Posting Clinical Posting Lecture-PE-9.1,9.2,9.3- Micronutrient Deficiencies – 1 SKIN DR 9.2, 9.3, 9.5, 9.6 (Practical approach	Clinical Posting Clinical Posting Clinical Posting Lecture SU17.3 Principles in management of mass casualties: Early assessment and management of severe trauma (primary & secondary survey) Lunch Break	Clinical Posting Clinical Posting Clinical Posting Lecture FM 3.14, FM 3.15, FM3.16 Examination of rape victim & accused
Batch B SGT SU15.1 SGT IM 10.4 Describe SKIN DR 9.2, 9.3, 9.5, SGT OG 16.3 Descri	Week-15	10 AM - 11 AM 11 AM - 12 PM 12 PM - 01 PM 01 PM - 02 PM 02 PM - 03 PM	Clinical Posting Clinical Posting Clinical Posting Lecture CM8.1 HIV/ AIDS SGT IM 10.4 Describe the evolution, natural	Clinical Posting Clinical Posting Clinical Posting Lecture-PE-9.1,9.2,9.3- Micronutrient Deficiencies – 1 SKIN DR 9.2, 9.3, 9.5, 9.6 (Practical approach	Clinical Posting Clinical Posting Clinical Posting Lecture SU17.3 Principles in management of mass casualties: Early assessment and management of severe trauma (primary & secondary survey) Lunch Break	Clinical Posting Clinical Posting Clinical Posting Lecture FM 3.14, FM 3.15, FM3.16 Examination of rape victim & accused
wellbeing, including Batch B SGT SU15.1 SGT IM 10.4 Describe SKIN DR 9.2, 9.3, 9.5, SGT OG 16.3 Descri	Week-15	10 AM - 11 AM 11 AM - 12 PM 12 PM - 01 PM 01 PM - 02 PM 02 PM - 03 PM	Clinical Posting Clinical Posting Clinical Posting Lecture CM8.1 HIV/ AIDS SGT IM 10.4 Describe the evolution, natural history and	Clinical Posting Clinical Posting Clinical Posting Lecture-PE-9.1,9.2,9.3- Micronutrient Deficiencies – 1 SKIN DR 9.2, 9.3, 9.5, 9.6 (Practical approach	Clinical Posting Clinical Posting Clinical Posting Lecture SU17.3 Principles in management of mass casualties: Early assessment and management of severe trauma (primary & secondarv survev) Lunch Break	Clinical Posting Clinical Posting Clinical Posting Lecture FM 3.14, FM 3.15, FM3.16 Examination of rape victim & accused
	Week-15	10 AM - 11 AM 11 AM - 12 PM 12 PM - 01 PM 01 PM - 02 PM 02 PM - 03 PM	Clinical Posting Clinical Posting Clinical Posting Lecture CM8.1 HIV/ AIDS SGT IM 10.4 Describe the evolution, natural history and	Clinical Posting Clinical Posting Clinical Posting Lecture-PE-9.1,9.2,9.3- Micronutrient Deficiencies – 1 SKIN DR 9.2, 9.3, 9.5, 9.6 (Practical approach	Clinical Posting Clinical Posting Clinical Posting Clinical Posting Lecture SU17.3 Principles in management of mass casualties: Early assessment and management of severe trauma (primary & secondarv survev) Lunch Break	Clinical Posting Clinical Posting Clinical Posting Lecture FM 3.14, FM 3.15, FM3.16 Examination of rape victim & accused
	Week-15	10 AM - 11 AM 11 AM - 12 PM 12 PM - 01 PM 01 PM - 02 PM 02 PM - 03 PM	Clinical Posting Clinical Posting Clinical Posting Lecture CM8.1 HIV/ AIDS SGT IM 10.4 Describe the evolution, natural history and	Clinical Posting Clinical Posting Clinical Posting Lecture-PE-9.1,9.2,9.3- Micronutrient Deficiencies – 1 SKIN DR 9.2, 9.3, 9.5, 9.6 (Practical approach	Clinical Posting Clinical Posting Clinical Posting Lecture SU17.3 Principles in management of mass casualties: Early assessment and management of severe trauma (primary & secondary survey) Lunch Break	Clinical Posting Clinical Posting Clinical Posting Lecture FM 3.14, FM 3.15, FM3.16 Examination of rape victim & accused
	Week-15	10 AM - 11 AM 11 AM - 12 PM 12 PM - 01 PM 01 PM - 02 PM 02 PM - 03 PM Batch A	Clinical Posting Clinical Posting Clinical Posting Lecture CM8.1 HIV/ AIDS SGT IM 10.4 Describe the evolution, natural history and treatment of ARF	Clinical Posting Clinical Posting Clinical Posting Lecture-PE-9.1,9.2,9.3- Micronutrient Deficiencies – 1 SKIN DR 9.2, 9.3, 9.5, 9.6 (Practical approach to Leprosy) SGT IM 10.4 Describe	Clinical Posting Clinical Posting Clinical Posting Clinical Posting Lecture SU17.3 Principles in management of mass casualties: Early assessment and management of severe trauma (primary & secondary survey) Lunch Break SGT OG 16.3 Describe and discuss causes, clinical picture, diagnosis, investigations, monitoring of fetal wellbeing,including SKIN DR 9.2, 9.3, 9.5,	Clinical Posting Clinical Posting Clinical Posting Lecture FM 3.14, FM 3.15, FM3.16 Examination of rape victim & accused SGT SU15.1 classification of hospital waste and appropriate methods of disposal
	Week-15	10 AM - 11 AM 11 AM - 12 PM 12 PM - 01 PM 01 PM - 02 PM 02 PM - 03 PM Batch A	Clinical Posting Clinical Posting Clinical Posting Lecture CM8.1 HIV/ AIDS SGT IM 10.4 Describe the evolution, natural history and treatment of ARF SGT SU15.1 classification of	Clinical Posting Clinical Posting Clinical Posting Lecture-PE-9.1,9.2,9.3- Micronutrient Deficiencies – 1 SKIN DR 9.2, 9.3, 9.5, 9.6 (Practical approach to Leprosy) SGT IM 10.4 Describe the evolution, natural	Clinical Posting Clinical Posting Clinical Posting Clinical Posting Lecture SU17.3 Principles in management of mass casualties: Early assessment and management of severe trauma (primary & secondary survey) Lunch Break SGT OG 16.3 Describe and discuss causes, clinical picture, diagnosis, investigations, monitoring of fetal wellbeing,including SKIN DR 9.2, 9.3, 9.5, 9.6 (Practical approach	Clinical Posting Clinical Posting Clinical Posting Lecture FM 3.14, FM 3.15, FM3.16 Examination of rape victim & accused SGT SU15.1 classification of hospital waste and appropriate methods of disposal
appropriate methods ARF diagnosis, investigations,	Week-15	10 AM - 11 AM 11 AM - 12 PM 12 PM - 01 PM 01 PM - 02 PM 02 PM - 03 PM Batch A	Clinical Posting Clinical Posting Clinical Posting Lecture CM8.1 HIV/ AIDS SGT IM 10.4 Describe the evolution, natural history and treatment of ARF SGT SU15.1 classification of hospital waste and	Clinical Posting Clinical Posting Clinical Posting Lecture-PE-9.1,9.2,9.3- Micronutrient Deficiencies – 1 SKIN DR 9.2, 9.3, 9.5, 9.6 (Practical approach to Leprosy) SGT IM 10.4 Describe the evolution, natural history and treatment of	Clinical Posting Clinical Posting Clinical Posting Clinical Posting Lecture SU17.3 Principles in management of mass casualties: Early assessment and management of severe trauma (primary & secondary survey) Lunch Break SGT OG 16.3 Describe and discuss causes, clinical picture, diagnosis, investigations, monitoring of fetal wellbeing,including SKIN DR 9.2, 9.3, 9.5,	Clinical Posting Clinical Posting Clinical Posting Lecture FM 3.14, FM 3.15, FM3.16 Examination of rape victim & accused SGT SU15.1 classification of hospital waste and appropriate methods of disposal SGT OG 16.3 Describe and discuss causes, clinical picture,
monitoring of fetal	Week-15	10 AM - 11 AM 11 AM - 12 PM 12 PM - 01 PM 01 PM - 02 PM 02 PM - 03 PM Batch A	Clinical Posting Clinical Posting Clinical Posting Lecture CM8.1 HIV/ AIDS SGT IM 10.4 Describe the evolution, natural history and treatment of ARF SGT SU15.1 classification of hospital waste and appropriate methods	Clinical Posting Clinical Posting Clinical Posting Lecture-PE-9.1,9.2,9.3- Micronutrient Deficiencies – 1 SKIN DR 9.2, 9.3, 9.5, 9.6 (Practical approach to Leprosy) SGT IM 10.4 Describe the evolution, natural	Clinical Posting Clinical Posting Clinical Posting Clinical Posting Lecture SU17.3 Principles in management of mass casualties: Early assessment and management of severe trauma (primary & secondary survey) Lunch Break SGT OG 16.3 Describe and discuss causes, clinical picture, diagnosis, investigations, monitoring of fetal wellbeing,including SKIN DR 9.2, 9.3, 9.5, 9.6 (Practical approach	Clinical Posting Clinical Posting Clinical Posting Lecture FM 3.14, FM 3.15, FM3.16 Examination of rape victim & accused SGT SU15.1 classification of hospital waste and appropriate methods of disposal SGT OG 16.3 Describe and discuss causes, clinical picture, diagnosis,

Potch C			SCT IN 10 / Describe	
Batch C	SGT OG 16.3 Describe and discuss causes, clinical picture, diagnosis, investigations, monitoring of fetal wellbeing,including	SGT SU15.1 classification of hospital waste and appropriate methods of disposal	SGT IM 10.4 Describe the evolution, natural history and treatment of ARF	SKIN DR 9.2, 9.3, 9.5, 9.6 (Practical approach to Leprosy)
Batch D	SKIN DR 9.2, 9.3, 9.5, 9.6 (Practical approach to Leprosy)	SGT OG 16.3 Describe and discuss causes, clinical picture, diagnosis, investigations, monitoring of fetal wellbeing, including ultrasound and fetal doppler, principles of management of, prevention, and	SGT SU15.1 classification of hospital waste and appropriate methods of disposal	SGT IM 10.4 Describe the evolution, natural history and treatment of ARF
03 PM - 04 PM				
Batch A	SGT FM 3.19, FM 3.20 Signs of recent delivery	SGT EN 4.19 NOISE INDUCED HEARING LOSS	OPHTHAL- IS-3.7, Describe the aetiology, pathophysiology, ocular features, differential diagnosis, complications and management of symblepharon	SGT CM 10.2& 10.4 Reproductive Maternal, Newborn, Child & adolescent Health (RMNCH+A)
Batch B	SGT CM 10.2& 10.4 Reproductive Maternal, Newborn, Child & adolescent Health (RMNCH+A)	SGT FM 3.19, FM 3.20 Signs of recent delivery	SGT EN 4.19 NOISE INDUCED HEARING LOSS	OPHTHAL- IS-3.7, Describe the aetiology, pathophysiology, ocular features, differential diagnosis, complications and management of symblepharon
Batch C	OPHTHAL- IS-3.7, Describe the aetiology, pathophysiology, ocular features, differential diagnosis, complications and management of symblepharon	SGT CM 10.2& 10.4 Reproductive Maternal, Newborn, Child & adolescent Health (RMNCH+A)	SGT FM 3.19, FM 3.20 Signs of recent delivery	SGT EN 4.19 NOISE INDUCED HEARING LOSS
Batch D	SGT EN 4.19 NOISE INDUCED HEARING LOSS	OPHTHAL- IS-3.7, Describe the aetiology, pathophysiology, ocular features, differential diagnosis, complications and management of symblepharon	SGT CM 10.2& 10.4 Reproductive Maternal, Newborn, Child & adolescent Health (RMNCH+A)	SGT FM 3.19, FM 3.20 Signs of recent delivery
04 PM - 05 PM				
Batch A	SGT FM 7.1 Various tests conducted at FSL		OPHTHAL- IS-3.7, Describe the differential diagnosis, complications and management of symblepharon	SGT CM 10.2& 10.4 Reproductive Maternal, Newborn, Child & adolescent Health (RMNCH+A)
Batch B	SGT CM 10.2& 10.4 Reproductive Maternal, Newborn, Child & adolescent Health (RMNCH+A)	SGT FM 7.1 Various tests conducted at FSL		OPHTHAL- IS-3.7, Describe the differential diagnosis, complications and management of symblepharon

	Detail O				
	Batch C	OPHTHAL- IS-3.7 , Describe the differential diagnosis, complications and management of symblepharon	SGT CM 10.2& 10.4 Reproductive Maternal, Newborn, Child & adolescent Health (RMNCH+A)	SGT FM 7.1 Various tests conducted at FSL	
	Batch D		OPHTHAL- IS-3.7 , Describe the differential diagnosis, complications and management of symblepharon	SGT CM 10.2& 10.4 Reproductive Maternal, Newborn, Child & adolescent Health (RMNCH+A)	SGT FM 7.1 Various tests conducted at FSL
		13-Jun-2022	14-Jun-2022	15-Jun-2022	16-Jun-2022
		Monday	Tuesday	Wednesday	Thursday
	09 AM -10 AM	Clinical Posting	Clinical Posting	Summer Vacation	Clinical Posting
	10 AM - 11 AM	Clinical Posting	Clinical Posting	Summer Vacation	Clinical Posting
	11 AM - 12 PM	Clinical Posting	Clinical Posting	Summer Vacation	Clinical Posting
Week-16	12 PM - 01 PM	Lecture CM8.1 NACP (national Program)	lecture OG 9.3Discuss the etiology, clinical features, defferentional diagnosis of acute abdomen in early pregnancy with a focus on ectopic pregnancy) and enumerate the principles of medical and surgical management	ANAESTHESIA LECTURE- AS4.5 Observe and describe the principles and the steps/ techniques in monitoring patients during anaesthesia AS6.1 Describe the principles of monitoring and resuscitation in the recovery room	OR 3.1 Chronic Osteomylitis
	01 PM - 02 PM			Lunch Break	
	02 PM - 03 PM				
	Batch A	SGT IM 10.7 Describe and discuss the pathophysiology and clinical findings of uraemia	SKIN DR 10.1, 10.7, 11.2 (Practical approach to STD & HIV)	SGT OG 17.1 describe and discuss physiology of lactation	SGT SU18.1 cutaneous and subcutaneous infections: pathogenesis, clinical features & management
	Batch B	SGT SU18.1 cutaneous and subcutaneous infections: pathogenesis, clinical features & management	SGT IM 10.7 Describe and discuss the pathophysiology and clinical findings of uraemia	SKIN DR 10.1, 10.7, 11.2 (Practical approach to STD & HIV)	SGT OG 17.1 describe and discuss physiology of lactation
	Batch C	SGT OG 17.1 describe and discuss physiology of lactation	SGT SU18.1 cutaneous and subcutaneous infections: pathogenesis, clinical features & management	SGT IM 10.7 Describe and discuss the pathophysiology and clinical findings of uraemia	SKIN DR 10.1, 10.7, 11.2 (Practical approach to STD & HIV)

	Batch D	SKIN DR 10.1, 10.7, 11.2 (Practical approach to STD & HIV)	SGT OG 17.1 describe and discuss physiology of lactation	SGT SU18.1 cutaneous and subcutaneous infections: pathogenesis, clinical features & management	SGT IM 10.7 Describe and discuss the pathophysiology and clinical findings of uraemia
	03 PM - 04 PM				
	Batch A	SDL FM 7.1 Lie detection at FSL	SGT EN 4.19 NOISE INDUCED HEARING LOSS	OPHTHAL SDL-4.2, Enumerate and discuss the differential diagnosis of infective keratitis	SGT CM 12.1 , 12.2, 12.3 Geriatrics Health
	Batch B	SGT CM 12.1 , 12.2, 12.3 Geriatrics Health	SDL FM 7.1 Lie detection at FSL	SGT EN 4.19 NOISE INDUCED HEARING LOSS	OPHTHAL SDL-4.2, Enumerate and discuss the differential diagnosis of infective keratitis
	Batch C	OPHTHAL SDL-4.2, Enumerate and discuss the differential diagnosis	SGT CM 12.1 , 12.2, 12.3 Geriatrics Health	SDL FM 7.1 Lie detection at FSL	SGT EN 4.19 NOISE INDUCED HEARING LOSS
	Batch D	SGT EN 4.19 NOISE INDUCED HEARING LOSS	OPHTHAL SDL-4.2, Enumerate and discuss the differential diagnosis of infective keratitis	SGT CM 12.1 , 12.2, 12.3 Geriatrics Health	SDL FM 7.1 Lie detection at FSL
	04 PM - 05 PM				
	Batch A	SGT FM 6.1 to 6.3 Discussion seminal stains	SGT-PE-27.19- Assessment of vitals, check for signs of shock	OPHTHAL IS 4.3 Enumerate, describe and discuss miscellaneous keratitis	SGT CM 12.1 , 12.2, 12.3 Geriatrics Health
	Batch B	SGT CM 12.1 , 12.2, 12.3 Geriatrics Health	SGT FM 6.1 to 6.3 Discussion seminal stains	SGT-PE-27.19- Assessment of vitals, check for signs of shock	OPHTHAL IS 4.3 Enumerate, describe and discuss miscellaneous keratitis
	Batch C	OPHTHAL IS 4.3 Enumerate, describe and discuss miscellaneous keratitis	SGT CM 12.1 , 12.2, 12.3 Geriatrics Health	SGT FM 6.1 to 6.3 Discussion seminal stains	SGT-PE-27.19- Assessment of vitals, check for signs of shock
	Batch D	SGT-PE-27.19- Assessment of vitals, check for signs of shock	OPHTHAL IS 4.3 Enumerate, describe and discuss miscellaneous keratitis	SGT CM 12.1 , 12.2, 12.3 Geriatrics Health	SGT FM 6.1 to 6.3 Discussion seminal stains
		f	irst Internal Examination	from 20th June to 2nd J	uly 2022
		4-Jul-2022	5-Jul-2022	6-Jul-2022	7-Jul-2022
		Monday	Tuesday	Wednesday	Thursday
	09 AM -10 AM	Clinical Posting	Clinical Posting	Clinical Posting	Clinical Posting
	10 AM - 11 AM	Clinical Posting	Clinical Posting	Clinical Posting	Clinical Posting
	11 AM - 12 PM	Clinical Posting	Clinical Posting	Clinical Posting	Clinical Posting
Week-17	12 PM - 01 PM	Lecture CM8.3 AIDS (national Program)	Lecture-PE- 12.1,12.2,12.3,12.4,12.5 ,12.11-12.21- Micronutrient Deficiencies – 2	Lecture SU17.3 Damage Control Surgery	Lecture FM 3.17 Sexual offences & perversions
	01 PM - 02 PM			Lunch Break	
	02 PM - 03 PM				

Batch A	SGT IM 10.16 Enumerate the	SKIN DR 12.2, 12.5, 12.6, 12.7, 13.1, 13.2,	SGT OG 17.3 describe and discuss clinical	SGT SU18.2 Skin tumors: Classification,
	indications for and interpret the results of : renal function tests, calcium, phosphorus, PTH, urine electrolytes, osmolality, Anion gap	13.3 (Practical approach to Vesiculobullous Disorders & Eczema)	features, diagnosis and management of mastitis and breast abscess	Differential Diagnosis & management
Batch B	SGT SU18.2 Skin tumors: Classification, Differential Diagnosis & management	SGT IM 10.16 Enumerate the indications for and interpret the results of : renal function tests, calcium, phosphorus, PTH, urine electrolytes, osmolality, Anion gap	SKIN DR 12.2, 12.5, 12.6, 12.7, 13.1, 13.2, 13.3 (Practical approach to Vesiculobullous Disorders & Eczema)	SGT OG 17.3 describe and discuss clinical features, diagnosis and management of mastitis and breast abscess
Batch C	SGT OG 17.3 describe and discuss clinical features, diagnosis and management of mastitis and breast abscess	SGT SU18.2 Skin tumors: Classification, Differential Diagnosis & management	SGT IM 10.16 Enumerate the indications for and interpret the results of : renal function tests, calcium, phosphorus, PTH, urine electrolytes, osmolality, Anion gap	SKIN DR 12.2, 12.5, 12.6, 12.7, 13.1, 13.2, 13.3 (Practical approach to Vesiculobullous Disorders & Eczema)
Batch D	SKIN DR 12.2, 12.5, 12.6, 12.7, 13.1, 13.2, 13.3 (Practical approach to Vesiculobullous Disorders & Eczema)	SGT OG 17.3 describe and discuss clinical features, diagnosis and management of mastitis and breast abscess	SGT SU18.2 Skin tumors: Classification, Differential Diagnosis & management	SGT IM 10.16 Enumerate the indications for and interpret the results of : renal function tests, calcium, phosphorus, PTH, urine electrolytes, osmolality, Anion gap
03 PM - 04 PM				
Batch A	SGT FM 6.1 to 6.3 Discussion on blood stains	SGT EN 4.19 VERTIGO	OPHTAHL IS- 4.4, Enumerate the causes of dry eye	SGT CM3.4 Describe the concept of solid waste disposal
Batch B	SGT CM3.4 Describe the concept of solid waste disposal	SGT FM 6.1 to 6.3 Discussion on blood stains	SGT EN 4.19 VERTIGO	OPHTAHL IS- 4.4, Enumerate the causes of dry eye
Batch C	OPHTAHL IS- 4.4, Enumerate the causes of dry eye	SGT CM3.4 Describe the concept of solid waste disposal	SGT FM 6.1 to 6.3 Discussion on blood stains	SGT EN 4.19 VERTIGO
Batch D	SGT EN 4.19 VERTIGO	OPHTAHL IS- 4.4, Enumerate the causes of dry eye	SGT CM3.4 Describe the concept of solid waste disposal	SGT FM 6.1 to 6.3 Discussion on blood stains
04 PM - 05 PM				
Batch A	SGT FM 7.1 DNA fingerprinting		OPHTHAL IS -4.4, Enumerate the clinical presentations of dry eye	SGT CM3.4 Describe the concept of solid waste disposal
Batch B	SGT CM3.4 Describe the concept of solid waste disposal	SGT FM 7.1 DNA fingerprinting		OPHTHAL IS -4.4, Enumerate the clinical presentations of dry eye
Batch C	OPHTHAL IS -4.4, Enumerate the clinical presentations of dry	SGT CM3.4 Describe the concept of solid waste disposal	SGT FM 7.1 DNA fingerprinting	
	eye			

		11-Jul-2022	12-Jul-2022	13-Jul-2022	14-Jul-2022
		Monday	Tuesday	Wednesday	Thursday
	09 AM -10 AM	Clinical Posting	Clinical Posting	Clinical Posting	Clinical Posting
	10 AM - 11 AM	Clinical Posting	Clinical Posting	Clinical Posting	Clinical Posting
	11 AM - 12 PM	Clinical Posting	Clinical Posting	Clinical Posting	Clinical Posting
Week-18	12 PM - 01 PM	Lecture CM 8.2	lecture OG9.4 Discuss	Lecture SU17.3	Lecture FM 3.19 to 3.21
Weekero		Introduction to NCD and CVD, CHD	the clinical features, laboratory investigations, ultrasonographys, differential diagnosis, principles of management and follow up of geststional trophoblastic neoplasms.	Disaster management & Triage	Abortion
	01 PM - 02 PM			Lunch Break	
	02 PM - 03 PM				
	Batch A	SGT IM 10.28 Describe and discuss the indications for renal replacement therapy	SGT CT Systemic examination of Respiratory system	SGT OG 18.1 describe and discuss the assessment of maturity of the newborn, diagnosis of birth asphyxia, principles of resuscitation, common problems	SGT SU21.1 salivary glands: surgical anatomy, pathology & clinical presentation of disorders of salivary glands
	Batch B	SGT SU21.1 salivary glands: surgical anatomy, pathology & clinical presentation of disorders of salivary glands	SGT IM 10.28Describe and discuss the indications for renal replacement therapy	SGT CT Systemic examination of Respiratory system	SGT OG 18.1 describe and discuss the assessment of maturity of the newborn, diagnosis of birth asphyxia, principles of resuscitation, common
	Batch C	SGT OG 18.1 describe and discuss the assessment of maturity of the newborn, diagnosis of birth asphyxia, principles of	SGT SU21.1 salivary glands: surgical anatomy, pathology & clinical presentation of disorders of salivary glands	SGT IM 10.28Describe and discuss the indications for renal replacement therapy	SGT CT Systemic examination of Respiratory system
	Batch D	SGT CT Systemic examination of Respiratory system	SGT OG 18.1 describe and discuss the assessment of maturity of the newborn, diagnosis of birth asphyxia, principles of resuscitation, common problems	SGT SU21.1 salivary glands: surgical anatomy, pathology & clinical presentation of disorders of salivary glands	SGT IM 10.28Describe and discuss the indications for renal replacement therapy
	03 PM - 04 PM				
	Batch A	SGT FM 14.10 Artefacts	SGT EN 4.19 VERTIGO	OPHTHAL SDL- 4.4 Discuss the management of dry eye	SGT CM 5.8 Food Toxicants
	Batch B	SGT CM 5.8 Food Toxicants	SGT FM 14.10 Artefacts	SGT EN 4.19 VERTIGO	OPHTHAL SDL- 4.4 Discuss the management of dry eye
	Batch C	OPHTHAL SDL- 4.4 Discuss the management of dry eye	SGT CM 5.8 Food Toxicants	SGT FM 14.10 Artefacts	SGT EN 4.19 VERTIGO
	Batch D	SGT EN 4.19 VERTIGO	OPHTHAL SDL- 4.4 Discuss the management of dry eye	SGT CM 5.8 Food Toxicants	SGT FM 14.10 Artefacts
	04 PM - 05 PM				

	Batch A	SGT FM 2.15 Discussion on various complaints lodged by female and its medico-legal consequences	SGT-PE-24.15-Perform NG tube insertion in manikin	OPHTHAL IS-4.5, Enumerate the causes of corneal blindness	SGT CM 5.8 Food Toxicants
	Batch B	SGT CM 5.8 Food Toxicants	SGT FM 2.15 Discussion on various complaints lodged by female and its medico- legal consequences	SGT-PE-24.15-Perform NG tube insertion in manikin	OPHTHAL IS-4.5, Enumerate the causes of corneal blindness
	Batch C	OPHTHAL IS-4.5, Enumerate the causes of corneal blindness	SGT CM 5.8 Food Toxicants	SGT FM 2.15 Discussion on various complaints lodged by female and its medico- legal consequences	SGT-PE-24.15-Perform NG tube insertion in manikin
	Batch D	SGT-PE-24.15- Perform NG tube insertion in manikin	OPHTHAL IS-4.5, Enumerate the causes of corneal blindness	SGT CM 5.8 Food Toxicants	SGT FM 2.15 Discussion on various complaints lodged by female and its medico- legal consequences
		18-Jul-2022	19-Jul-2022	20-Jul-2022	21-Jul-2022
		Monday	Tuesday	Wednesday	Thursday
	09 AM -10 AM	Clinical Posting	Clinical Posting	Clinical Posting	Clinical Posting
	10 AM - 11 AM	Clinical Posting	Clinical Posting	Clinical Posting	Clinical Posting
	11 AM - 12 PM	Clinical Posting	Clinical Posting	Clinical Posting	Clinical Posting
Week-19	12 PM - 01 PM	Lecture CM 8.2 Hypertension and Stroke	Lecture-PE- 12.6,12.7,12.8,12.9,12.1 0,13.1,13.5-Approach to the child with Rickets	Lecture SU17.3 Ballistic Injuries, Blast Injuries	OR 4.1 TB
	01 PM - 02 PM			Lunch Break	
	01 PM - 02 PM 02 PM - 03 PM			Lunch Break	
		SGT IM 11.6 Describe and discuss the pathogenesis and precipitating factors, recognition and management of	SGT CT Describe respiratory sytem examination of pleural effusion. Perform percussion method for pleural effusion	Lunch Break	SGT SU21.2 disorders of salivary glands: investigations & treatment
	02 PM - 03 PM	Describe and discuss the pathogenesis and precipitating factors,	respiratory sytem examination of pleural effusion. Perform percussion method for pleural effusion SGT IM 11.6 Describe and discuss the pathogenesis and precipitating factors, recognition and management of diabetic emergencies	SGT OB 18.3 describe and discuss the diagnosis of birth	of salivary glands: investigations & treatment SGT OB 18.3 describe and discuss the diagnosis of birth asphyxia
	02 PM - 03 PM Batch A	Describe and discuss the pathogenesis and precipitating factors, recognition and management of SGT SU21.2 disorders of salivary glands: investigations &	respiratory sytem examination of pleural effusion. Perform percussion method for pleural effusion SGT IM 11.6 Describe and discuss the pathogenesis and precipitating factors, recognition and management of diabetic	SGT OB 18.3 describe and discuss the diagnosis of birth asphyxia SGT CT Describe respiratory sytem examination of pleural effusion. Perform percussion method for	of salivary glands: investigations & treatment SGT OB 18.3 describe and discuss the diagnosis of birth
	02 PM - 03 PM Batch A Batch B	Describe and discuss the pathogenesis and precipitating factors, recognition and management of SGT SU21.2 disorders of salivary glands: investigations & treatment SGT OB 18.3 describe and discuss the diagnosis of birth	respiratory sytem examination of pleural effusion. Perform percussion method for pleural effusion SGT IM 11.6 Describe and discuss the pathogenesis and precipitating factors, recognition and management of diabetic emergencies SGT SU21.2 disorders of salivary glands: investigations &	SGT OB 18.3 describe and discuss the diagnosis of birth asphyxia SGT CT Describe respiratory sytem examination of pleural effusion. Perform percussion method for pleural effusion SGT IM 11.6 Describe and discuss the pathogenesis and precipitating factors, recognition and management of diabetic	of salivary glands: investigations & treatment SGT OB 18.3 describe and discuss the diagnosis of birth asphyxia SGT CT Describe respiratory sytem examination of pleural effusion. Perform percussion method for
	02 PM - 03 PM Batch A Batch B Batch B	Describe and discuss the pathogenesis and precipitating factors, recognition and management of SGT SU21.2 disorders of salivary glands: investigations & treatment SGT OB 18.3 describe and discuss the diagnosis of birth asphyxia SGT CT Describe respiratory sytem examination of pleural effusion. Perform percussion method for pleural	respiratory sytem examination of pleural effusion. Perform percussion method for pleural effusion SGT IM 11.6 Describe and discuss the pathogenesis and precipitating factors, recognition and management of diabetic emergencies SGT SU21.2 disorders of salivary glands: investigations & treatment SGT OB 18.3 describe and discuss the diagnosis of birth	SGT OB 18.3 describe and discuss the diagnosis of birth asphyxia SGT CT Describe respiratory sytem examination of pleural effusion. Perform percussion method for pleural effusion SGT IM 11.6 Describe and discuss the pathogenesis and precipitating factors, recognition and management of diabetic emergencies SGT SU21.2 disorders of salivary glands: investigations &	of salivary glands: investigations & treatment SGT OB 18.3 describe and discuss the diagnosis of birth asphyxia SGT CT Describe respiratory sytem examination of pleural effusion. Perform percussion method for pleural effusion SGT IM 11.6 Describe and discuss the pathogenesis and precipitating factors, recognition and management of diabetic

Batch A	OR 14.1 Oistal end radial	SGT EN 4.20 MENIERE'S DISEASE	OPHTHAL IS-4.6, Enumerate the indications and the types of keratoplasty	SGT CM 16.1 & 16.2 Define and describe the concept of Health planning Describe planning cycle
Batch B	SGT CM 16.1 & 16.2 Define and describe the concept of Health planning Describe planning cycle	OR 14.1 Oistal end radial	SGT EN 4.20 MENIERE'S DISEASE	OPHTHAL IS-4.6, Enumerate the indications and the types of keratoplasty
Batch C	OPHTHAL IS-4.6, Enumerate the indications and the types of keratoplasty	SGT CM 16.1 & 16.2 Define and describe the concept of Health planning Describe planning cycle	OR 14.1 Oistal end radial	SGT EN 4.20 MENIERE'S DISEASE
Batch D	SGT EN 4.20 MENIERE'S DISEASE	OPHTHAL IS-4.6, Enumerate the indications and the types of keratoplasty	SGT CM 16.1 & 16.2 Define and describe the concept of Health planning Describe planning cycle	OR 14.1 Oistal end radial
04 PM - 05 PM				
Batch A	SDL Ortho Plaster Techniques		OPHTHAL IS- 4.9 , Describe and discuss the importance and protocols involved in eye donation and eye banking	SGT CM 16.1 & 16.2 Define and describe the concept of Health planning Describe planning cycle
Batch B	SGT CM 16.1 & 16.2 Define and describe the concept of Health planning Describe planning cycle	SDL Ortho Plaster Techniques		OPHTHAL IS- 4.9 , Describe and discuss the importance and protocols involved in eye donation and eye banking
Batch C	OPHTHAL IS- 4.9 , Describe and discuss the importance and protocols involved in eye donation and eye banking	SGT CM 16.1 & 16.2 Define and describe the concept of Health planning Describe planning cycle	SDL Ortho Plaster Techniques	
Batch D		OPHTHAL IS- 4.9, Describe and discuss the importance and protocols involved in eye donation and eye banking	SGT CM 16.1 & 16.2 Define and describe the concept of Health planning Describe planning cycle	SDL Ortho Plaster Techniques
	·			
	25-Jul-2022	26-Jul-2022	27-Jul-2022	28-Jul-2022
	Monday	Tuesday	Wednesday	Thursday

				20 001 2022
	Monday	Tuesday	Wednesday	Thursday
09 AM -10 AM	Clinical Posting	Clinical Posting	Clinical Posting	Clinical Posting
10 AM - 11 AM	Clinical Posting	Clinical Posting	Clinical Posting	Clinical Posting
11 AM - 12 PM	Clinical Posting	Clinical Posting	Clinical Posting	Clinical Posting

Week-20	12 PM - 01 PM	Lecture CM 8.2 Rheumatic Heart Disease	lecture OG9.5Describe the etiopathology, impact on maternal and foetal health and principles of management of hyperemesis gravidarum.	ANAESTHESIA LECTURE- AS5.1 Enumerate the indications for and describe the principles of spinal, epidural and combined spinal and epidural anaesthesia AS5.2 Describe the correlative anatomy of subarachnoid and epidural spaces AS5.4 Observe and describe the pharmacology and correct use of commonly used drugs and adjuvant agents in regional anesthesia	Lecture FM 2.27, FM 2.28 Infant Deaths
	01 PM - 02 PM			Lunch Break	
	02 PM - 03 PM				
	Batch A	SGT IM 11.1 Outline a therapeutic approach to therapy of T2Diabetes based on presentation, severity and complications in a	SGT CT Describe various staining methods for Mycobacterium tuberculosis. Describe staining methods for ZN stain	SGT OG 18.4 describe the principles of resuscitation of the newborn and enumerate the common problems encountered	SDL SU22.1 Thyroid: applied anatomy & physiology
	Batch B	SDL SU22.1 Thyroid: applied anatomy & physiology	SGT IM 11.1 Outline a therapeutic approach to therapy of T2Diabetes based on presentation, severity and complications in a cost effective mapper	SGT CT Describe various staining methods for Mycobacterium tuberculosis. Describe staining methods for ZN stain	SGT OG 18.4 describe the principles of resuscitation of the newborn and enumerate the common problems encountered
	Batch C	SGT OG 18.4 describe the principles of resuscitation of the newborn and enumerate the common problems	SDL SU22.1 Thyroid: applied anatomy & physiology	SGT IM 11.1 Outline a therapeutic approach to therapy of T2Diabetes based on presentation, severity and complications in a cost effective manner	SGT CT Describe various staining methods for Mycobacterium tuberculosis. Describe staining methods for ZN stain
	Batch D	SGT CT Describe various staining methods for Mycobacterium tuberculosis. Describe staining methods for ZN stain	SGT OG 18.4 describe the principles of resuscitation of the newborn and enumerate the common problems encountered	SDL SU22.1 Thyroid: applied anatomy & physiology	SGT IM 11.1 Outline a therapeutic approach to therapy of T2Diabetes based on presentation, severity and complications in a cost effective manner
	03 PM - 04 PM				
	Batch A	SGT FM 8.1 to 8.10 Classification of Poisons	SGT EN 4.21 TINNITUS	OPHTHAL IS -4.7 Enumerate the indications and describe the methods of tarsorraphy	
	Batch B	SGT CM 6.1 Formulate a research question for a study 1	SGT FM 8.1 to 8.10 Classification of Poisons	SGT EN 4.21 TINNITUS	OPHTHAL IS -4.7 Enumerate the indications and describe the methods of tarsorraphy
	Batch C	OPHTHAL IS -4.7 Enumerate the indications and describe the methods of tarsorraphy	SGT CM 6.1 Formulate a research question for a study 1	SGT FM 8.1 to 8.10 Classification of Poisons	SGT EN 4.21 TINNITUS

	Batch D 04 PM - 05 PM	SGT EN 4.21 TINNITUS	OPHTHAL IS -4.7 Enumerate the indications and describe the methods of tarsorraphy	SGT CM 6.1 Formulate a research question for a study 1	SGT FM 8.1 to 8.10 Classification of Poisons
	Batch A	SGT FM 8.1 to 8.10 Household poisons, Preservation of viscera in a case of suspected poisoning		OPHTHAL IS-5.2, Define, enumerate and describe the aetiology, associated systemic conditions, clinical features, complications, indications for referral and management of scleritis	SGT CM 6.1 Formulate a research question for a study 1
	Batch B	SGT CM 6.1 Formulate a research question for a study 1	SGT FM 8.1 to 8.10 Household poisons, Preservation of viscera in a case of suspected poisoning		OPHTHAL IS-5.2, Define, enumerate and describe the aetiology, associated systemic conditions, clinical features, complications, indications for referral and management of scleritis
	Batch C	OPHTHAL IS-5.2, Define, enumerate and describe the aetiology, associated systemic conditions, clinical features, complications, indications for referral and management of scleritis	SGT CM 6.1 Formulate a research question for a study 1	SGT FM 8.1 to 8.10 Household poisons, Preservation of viscera in a case of suspected poisoning	
	Batch D		OPHTHAL IS-5.2, Define, enumerate and describe the aetiology, associated systemic conditions, clinical features, complications, indications for referral and management of scleritis	SGT CM 6.1 Formulate a research question for a study 1	SGT FM 8.1 to 8.10 Household poisons, Preservation of viscera in a case of suspected poisoning
					1
		1-Aug-2022	2-Aug-2022	3-Aug-2022	4-Aug-2022
	-	Monday	Tuesday	Wednesday	Thursday
	09 AM -10 AM	Clinical Posting	Clinical Posting	Clinical Posting	Clinical Posting
	10 AM - 11 AM	Clinical Posting	Clinical Posting	Clinical Posting	Clinical Posting
	11 AM - 12 PM	Clinical Posting	Clinical Posting	Clinical Posting	Clinical Posting
Week-21	12 PM - 01 PM	Lecture CM 8.2 Cancer with Progam	Lecture-PE-17.1,17.2- National Health Programs	Lecture SU17.4 head injuries: Pathophysiology, mechanism	Lecture FM 5.1 to 5.6 Forensic Psychiatry
	01 PM - 02 PM			Lunch Break	
	02 PM - 03 PM				

Batch A	Lecture IM 11.5 Describe and discuss the pathogenesis and temporal evolution of microvascular and macrovascular	SGT CT Describe pulmonary function test and it's interpretation	SGT OG 19.1 describe and discuss the physiology of puerperium, its complications, diagnsis and management, counselling for	SGT SU22.2 thyroidal swellings: etiopathogenesis
	complications of diabetes		courselling for contraception, puerperial sterilisation	
Batch B	SGT SU22.2 thyroidal swellings: etiopathogenesis	Lecture IM 11.5 Describe and discuss the pathogenesis and temporal evolution of microvascular and macrovascular complications of diabetes	SGT CT Describe pulmonary function test and it's interpretation	SGT OG 19.1 describe and discuss the physiology of puerperium, its complications, diagnsis and management, counselling for contraception, puerperial sterilisation
Batch C		SGT SU22.2 thyroidal swellings: etiopathogenesis	Lecture IM 11.5 Describe and discuss the pathogenesis and temporal evolution of microvascular and macrovascular	SGT CT Describe pulmonary function test and it's interpretation
Batch D	SGT CT Describe pulmonary function test and it's interpretation		SGT SU22.2 thyroidal swellings: etiopathogenesis	Lecture IM 11.5 Describe and discuss the pathogenesis and temporal evolution of microvascular and macrovascular complications of
03 PM - 04 PM				
Batch A	SGT FM 8.1 to 8.10 Demonstration of various toxicological specimens	SGT EN 4.22 4.26 NASAL OBSTUCTION & ADENOIDS	OPHTHAL SDL-6.2, Identify and distinguish acute iridocyclitis from chronic iridocyclitis	
Batch B	SGT CM 6.1 Formulate a research question for a study 2	SGT FM 8.1 to 8.10 Demonstration of various toxicological specimens	SGT EN 4.22 4.26 NASAL OBSTUCTION & ADENOIDS	OPHTHAL SDL-6.2, Identify and distinguish acute iridocyclitis from chronic iridocyclitis
Batch C	OPHTHAL SDL-6.2, Identify and distinguish acute iridocyclitis from chronic iridocyclitis	SGT CM 6.1 Formulate a research question for a study 2	SGT FM 8.1 to 8.10 Demonstration of various toxicological specimens	SGT EN 4.22 4.26 NASAL OBSTUCTION & ADENOIDS
Batch D	SGT EN 4.22 4.26 NASAL OBSTUCTION & ADENOIDS	OPHTHAL SDL-6.2, Identify and distinguish acute iridocyclitis from chronic iridocyclitis	SGT CM 6.1 Formulate a research question for a study 2	SGT FM 8.1 to 8.10 Demonstration of various toxicological specimens
04 PM - 05 PM				
Batch A	SGT FM 8.1 to 8.10 Various laws on poisons		OPHTHAL IS - 6.4, Describe and distinguish hyphema and hypopyon	SGT CM 6.1 Formulate a research question for a study 2
Batch B	SGT CM 6.1 Formulate a research question for a study 2	SGT FM 8.1 to 8.10 Various laws on poisons		OPHTHAL IS - 6.4, Describe and distinguish hyphema and hypopyon
Batch C	OPHTHAL IS - 6.4, Describe and distinguish hyphema and hypopyon	SGT CM 6.1 Formulate a research question for a study 2	SGT FM 8.1 to 8.10 Various laws on poisons	
Batch D		OPHTHAL IS - 6.4, Describe and distinguish hyphema and hypopyon	SGT CM 6.1 Formulate a research question for a study 2	SGT FM 8.1 to 8.10 Various laws on poisons

		8-Aug-2022	9-Aug-2022	10-Aug-2022	11-Aug-2022
		Monday	Tuesday	Wednesday	Thursday
	09 AM -10 AM	Clinical Posting	Holiday	Clinical Posting	Holiday
	10 AM - 11 AM	Clinical Posting		Clinical Posting	-
	11 AM - 12 PM	Clinical Posting		Clinical Posting	-
Week-22	12 PM - 01 PM	Lecture CM 8.2 Diabetes		Lecture SU17.5 head injuries: Clinical features for neurological assessment & GCS	
	01 PM - 02 PM			Lunch Break	
	02 PM - 03 PM		Holiday		Holiday
	Batch A	SGT IM 11.22 Enumerate the causes of hypoglycaemia and describe the counter hormone response and the initial approach and treatment		SGT OG 19.1 describe and discuss the physiology of puerperium, its complications, diagnsis and management, counselling for contraception, puerperial sterilisation	
	Batch B	SGT SU22.3 thyroid swellings: differential diagnosis, clinical features &			
	Batch C	SGT OG 19.1 describe and discuss the physiology of puerperium, its complications, diagnsis and management, counselling for contraception, puerperial sterilisation		SGT IM 11.22 Enumerate the causes of hypoglycaemia and describe the counter hormone response and the initial approach and treatment	
	Batch D			SGT SU22.3 thyroid swellings: differential diagnosis, clinical features & management	
	03 PM - 04 PM				
	Batch A			OPHTHAL IS-6.1 , Describe clinical signs of intraocular inflammation and enumerate the features of granulomatous inflammation.	
	Batch B	SGT CM 16.3 Health management techniques		SGT EN 4.29 3.2 ACUTE, CHRONIC RHINITIS & NASAL ENDOSCOPY	
	Batch C	OPHTHAL IS-6.1, Describe clinical signs of intraocular inflammation and enumerate the features of granulomatous inflammation.			

	Batch D	SGT EN 4.29 3.2 ACUTE, CHRONIC RHINITIS & NASAL		SGT CM 16.3 Health management techniques	
	04 PM - 05 PM	ENDOSCOPY			
	Batch A			"OPHTHAL IS-6.1 , Describe clinical signs of intraocular inflammation and enumerate the features of Non- granulomatous inflammation.	
	Batch B	SGT CM 16.3 Health management techniques			
	Batch C	"OPHTHAL IS-6.1, Describe clinical signs of intraocular inflammation and enumerate the features of Non- granulomatous inflammation.			
	Batch D			SGT CM 16.3 Health management techniques	
		15-Aug-2022	16-Aug-2022	17-Aug-2022	18-Aug-2022
		Monday	Tuesday	Wednesday	Thursday
	09 AM -10 AM	Holiday	Holiday	Clinical Posting	Clinical Posting
	10 AM - 11 AM			Clinical Posting	Clinical Posting
	11 AM - 12 PM			Clinical Posting	Clinical Posting
Week-23	12 PM - 01 PM			Lecture SU17.6 head injuries: Investigations & principles of management	OR 5.1 Inflammatory Joint disease
	01 PM - 02 PM			Lunch Break	
	02 PM - 03 PM	Holiday	Holiday		
	Batch A			SGT OG 20.1 enumerate the indications and describe and discuss the legal aspects, indications, methods of 1ST and 2nd trimester MTP, complicatons and management of complications of MTP	SDL SU25.1 applied anatomy & investigations for breast disease
	Batch B				SGT OG 20.1 enumerate the indications and describe and discuss the legal aspects, indications, methods of 1ST and 2nd trimester MTP, complicatons and management of complications of MTP
	Batch C				

Batch D			SDL SU25.1 applied	
			anatomy & investigations for breast	
			disease	
03 PM - 04 PM				
Batch A			OPHTHAL IS 6.6-, Identify and demonstrate the clinical features and distinguish and diagnose common clinical conditions affecting the anterior chamber	evaluation of health promotion and education program
Batch B			EN 4.31 TRAUMA OF FACE AND NECK	OPHTHAL IS 6.6-, Identify and demonstrate the clinical features and distinguish and diagnose common clinical conditions affecting the anterior chamber
Batch C			OR 14.1 # Clavical	EN 4.31 TRAUMA OF FACE AND NECK
Batch D			SGT CM4.3 Demonstrate and describe the steps in evaluation of health promotion and education program	OR 14.1 # Clavical
04 PM - 05 PM				
Batch A			OPHTHAL IS- 6.3 , Enumerate systemic conditions that can present as iridocyclitis and describe their ocular manifestations	SGT CM4.3 Demonstrate and describe the steps in evaluation of health promotion and education program
Batch B				OPHTHAL IS- 6.3 , Enumerate systemic conditions that can present as iridocyclitis and describe their ocular manifestations
Batch C			OR 14.1 # AC Joint	
Batch D			SGT CM4.3 Demonstrate and describe the steps in evaluation of health promotion and education program	OR 14.1 # AC Joint
	22-Aug-2022	23-Aug-2022	24-Aug-2022	25-Aug-2022
4	Monday	Tuesday	Wednesday	Thursday

	Monday	Tuesday	Wednesday	Thursday
09 AM -10 AM	Clinical Posting	Clinical Posting	Clinical Posting	Clinical Posting
10 AM - 11 AM	Clinical Posting	Clinical Posting	Clinical Posting	Clinical Posting
11 AM - 12 PM	Clinical Posting	Clinical Posting	Clinical Posting	Clinical Posting

Week-24	12 PM - 01 PM	Lecture CM 8.2 obesity	lecture OG10.1Define, classify and describe the	ANAESTHESIA SDL- AS10.1 Enumerate the	OR 6.1 Dengenerative spine dislocatiom
			etiology, pathogenesis, clinical features, ultrasonography,	hazards of incorrect patient positioning AS10.2 Enumerate the	
			management of antepartum haemorrhage in pregnancy	hazards encountered in the perioperative period and steps/techniques taken to prevent them	
	01 PM - 02 PM			Lunch Break	
	02 PM - 03 PM				
	Batch A	SGT IM 11.23 pathophysiology, recognition, clinical features, diagnosis, stabilisation and	PSY SGD- PS1.2 Doctor Patient relationship	SGT OG 20.1 enumerate the indications and describe and discuss the legal aspects, indications,	SGT SU25.2 etiopathogenesis, clinical features & management of benign breast disease
	Batch B	SGT SU25.2 etiopathogenesis, clinical features & management of benign breast	SGT IM 11.23 pathophysiology, recognition, clinical features, diagnosis, stabilisation and	PSY SGD- PS1.2 Doctor Patient relationship	SGT OG 20.1 enumerate the indications and describe and discuss the legal aspects, indications protected a of
	Batch C	SGT OG 20.1 enumerate the indications and describe and discuss the legal aspects, indications, methods of 1ST and 2nd trimester MTP, complicatons and management of complications of MTP	SGT SU25.2 etiopathogenesis, clinical features & management of benign breast disease including infections of the breast	SGT IM 11.23 pathophysiology, recognition, clinical features, diagnosis, stabilisation and management of diabetic ketoacidosis	PSY SGD- PS1.2 Doctor Patient relationship
	Batch D	PSY SGD- PS1.2 Doctor Patient relationship	SGT OG 20.1 enumerate the indications and describe and discuss the legal aspects, indications, methods of 1ST and 2nd trimester MTP, complicatons and management of complications of MTP	SGT SU25.2 etiopathogenesis, clinical features & management of benign breast disease including infections of the breast	SGT IM 11.23 pathophysiology, recognition, clinical features, diagnosis, stabilisation and management of diabetic ketoacidosis
	03 PM - 04 PM				
	Batch A	OR 14.1 Dislocation of Sholuder	SGT EN 4.35 TUMORS OF NASOPHARYNX	OPHTAHL IS- 6.7, Enumerate and discuss the aetiology, the clinical distinguishing features of other types of glaucoma. Choose appropriate investigations and treatment for patients with above conditions.	SGT CM 11.1 Occupational health – 1 (Occupational Hazards & Pneumoconiosis)

	Batch B	SGT CM 11.1 Occupational health – 1(Occupational Hazards & Pneumoconiosis)	OR 14.1 Dislocation of Sholuder	SGT EN 4.35 TUMORS OF NASOPHARYNX	OPHTAHL IS- 6.7, Enumerate and discuss the aetiology, the clinical distinguishing features of other types of glaucoma. Choose appropriate investigations and treatment for patients with above conditions.
	Batch C	OPHTAHL IS- 6.7, Enumerate and discuss the aetiology, the clinical distinguishing features of other types of glaucoma. Choose appropriate investigations and treatment for patients with above conditions.	SGT CM 11.1 Occupational health – 1 (Occupational Hazards & Pneumoconiosis)	OR 14.1 Dislocation of Sholuder	SGT EN 4.35 TUMORS OF NASOPHARYNX
	Batch D	SGT EN 4.35 TUMORS OF NASOPHARYNX	OPHTAHL IS- 6.7, Enumerate and discuss the aetiology, the clinical distinguishing features of other types of glaucoma. Choose appropriate investigations and treatment for patients with above conditions.	SGT CM 11.1 Occupational health – 1 (Occupational Hazards & Pneumoconiosis)	OR 14.1 Dislocation of Sholuder
	04 PM - 05 PM				
	Batch A	OR 14.1 Dislocation of Elbow		OPHTHAL IS-6.7, Tonometry	CM 11.1 Occupational health – 1(Occupational Hazards & Pneumoconiosis)
	Batch B	SGT CM 11.1 Occupational health – 1(Occupational Hazards & Pneumoconiosis)	OR 14.1 Dislocation of Elbow		OPHTHAL IS-6.7, Tonometry
	Batch C	OPHTHAL IS-6.7 , Tonometry	SGT CM 11.1 Occupational health – 1 (Occupational Hazards & Pneumoconiosis)	OR 14.1 Dislocation of Elbow	
	Batch D		OPHTHAL IS-6.7, Tonometry	SGT CM 11.1 Occupational health – 1 (Occupational Hazards & Pneumoconiosis)	OR 14.1 Dislocation of Elbow
Week-25		29-Aug-2022	30-Aug-2022	31-Aug-2022	1-Sep-2022
		Monday	Tuesday	Wednesday	Thursday
	09 AM -10 AM	Clinical Posting	Clinical Posting	Holiday	Clinical Posting
	10 AM - 11 AM	Clinical Posting	Clinical Posting		Clinical Posting
	11 AM - 12 PM	Clinical Posting	Clinical Posting		Clinical Posting
	12 PM - 01 PM	Lecture CM 8.2 Blindness and NPCB	Lecture-PE- 10.1,10.2,10.3,10.4,10.5 ,10.6-Severe Acute Malnutrition	Holiday	OR 7.1 Metabolic bone Dislocation
	01 PM - 02 PM			Lunch Break	
	02 PM - 03 PM				
				1	

Batch A	DSGT IM 12.15 Describe and discuss the indications of thionamide therapy, radio iodine therapy and surgery in the management of thyrotoxicosis	SGT CT Describe chest X ray findings and its inerpretation	SGT OG 20.3 discuss preconception and prenatal diagnostic techniques (PC PNDT Act, 1994 and amendments	SGT SU25.3 etiopathogenesis, clinical features, Investigations & treatment of benign & malignant tumours of breast
	SGT SU25.3 etiopathogenesis, clinical features, Investigations & treatment of benign & malignant tumours of breast	DSGT IM 12.15 Describe and discuss the indications of thionamide therapy, radio iodine therapy and surgery in the management of thyrotoxicosis	SGT CT Describe chest X ray findings and its inerpretation	SGT OG 20.3 discuss preconception and prenatal diagnostic techniques (PC PNDT Act, 1994 and amendments
Batch C	SGT OG 20.3 discuss preconception and prenatal diagnostic techniques (PC PNDT Act, 1994 and amendments	SGT SU25.3 etiopathogenesis, clinical features, Investigations & treatment of benign & malignant tumours of breast	DSGT IM 12.15 Describe and discuss the indications of thionamide therapy, radio iodine therapy and surgery in the management of thyrotoxicosis	SGT CT Describe chest X ray findings and its inerpretation
Batch D	SGT CT Describe chest X ray findings and its inerpretation	SGT OG 20.3 discuss preconception and prenatal diagnostic techniques (PC PNDT Act, 1994 and amendments	Holiday	DSGT IM 12.15 Describe and discuss the indications of thionamide therapy, radio iodine therapy and surgery in the management of thyrotoxicosis
03 PM - 04 PM				
Batch A	SDL Ortho Distal & Radius #	SGT EN 4.34 TUMORS OF MAXILLA	OPHTHAL IS -6.7, Enumerate and discuss the aetiology, the clinical distinguishing features of POAG. Choose appropriate investigations and treatment for patients with above conditions.	SGT CM 11.1 Occupational health – 2 (Occupational Cancer, Dermatiits, lead poisoning,Radiation hazards etc.)
Batch B	SGT CM 11.1 Occupational health – 2(Occupational Cancer, Dermatiits, lead poisoning, Radiation hazards etc.)	SDL Ortho Distal & Radius #	SGT EN 4.34 TUMORS OF MAXILLA	OPHTHAL IS -6.7, Enumerate and discuss the aetiology, the clinical distinguishing features of POAG. Choose appropriate investigations and treatment for patients with above conditions.
Batch C	OPHTHAL IS -6.7, Enumerate and discuss the aetiology, the clinical distinguishing features of POAG. Choose appropriate investigations and treatment for patients with above conditions.	SGT CM 11.1 Occupational health – 2 (Occupational Cancer, Dermatiits, lead poisoning,Radiation hazards etc.)	SDL Ortho Distal & Radius #	SGT EN 4.34 TUMORS OF MAXILLA

	Batch D	SGT EN 4.34 TUMORS OF	OPHTHAL IS -6.7, Enumerate and discuss	SGT CM 11.1 Occupational health – 2	SDL Ortho Distal & Radius #
		MAXILLA	the aetiology, the clinical distinguishing features of POAG. Choose appropriate investigations and treatment for patients with above conditions.	(Occupational Teatin – 2 (Occupational Cancer, Dermatiits, lead poisoning,Radiation hazards etc.)	radius #
	04 PM - 05 PM				
	Batch A	OR 14.1 Arothtomy		OPHTHAL IS -6.7, Enumerate and discuss the aetiology, the clinical distinguishing features of PACG. Choose appropriate investigations and treatment for patients with above conditions.	SGT CM 11.1 Occupational health – 2 (Occupational Cancer, Dermatiits, lead poisoning,Radiation hazards etc.)
	Batch B	SGT CM 11.1 Occupational health – 2(Occupational Cancer, Dermatiits, lead poisoning, Radiation hazards etc.)	OR 14.1 Arothtomy		OPHTHAL IS -6.7, Enumerate and discuss the aetiology, the clinical distinguishing features of PACG. Choose appropriate investigations and treatment for patients with above conditions.
	Batch C	OPHTHAL IS -6.7, Enumerate and discuss the aetiology, the clinical distinguishing features of PACG. Choose appropriate investigations and treatment for patients with above conditions.	SGT CM 11.1 Occupational health – 2 (Occupational Cancer, Dermatiits, lead poisoning,Radiation hazards etc.)	OR 14.1 Arothtomy	
	Batch D		OPHTHAL IS -6.7, Enumerate and discuss the aetiology, the clinical distinguishing features of PACG. Choose appropriate investigations and treatment for patients with above conditions.	SGT CM 11.1 Occupational health – 2 (Occupational Cancer, Dermatiits, lead poisoning,Radiation hazards etc.)	OR 14.1 Arothtomy
		5-Sep-2022	6-Sep-2022	7-Sep-2022	8-Sep-2022
	09 AM -10 AM	Monday Clinical Posting	Tuesday Clinical Posting	Wednesday Clinical Posting	Thursday Clinical Posting
	10 AM - 11 AM	Clinical Posting	Clinical Posting	Clinical Posting	Clinical Posting
	11 AM - 12 PM	Clinical Posting	Clinical Posting	Clinical Posting	Clinical Posting
Week-26	12 PM - 01 PM	Lecture CM 8.2 Accidents	lecture OG11.1Describe the etiopathology, clinical features, diagnosis and	Lecture SU17.7 soft tissue injuries: clinical features, investigations & management	Lecture FM 8.1 to 8.10 General Toxicology - 1
	01 PM - 02 PM			Lunch Break	

02 PM - 03 PM

Batch A	SGT IM 12.13	PSY SGD PS3.2, PS3.	SGT OG 21.1 describe	SGT SU22.4 Thyroid
	Describe the pharmacology, indications, adverse reaction, interactions of thyroxine and antithyroid drugs	11 Introduction to psychiatry	and discuss the temporary and permanent methods of contraception, indications, techniques and complications, selection of patients, side effects and failure rate of OC pils, IUCD, male contraception and emergency contraception	Cancer: clinical features, classification & management
Batch B	SGT SU22.4 Thyroid Cancer: clinical features, classification & management	SGT IM 12.13 Describe the pharmacology, indications, adverse reaction, interactions of thyroxine and antithyroid drugs	PSY SGD PS3.2, PS3. 11 Introduction to psychiatry	SGT OG 21.1 describe and discuss the temporary and permanent methods of contraception, indications, techniques and complications, selection of patients, side effects and failure rate of OC pils, IUCD, male contraception and emergency contraception
Batch C	SGT OG 21.1 describe and discuss the temporary and permanent methods of contraception, indications, techniques and complications, selection of patients, side effects and failure rate of OC pils, IUCD, male contraception and emergency contraception	SGT SU22.4 Thyroid Cancer: clinical features, classification & management	SGT IM 12.13 Describe the pharmacology, indications, adverse reaction, interactions of thyroxine and antithyroid drugs	PSY SGD PS3.2, PS3. 11 Introduction to psychiatry
Batch D	PSY SGD PS3.2, PS3.11 Introduction to psychiatry	SGT OG 21.1 describe and discuss the temporary and permanent methods of contraception, indications, techniques and complications, selection of patients, side effects and failure rate of OC pils, IUCD, male contraception and emergency contraception	SGT SU22.4 Thyroid Cancer: clinical features, classification & management	SGT IM 12.13 Describe the pharmacology, indications, adverse reaction, interactions of thyroxine and antithyroid drugs
03 PM - 04 PM				
Batch A	SGT FM 8.1 to 8.10 Medical & Medico- legal aspects in treatment of an acute case of poisoning	SGT EN 4.37 LUDWIG'S ANGINA	OPHTHAL IS-6.9 , Medical management of glaucoma	SGT CM 11.1 Occupational health – 3 (Occupational Cancer, Dermatiits, lead poisoning,Radiation hazards etc.)
Batch B	SGT CM 11.1 Occupational health – 3(Occupational Cancer, Dermatiits, lead poisoning, Radiation hazards etc.)	SGT FM 8.1 to 8.10 Medical & Medico-legal aspects in treatment of an acute case of poisoning	SGT EN 4.37 LUDWIG'S ANGINA	OPHTHAL IS-6.9 , Medical management of glaucoma

	Batch C	OPHTHAL IS-6.9,	SGT CM 11.1	SGT FM 8.1 to 8.10	SGT EN 4.37
		Medical management of glaucoma	Occupational health – 3 (Occupational Cancer, Dermatiits, lead poisoning,Radiation hazards etc.)	Medical & Medico-legal aspects in treatment of an acute case of poisoning	LUDWIG'S ANGINA
	Batch D	SGT EN 4.37 LUDWIG'S ANGINA	OPHTHAL IS-6.9 , Medical management of glaucoma	SGT CM 11.1 Occupational health – 3 (Occupational Cancer, Dermatiits, lead poisoning,Radiation hazards etc.)	SGT FM 8.1 to 8.10 Medical & Medico-legal aspects in treatment of an acute case of poisoning
	04 PM - 05 PM				
	Batch A	SDL FM 8.1 History of Poisons		OPHTHAL IS- 6.9 , Surgical management of glaucoma	SGT CM 11.1 Occupational health – 3 (Occupational Cancer, Dermatiits, lead poisoning,Radiation hazards etc.)
	Batch B	SGT CM 11.1 Occupational health – 3(Occupational Cancer, Dermatiits, lead poisoning, Radiation hazards etc.)	SDL FM 8.1 History of Poisons		OPHTHAL IS- 6.9 , Surgical management of glaucoma
	Batch C	OPHTHAL IS- 6.9 , Surgical management of glaucoma	SGT CM 11.1 Occupational health – 3 (Occupational Cancer, Dermatiits, lead poisoning,Radiation hazards etc.)	SDL FM 8.1 History of Poisons	
	Batch D		OPHTHAL IS- 6.9 , Surgical management of glaucoma	SGT CM 11.1 Occupational health – 3 (Occupational Cancer, Dermatiits, lead poisoning,Radiation hazards etc.)	SDL FM 8.1 History of Poisons
		12-Sep-2022	13-Sep-2022	14-Sep-2022	15-Sep-2022
		Monday	Tuesday	Wednesday	Thursday
	09 AM -10 AM	Clinical Posting	Clinical Posting	Clinical Posting	Clinical Posting
	10 AM - 11 AM	Clinical Posting	Clinical Posting	Clinical Posting	Clinical Posting
	11 AM - 12 PM	Clinical Posting	Clinical Posting	Clinical Posting	Clinical Posting
Week-27	12 PM - 01 PM	Lecture CM 8.2 National Programme for Prevention & Control of Cancer, Diabetes, Cardivascular disease & Stroke	Lecture-PE-34.18,34.19- Vector Borne Diseases	Lecture SU17.8 chest injuries: Pathophysiology	Lecture FM 8.1 to 8.10 General Toxicology - 2
	01 PM - 02 PM			Lunch Break	
	02 PM - 03 PM				
	Batch A	SGT IM 14.5 Describe and discuss the natural history of obesity and its complications	PSY SGD PS15.3 Mental retardation	SGT OG 21.1 describe and discuss the temporary and permanent methods of contraception, indications, techniques and complications, selection of patients, side effects and failure rate of OC pils, IUCD, male contraception and emergency	SDL SU22.5 applied anatomy of parathyroid

contraception

Batch B	SDL SU22.5 applied anatomy of parathyroid	SGT IM 14.5 Describe and discuss the natural history of obesity and its complications	PSY SGD PS15.3 Mental retardation	SGT OG 21.1 describe and discuss the temporary and permanent methods of contraception, indications, techniques and complications, selection of patients, side effects and failure rate of OC pils, IUCD, male contraception and emergency contraception
Batch C	SGT OG 21.1 describe and discuss the temporary and permanent methods of contraception, indications, techniques and complications, selection of patients, side effects and failure rate of OC pils, IUCD, male contraception and emergency contraception	SDL SU22.5 applied anatomy of parathyroid	SGT IM 14.5 Describe and discuss the natural history of obesity and its complications	
Batch D	PSY SGD PS15.3 Mental retardation	SGT OG 21.1 describe and discuss the temporary and permanent methods of contraception, indications, techniques and complications, selection of patients, side effects and failure rate of OC pils, IUCD, male contraception and emergency contraception	SDL SU22.5 applied anatomy of parathyroid	SGT IM 14.5 Describe and discuss the natural history of obesity and its complications
03 PM - 04 PM				
Batch A	SGT FM 9.5 Agricultural poisons	SGT EN 3.5 TONSILLOADENOID RESECTION	OPHTHAL IS -7.2, Describe and discuss the aetio-pathogenesis of cataract	SGT CM11.2 & 11.3 Occupational health – 4 (Prevention & contorl of occupational diseases)
Batch B	SGT CM11.2 & 11.3 Occupational health – 4 (Prevention & contorl of occupational diseases)	SGT FM 9.5 Agricultural poisons	SGT EN 3.5 TONSILLOADENOID RESECTION	OPHTHAL IS -7.2, Describe and discuss the aetio-pathogenesis of cataract
Batch C	OPHTHAL IS -7.2, Describe and discuss the aetio- pathogenesis of cataract	SGT CM11.2 & 11.3 Occupational health – 4 (Prevention & contorl of occupational diseases)	SGT FM 9.5 Agricultural poisons	SGT EN 3.5 TONSILLOADENOID RESECTION
Batch D	SGT EN 3.5 TONSILLOADENOI D RESECTION	OPHTHAL IS -7.2, Describe and discuss the aetio-pathogenesis of cataract	SGT CM11.2 & 11.3 Occupational health – 4 (Prevention & contorl of occupational diseases)	SGT FM 9.5 Agricultural poisons
04 PM - 05 PM				
		•	1	

Batch A	SGT FM 2.11 Autopsy report of ingestion of OP Compound		OPHTHAL IS-7.2, Describe and discuss the stages of maturation and complications of cataract	SGT CM11.2 & 11.3 Occupational health – 4 (Prevention & contorl of occupational diseases)
Batch B	SGT CM11.2 & 11.3 Occupational health – 4 (Prevention & contorl of occupational diseases)	SGT FM 2.11 Autopsy report of ingestion of OP Compound		OPHTHAL IS-7.2, Describe and discuss the stages of maturation and complications of cataract
Batch C	OPHTHAL IS-7.2, Describe and discuss the stages of maturation and complications of cataract	SGT CM11.2 & 11.3 Occupational health – 4 (Prevention & contorl of occupational diseases)	SGT FM 2.11 Autopsy report of ingestion of OP Compound	
Batch D		OPHTHAL IS-7.2, Describe and discuss the stages of maturation and complications of cataract	SGT CM11.2 & 11.3 Occupational health – 4 (Prevention & contorl of occupational diseases)	SGT FM 2.11 Autopsy report of ingestion of OP Compound

		19-Sep-2022	20-Sep-2022	21-Sep-2022	22-Sep-2022
		Monday	Tuesday	Wednesday	Thursday
	09 AM -10 AM	Clinical Posting	Clinical Posting	Clinical Posting	Clinical Posting
	10 AM - 11 AM	Clinical Posting	Clinical Posting	Clinical Posting	Clinical Posting
	11 AM - 12 PM	Clinical Posting	Clinical Posting	Clinical Posting	Clinical Posting
Week-28	12 PM - 01 PM	Lecture CM 15.1 &15.2 Define and describe the concept of mental Health and Describe warning signals of mental health disorder	lecture OG12.1 Define, classify and describe the etiology and pathology and pathophysiology, early detection, investigation; principples of management of hypertensive disorders of pregnancy, comlications of eclampsia.	ANAESTHESIA LECTURE-AS5.2 AS5.3 Describe the correlative anatomy of the brachial plexus and other peripheral nerve blocks Observe and describe the principles and steps/ techniques involved in peripheral nerve blocks AS5.4 Observe and describe the pharmacology and correct use of commonly used drugs and adjuvant agents in regional anesthesia	OR 8.1 Post polio residual paralysis
	01 PM - 02 PM			Lunch Break	

02 PM - 03 PM				
Batch A	SGT IM 15.3 Enumerate the indications for endoscopy, colonoscopy and other imaging procedures in the investigation of Upper GI bleeding	PSY SGD PS18.2 Therapeutics	SGT OG 21.1 describe and discuss the temporary and permanent methods of contraception, indications, techniques and complications, selection of patients, side effects and failure rate of OC pils, IUCD, male contraception and emergency contraception	SGT SU22.6 clinical features of hypo - and hyperparathyroidism & management
Batch B	SGT SU22.6 clinical features of hypo - and hyperparathyroidism & management	SGT IM 15.3 Enumerate the indications for endoscopy, colonoscopy and other imaging procedures in the investigation of Upper GI bleeding	PSY SGD PS18.2 Therapeutics	SGT OG 21.1 describe and discuss the temporary and permanent methods of contraception, indications, techniques and complications, selection of patients, side effects and failure rate of OC pils, IUCD, male contraception and emergency contraception
Batch C	SGT OG 21.1 describe and discuss the temporary and permanent methods of contraception, indications, techniques and complications, selection of patients, side effects and failure rate of OC pils, IUCD, male contraception and emergency contraception	SGT SU22.6 clinical features of hypo - and hyperparathyroidism & management	SGT IM 15.3 Enumerate the indications for endoscopy, colonoscopy and other imaging procedures in the investigation of Upper GI bleeding	PSY SGD PS18.2 Therapeutics

Batch D	PSY SGD PS18.2 Therapeutics	SGT OG 21.1 describe and discuss the temporary and permanent methods of contraception, indications, techniques and complications, selection of patients, side effects and failure rate of OC pils, IUCD, male contraception and emergency contraception	SGT SU22.6 clinical features of hypo - and hyperparathyroidism & management	SGT IM 15.3 Enumerate the indications for endoscopy, colonoscopy and other imaging procedures in the investigation of Upper GI bleeding
03 PM - 04 PM				
Batch A	OR 14.1 Sequestrectomy	SGT EN 4.41 ABSCESS OF PHARYNX	OPHTHAL IS-7.3, Demonstrate the correct technique of ocular examination in a patient with a cataract	SGT CM 11.4 Describe the principles of ergonomics in health preservation
Batch B	SGT CM 11.4 Describe the principles of ergonomics in health preservation	OR 14.1 Sequestrectomy	SGT EN 4.41 ABSCESS OF PHARYNX	OPHTHAL IS-7.3, Demonstrate the correct technique of ocular examination in a patient with a cataract
Batch C	OPHTHAL IS-7.3, Demonstrate the correct technique of ocular examination in a patient with a cataract	SGT CM 11.4 Describe the principles of ergonomics in health preservation	OR 14.1 Sequestrectomy	SGT EN 4.41 ABSCESS OF PHARYNX
Batch D	SGT EN 4.41 ABSCESS OF PHARYNX	OPHTHAL IS-7.3, Demonstrate the correct technique of ocular examination in a patient with a cataract	SGT CM 11.4 Describe the principles of ergonomics in health preservation	OR 14.1 Sequestrectomy
04 PM - 05 PM				
Batch A	OR 14.1 # proximal Humers		OPHTHAL SDL-6.8, Enumerate and choose the appropriate investigation for patients with conditions affecting the Uvea	SGT CM 11.4 Describe the principles of ergonomics in health preservation
Batch B	SGT CM 11.4 Describe the principles of ergonomics in health preservation	OR 14.1 # proximal Humers		OPHTHAL SDL-6.8, Enumerate and choose the appropriate investigation for patients with conditions affecting the Uvea
Batch C	OPHTHAL SDL-6.8, Enumerate and choose the appropriate investigation for patients with conditions affecting the Uvea	SGT CM 11.4 Describe the principles of ergonomics in health preservation	OR 14.1 # proximal Humers	

	Batch D		OPHTHAL SDL-6.8, Enumerate and choose the appropriate investigation for patients with conditions affecting the Uvea	SGT CM 11.4 Describe the principles of ergonomics in health preservation	OR 14.1 # proximal Humers
		26-Sep-2022	27-Sep-2022	28-Sep-2022	29-Sep-2022
		Monday	Tuesday	Wednesday	Thursday
	09 AM -10 AM	Clinical Posting	Clinical Posting	Clinical Posting	Clinical Posting
	10 AM - 11 AM	Clinical Posting	Clinical Posting	Clinical Posting	Clinical Posting
	11 AM - 12 PM	Clinical Posting	Clinical Posting	Clinical Posting	Clinical Posting
Week-29	12 PM - 01 PM	Lecture CM 15.3 Describe National Mental Health program- Drug dependancy and alcoholism	Lecture-PE-34.19-Worm Infestations	Lecture SU17.9 chest injuries: clinical features & principles of management	Lecture FM 9.5 Agricultural poisons
	01 PM - 02 PM			Lunch Break	
	02 PM - 03 PM				
	Batch A	SGT IM 16.2 Describe and discuss the acute systemic consequences of diarrhea including its impact on fluid balance	PSY SGD PS19.6 Miscellaneous	SGT OG 21.2 describe and discuss PPIUCD programme	SDL SU23.1 adrenal glands: applied anatomy
	Batch B	SDL SU23.1 adrenal glands: applied anatomy	SGT IM 16.2 Describe and discuss the acute systemic consequences of diarrhea including its impact on fluid balance	PSY SGD PS19.6 Miscellaneous	SGT OG 21.2 describe and discuss PPIUCD programme
	Batch C	SGT OG 21.2 describe and discuss PPIUCD programme	SDL SU23.1 adrenal glands: applied anatomy	SGT IM 16.2 Describe and discuss the acute systemic consequences of diarrhea including its impact on fluid balance	PSY SGD PS19.6 Miscellaneous
	Batch D	PSY SGD PS19.6 Miscellaneous	SGT OG 21.2 describe and discuss PPIUCD programme	SDL SU23.1 adrenal glands: applied anatomy	SGT IM 16.2 Describe and discuss the acute systemic consequences of diarrhea including its impact on fluid balance
	03 PM - 04 PM				
	Batch A	SGT FM 9.1 Corrosive poisons	SGT EN 4.42 HOARSENESS OF VOICE	OPHTHAL IS- 7.4 , Types of Cataract Surgeries	SGT CM 11.5 Describe occupational disorders of health professionals and their prevention & management
	Batch B	SGT CM 11.5 Describe occupational disorders of health professionals and their prevention & management	SGT FM 9.1 Corrosive poisons	SGT EN 4.42 HOARSENESS OF VOICE	OPHTHAL IS- 7.4 , Types of Cataract Surgeries
	Batch C	OPHTHAL IS- 7.4 , Types of Cataract Surgeries	SGT CM 11.5 Describe occupational disorders of health professionals and their prevention & management	SGT FM 9.1 Corrosive poisons	SGT EN 4.42 HOARSENESS OF VOICE

	Batch D	SGT EN 4.42	OPHTHAL IS- 7.4 ,	SGT CM 11.5 Describe	SGT FM 9.1 Corrosive
	Dalch D	HOARSENESS OF VOICE	Types of Cataract Surgeries	occupational disorders of health professionals and their prevention &	poisons
	04 PM - 05 PM			management	
	Batch A	SGT FM 2.11 Autopsy report in case of ingestion of suphuric acid		OPHTHAL IS- 7.4 , Steps of Cataract Surgeries	SGT CM 11.5 Describe occupational disorders of health professionals and their prevention & management
	Batch B	SGT CM 11.5 Describe occupational disorders of health professionals and their prevention & management	SGT FM 2.11 Autopsy report in case of ingestion of suphuric acid		OPHTHAL IS- 7.4 , Steps of Cataract Surgeries
	Batch C	OPHTHAL IS- 7.4 , Steps of Cataract Surgeries	SGT CM 11.5 Describe occupational disorders of health professionals and their prevention & management	SGT FM 2.11 Autopsy report in case of ingestion of suphuric acid	
	Batch D		OPHTHAL IS- 7.4 , Steps of Cataract Surgeries	SGT CM 11.5 Describe occupational disorders of health professionals and their prevention & management	SGT FM 2.11 Autopsy report in case of ingestion of suphuric acid
		2.0.4.0000	4 0 -+ 2022	C 0++ 0000	0.0.4.0000
		3-Oct-2022	4-Oct-2022	5-Oct-2022	6-Oct-2022
		Monday	Tuesday	Wednesday	Thursday
	09 AM -10 AM	Clinical Posting	Clinical Posting	Holiday	Clinical Posting
	10 AM - 11 AM	Clinical Posting	Clinical Posting		Clinical Posting
	11 AM - 12 PM	Clinical Posting	Clinical Posting		Clinical Posting
Week-30	12 PM - 01 PM	Lecture CM 15.3 Health hazards of tobacco	lecture OG12.2 Define, classify and describe the etiology , pathophysiology, diagnosis, investigation, adverse effects on the mother and foetus and the management during pregnancy and labour, and complications of anaemia in pregnncy.	Holiday	Lecture FM 9.1, FM 9.2 Corrosive & Non- metallic poisons
	01 PM - 02 PM			Lunch Break	
	02 PM - 03 PM				
	Batch A	SDL IM 16.6 Distinguish between diarrhea and dysentery based on clinical features	SGT CT Describe varioud drug delivery methods for inhaled medications for obstructive airway diseases	SGT OG 37.1 observe and assist performance of CS	SGT SU23.2 adrenal glands: etiology, clinical features & management of disorders of adrenal gland
	Batch B	SGT SU23.2 adrenal glands: etiology, clinical features & management of disorders of adrenal gland	SDL IM 16.6 Distinguish between diarrhea and dysentery based on clinical features	SGT CT Describe varioud drug delivery methods for inhaled medications for obstructive airway diseases	SGT OG 37.1 observe and assist performance of CS
	Batch C	SGT OG 37.1 observe and assist performance of CS	SGT SU23.2 adrenal glands: etiology, clinical features & management of disorders of adrenal gland	SDL IM 16.6 Distinguish between diarrhea and dysentery based on clinical features	SGT CT Describe varioud drug delivery methods for inhaled medications for obstructive airway diseases

Batch D	SGT CT Describe	SGT OG 37.1 observe	Holiday	SDL IM 16.6
	varioud drug delivery methods for inhaled medications for obstructive airway diseases	and assist performance of CS	Tonday	Distinguish between diarrhea and dysentery based on clinical features
03 PM - 04 PM				
Batch A	SGT FM 9.3 Metallic poisons	SGT EN 4.46 MALIGNANCY OF LARYNX AND HYPOPHARYNX	OPHTHAL IS-7.4, Complications of cataract surgery	SGT CM 17.1,17.2,17.3 Define and describe the concept of health care to community,Describe community diagnosis, Describe primary health care, its components and principles
Batch B	SGT CM 17.1,17.2,17.3 Define and describe the concept of health care to community,Describe community diagnosis,Describe primary health care, its components and principles	SGT FM 9.3 Metallic poisons	SGT EN 4.46 MALIGNANCY OF LARYNX AND HYPOPHARYNX	OPHTHAL IS-7.4, Complications of cataract surgery
Batch C	OPHTHAL IS-7.4, Complications of cataract surgery	SGT CM 17.1,17.2,17.3 Define and describe the concept of health care to community,Describe community diagnosis, Describe primary health care, its components and principles	SGT FM 9.3 Metallic poisons	SGT EN 4.46 MALIGNANCY OF LARYNX AND HYPOPHARYNX
Batch D	SGT EN 4.46 MALIGNANCY OF LARYNX AND HYPOPHARYNX	OPHTHAL IS-7.4, Complications of cataract surgery	SGT CM 17.1,17.2,17.3 Define and describe the concept of health care to community,Describe community diagnosis, Describe primary health care, its components and principles	SGT FM 9.3 Metallic poisons
04 PM - 05 PM				
Batch A	SGT FM 9.2 Non- metallic poisons		OPHTHAL SDL- 7.5,, To participate in the team for cataract surgery	SGT CM 17.1,17.2,17.3 Define and describe the concept of health care to community.Describe community diagnosis, Describe primary health care, its components and principles
Batch B	SGT CM 17.1,17.2,17.3 Define and describe the concept of health care to community,Describe community diagnosis,Describe primary health care, its components and principles	SGT FM 9.2 Non- metallic poisons		OPHTHAL SDL- 7.5,, To participate in the team for cataract surgery
Batch C	OPHTHAL SDL- 7.5,, To participate in the team for cataract surgery	SGT CM 17.1,17.2,17.3 Define and describe the concept of health care to community,Describe community diagnosis, Describe primary health care, its components and principles	SGT FM 9.2 Non- metallic poisons	

	Batch D 09 AM -10 AM 10 AM - 11 AM	10-Oct-2022 Monday Clinical Posting Clinical Posting	OPHTHAL SDL- 7.5,, To participate in the team for cataract surgery 11-Oct-2022 Tuesday Clinical Posting Clinical Posting	SGT CM 17.1,17.2,17.3 Define and describe the concept of health care to community,Describe community diagnosis, Describe primary health care, its components and principles 12-Oct-2022 Wednesday Clinical Posting Clinical Posting	SGT FM 9.2 Non- metallic poisons
Week-31	11 AM - 12 PM 12 PM - 01 PM	Clinical Posting Lecture CM18.1 and 18.2 International health & International health agencies	Clinical Posting Lecture-PE-34.14,34.20- Approach to a child with fever	Clinical Posting Lecture SU19.1 cleft lip and palate: etiology & classification	Clinical Posting OR 10.1 Malignant bone tumour
	01 PM - 02 PM			Lunch Break	
	02 PM - 03 PM				
	Batch A	SGT IM 16.11 Enumerate the indications for stool cultures and blood cultures in patients with acute diarrhea 16.12Enumerate and discuss the indications for further investigations including antibodies, colonoscopy, diagnostic imaging and biopsy in the diagnosis of chronic diarrhea	SGT CT Describe hypoxia. Describe various oxygen delivery methods	SGT OG 37.1 observe and assist performance of CS	SGT SU23.3 Adrenal tumors: clinical features, investigation & management
	Batch B	SGT SU23.3 Adrenal tumors: clinical features, investigation & management	SGT IM 16.11 Enumerate the indications for stool cultures and blood cultures in patients with acute diarrhea 16.12 Enumerate and discuss the indications for further investigations including antibodies, colonoscopy, diagnostic imaging and biopsy in the diagnosis of chronic diarrhea	SGT CT Describe hypoxia. Describe various oxygen delivery methods	SGT OG 37.1 observe and assist performance of CS
	Batch C	SGT OG 37.1 observe and assist performance of CS	SGT SU23.3 Adrenal tumors: clinical features, investigation & management	SGT IM 16.11 Enumerate the indications for stool cultures and blood cultures in patients with acute diarrhea 16.12 Enumerate and discuss the indications for further investigations including antibodies, colonoscopy, diagnostic imaging and biopsy in the diagnosis of chronic diarrhea	SGT CT Describe hypoxia. Describe various oxygen delivery methods

B ()				
Batch D	SGT CT Describe hypoxia. Describe various oxygen delivery methods	SGT OG 37.1 observe and assist performance of CS	SGT SU23.3 Adrenal tumors: clinical features, investigation & management	SGT IM 16.11 Enumerate the indications for stool cultures and blood cultures in patients with acute diarrhea 16.12 Enumerate and discuss the indications for further investigations including antibodies, colonoscopy, diagnostic imaging and biopsy in the diagnosis of chronic diarrhea
03 PM - 04 PM				
Batch A	OR 14.1 Scapula #	SGT EN 4.48 AIRWAY EMERGENCIES	OPHTHAL IS-8.1, Discuss the aetiology, pathology, clinical features and management of vascular occlusions of the retina	SGT CM 10.3 Describe local customs and practices during pregnancy, childbirth, lactation and child feeding practices (SDL)
Batch B	SGT CM 10.3 Describe local customs and practices during pregnancy, childbirth, lactation and child feeding practices (SDL)	OR 14.1 Scapula #	SGT EN 4.48 AIRWAY EMERGENCIES	OPHTHAL IS-8.1, Discuss the aetiology, pathology, clinical features and management of vascular occlusions of the retina
Batch C	OPHTHAL IS-8.1, Discuss the aetiology, pathology, clinical features and management of vascular occlusions of the retina	SGT CM 10.3 Describe local customs and practices during pregnancy, childbirth, lactation and child feeding practices (SDL)	OR 14.1 Scapula #	SGT EN 4.48 AIRWAY EMERGENCIES
Batch D	SGT EN 4.48 AIRWAY EMERGENCIES	OPHTHAL IS-8.1, Discuss the aetiology, pathology, clinical features and management of vascular occlusions of the retina	SGT CM 10.3 Describe local customs and practices during pregnancy, childbirth, lactation and child feeding practices (SDL)	OR 14.1 Scapula #
04 PM - 05 PM				
Batch A	SDL Ortho Types of fractures		OPHTHAL IS-8.2, Enumerate the indications for laser therapy in the treatment of retinal diseases (including retinal detachment, retinal degenerations, diabetic retinopathy & hypertensive retinopathy)	SGT CM 10.3 Describe local customs and practices during pregnancy, childbirth, lactation and child feeding practices (SDL)
Batch B	SGT CM 10.3 Describe local customs and practices during pregnancy, childbirth, lactation and child feeding practices (SDL)	SDL Ortho Types of fractures		OPHTHAL IS-8.2, Enumerate the indications for laser therapy in the treatment of retinal diseases (including retinal detachment, retinal degenerations, diabetic retinopathy & hypertensive retinopathy)

	Batch C	OPHTHAL IS-8.2, Enumerate the indications for laser therapy in the treatment of retinal diseases (including retinal detachment, retinal degenerations, diabetic retinopathy & hypertensive retinopathy)	SGT CM 10.3 Describe local customs and practices during pregnancy, childbirth, lactation and child feeding practices (SDL)	SDL Ortho Types of fractures	
	Batch D		OPHTHAL IS-8.2, Enumerate the indications for laser therapy in the treatment of retinal diseases (including retinal detachment, retinal degenerations, diabetic retinopathy & hypertensive retinopathy)	SGT CM 10.3 Describe local customs and practices during pregnancy, childbirth, lactation and child feeding practices (SDL)	SDL Ortho Types of fractures
		17-Oct-2022	18-Oct-2022	19-Oct-2022	20-Oct-2022
		Monday	Tuesday	Wednesday	Thursday
	09 AM -10 AM	Clinical Posting	Clinical Posting	Clinical Posting	Clinical Posting
	10 AM - 11 AM	Clinical Posting	Clinical Posting	Clinical Posting	Clinical Posting
	11 AM - 12 PM	Clinical Posting	Clinical Posting	Clinical Posting	Clinical Posting
Week-32	12 PM - 01 PM	Lecture CM 17.1,17.2,17.3 Health system in India	lecture OG12.3 Define, classify and describe the etiology , pathophysiology, diagnosis, investigation, adverse effects on the mother and foetus and the management during pregnancy and labour, and complications of diabetes in pregnncy.	ANAESTHESIA LECTURE- AS8.1 Describe the anatomical correlates and physiologic principles of pain AS8.3 AS8.2 Describe the pharmacology and use of drugs in the management of pain Elicit and determine the level, quality and quantity of pain and its tolerance in patient or surrogate	Lecture FM 9.3 Metallic poisons
	01 PM - 02 PM		I	Lunch Break	, , , , , , , , , , , , , , , , , , , ,
	02 PM - 03 PM				
	Batch A	SGT IM 17.2 Elicit and document and present an appropriate history including aura, precipitating aggravating and relieving factors, associated symptoms that help identify the cause of headaches	SGT CT Describe 99 DOTS under NTEP and its significance	SGT OG 37.2 observe and assist performance of laparotomy	SGT SU27.1 occlusive arterial disease: etiopathogenesis & clinical features

	T Describe 99 SGT OG 37.2 observe
	under NTEP and and assist performance ificance of laparotomy
etiopathogenesis & including aura,	or laparotority
clinical features precipitating aggravating	
and relieving factors,	
associated symptoms	
that help identify the	
cause of headaches	
Batch C SGT OG 37.2 SGT SU27.1 occlusive SGT IN	1 17.2 Elicit and SGT CT Describe 99
observe and assist arterial disease: docum	ent and present DOTS under NTEP and
	ropriate history its significance
	ng aura,
precipi	
	ating and
	g factors,
	ated symptoms
	lp identify the
	of headaches U27.1 occlusive SGT IM 17.2 Elicit and
	erial disease: document and present
	athogenesis & an appropriate history
	nical features including aura,
	precipitating
	aggravating and
	relieving factors,
	associated symptoms
	that help identify the
	cause of headaches
03 PM - 04 PM	
	HAL IS-8.3, SGT CM 20.1,20.2 &
	strate the correct 20.3 List important
	ue of a fundus public health events of
	ation and last five years, Describe
	e and distinguish various issues during duscopic outbreaks and their
	s in a normal prevention (SDL)
	on and in
	ons causing an
	nal retinal exam
Batch B SGT CM 20.1,20.2 SGT FM 11.1 Vegetable SGT E	
	GN BODIES IN Demonstrate the IEA AND correct technique of a
	HAGUS fundus examination
Describe various	and describe and
issues during	distinguish the
outbreaks and their	funduscopic features in
prevention (SDL)	a normal condition and
	in conditions causing an
	abnormal retinal exam
Batch C OPHTHAL IS-8.3, SGT CM 20.1,20.2 & SGT F Demonstrate the 20.3 List important Vegeta	
Demonstrate the 20.3 List important Vegeta	ble poisons FOREIGN BODIES IN TRACHEA AND
a fundus last five years, Describe	ESOPHAGUS
examination and various issues during	LOOITIAGUS
describe and outbreaks and their	
distinguish the prevention (SDL)	
funduscopic features	
in a normal condition	
in a normal condition and in conditions	
and in conditions	
and in conditions causing an	

Batch D 04 PM - 05 PM	SGT EN 4.49 FOREIGN BODIES IN TRACHEA AND ESOPHAGUS	OPHTHAL IS-8.3, Demonstrate the correct technique of a fundus examination and describe and distinguish the funduscopic features in a normal condition and in conditions causing an abnormal retinal exam	SGT CM 20.1,20.2 & 20.3 List important public health events of last five years, Describe various issues during outbreaks and their prevention (SDL)	SGT FM 11.1 Vegetable poisons
	-			
Batch A	SDL FM 8.1 Common poisons at Home		OPHTHAL IS-8.5, Describe and discuss the aetiology, clinical manifestations, diagnostic tests, imaging and management of diseases of the optic nerve and visual pathway	SGT CM 20.1,20.2 & 20.3 List important public health events of last five years, Describe various issues during outbreaks and their prevention (SDL)
Batch B	SGT CM 20.1,20.2 & 20.3 List important public health events of last five years, Describe various issues during outbreaks and their prevention (SDL)	SDL FM 8.1 Common poisons at Home		OPHTHAL IS-8.5, Describe and discuss the aetiology, clinical manifestations, diagnostic tests, imaging and management of diseases of the optic nerve and visual pathway
Batch C	OPHTHAL IS-8.5, Describe and discuss the aetiology, clinical manifestations, diagnostic tests, imaging and management of diseases of the optic nerve and visual pathway	SGT CM 20.1,20.2 & 20.3 List important public health events of last five years, Describe various issues during outbreaks and their prevention (SDL)	SDL FM 8.1 Common poisons at Home	
Batch D		OPHTHAL IS-8.5, Describe and discuss the aetiology, clinical manifestations, diagnostic tests, imaging and management of diseases of the optic nerve and visual pathway	SGT CM 20.1,20.2 & 20.3 List important public health events of last five years, Describe various issues during outbreaks and their prevention (SDL)	SDL FM 8.1 Common poisons at Home
	1	Diwali Vacation fron	1 24th to 30th October,20	22
	31-Oct-2022	1-Nov-2022	2-Nov-2022	3-Nov-2022
	Monday	Tuesday	Wednesday	Thursday
09 AM -10 AM	Holiday	Clinical Posting	Clinical Posting	Clinical Posting
10 AM - 11 AM		Clinical Posting	Clinical Posting	Clinical Posting

Week-34	12 PM - 01 PM		Lecture-PE- 24.1,24.2,24.5,24.6,24.1 0,24.14-Acute gastroenteritis and Assessment of Dehydration	Lecture SU19.2 cleft lip and palate: Principles of reconstruction	Lecture FM 11.1 Vegetable & Spinal poisons
	01 PM - 02 PM				
	02 PM - 03 PM	Holiday			
	Batch A			SGT OG 37.3 observe and assist performance of hysterectomy	SGT SU27.1 occlusive arterial disease: investigations & treatment
	Batch B		SGD IM 17.3 Classify migraine and describe the distinguishing features between classical and non classical forms of migraine		SGT OG 37.3 observe and assist performance of hysterectomy
	Batch C		SGT SU27.1 occlusive arterial disease: investigations & treatment	SGD IM 17.3 Classify migraine and describe the distinguishing features between classical and non classical forms of migraine	
	Batch D		SGT OG 37.3 observe and assist performance of hysterectomy	SGT SU27.1 occlusive arterial disease: investigations & treatment	SGD IM 17.3 Classify migraine and describe the distinguishing features between classical and non classical forms of migraine
	03 PM - 04 PM				
	Batch A		SGT EN Tuberculosis	OPHTHAL IS-9.1 Demonstrate the correct technique to examine extra ocular movements (Uniocular & Binocular)	SGT CM20.3 Describe any event important to Health of the Community 1 (SDL)
	Batch B		SGT FM 11.1 Classification of snakes	SGT EN Tuberculosis	OPHTHAL IS-9.1 Demonstrate the
	Batch C		CM20.3 Describe any event important to Health of the Community 1 (SDL)	SGT FM 11.1 Classification of snakes	SGT EN Tuberculosis
	Batch D		OPHTHAL IS-9.1 Demonstrate the correct technique to examine extra ocular movements (Uniocular & Binocular)	CM20.3 Describe any event important to Health of the Community 1 (SDL)	SGT FM 11.1 Classification of snakes
	04 PM - 05 PM				
	Batch A			OPHTHAL IS-9.2, Enumerate the types, methods of diagnosis and indications for referral in a patient with heterotropia/ strabismus	CM20.3 Describe any event important to Health of the Community 2 (SDL)
	Batch B		SGT FM 11.1 Management of Snake bite		OPHTHAL IS-9.2, Enumerate the types, methods of diagnosis and indications for

	Batch C Batch D		CM20.3 Describe any event important to Health of the Community 2 (SDL) OPHTHAL IS-9.2, Enumerate the types, methods of diagnosis and indications for referral in a patient with heterotropia/ strabismus	SGT FM 11.1 Management of Snake bite SCM20.3 Describe any event important to Health of the Community 2 (SDL)	SGT FM 11.1 Management of Snake bite
		7-Nov-2022	8-Nov-2022	9-Nov-2022	10-Nov-2022
		Monday	Tuesday	Wednesday	Thursday
	09 AM -10 AM	Clinical Posting	Holiday	Clinical Posting	Clinical Posting
	10 AM - 11 AM	Clinical Posting		Clinical Posting	Clinical Posting
	11 AM - 12 PM	Clinical Posting		Clinical Posting	Clinical Posting
Week-35	12 PM - 01 PM	Lecture CM 17.1,17.2,17.3 Primary Health Centre and Community Health Centre – Indian Public Health Standards, SC-1		Lecture SU20.1 oropharyngeal cancer: etiopathogenesis & signs	Lecture FM 11.1 Animal & Miscellaneouspoisons poisons
	01 PM - 02 PM				
	02 PM - 03 PM		Holiday		
	Batch A	SDL IM 17.7 Enumerate the indications and describe the findings in the CSF in patients with meningitis		SGT OG 37.3 observe and assist performance of hysterectomy	SGT SU27.3 vasospastic disorders: clinical features, investigations & management
	Batch B	SGT SU27.3 vasospastic disorders: clinical features, investigations & management			SGT OG 37.3 observe and assist performance of hysterectomy
	Batch C	SGT OG 37.3 observe and assist performance of hysterectomy		SDL IM 17.7 Enumerate the indications and describe the findings in the CSF in patients with meningitis	
	Batch D			SGT SU27.3 vasospastic disorders: clinical features, investigations & management	SDL IM 17.7 Enumerate the indications and describe the findings in the CSF in patients with meningitis
	03 PM - 04 PM				

Batch A	SGT FM 9.4 Opium & its derivatives		OPHTHAL IS-9.5, Describe the evaluation and enumerate the steps involved in the	Revision of Practical (spotting, models, table viva)
			stabilisation, initial management and indication for referral in a patient with ocular mechanical injury	
Batch B	Revision of Practical (spotting, models, table viva)		SGT EN DIFFERENTIAL DIAGNOSIS OF NECK SWELLING	OPHTHAL IS-9.5, Describe the evaluation and enumerate the steps involved in the stabilisation, initial management and indication for referral in a patient with ocular mechanical injury
Batch C	OPHTHAL IS-9.5, Describe the evaluation and enumerate the steps involved in the stabilisation, initial management and indication for referral in a patient with ocular mechanical injury		SGT FM 9.4 Opium & its derivatives	SGT EN DIFFERENTIAL DIAGNOSIS OF NECK SWELLING
Batch D	SGT EN DIFFERENTIAL DIAGNOSIS OF NECK SWELLING		Revision of Practical (spotting, models, table viva)	SGT FM 9.4 Opium & its derivatives
04 PM - 05 PM				
Batch A	SGT FM 10.1 Alcohol, Drunkenness and legal issues		OPHTHAL IS-9.5, Describe the evaluation and enumerate the steps involved in the stabilisation, initial management and indication for referral in a patient with equar	Revision of Practical (spotting, models, table viva)
Batch B	Revision of Practical (spotting, models, table viva)			OPHTHAL IS-9.5, Describe the evaluation and enumerate the steps involved in the stabilisation, initial management and indication for referral in a patient with ocular chemical injury
Batch C	OPHTHAL IS-9.5, Describe the evaluation and enumerate the steps involved in the		SGT FM 10.1 Alcohol, Drunkenness and legal issues	
Batch D			Revision of Practical (spotting, models, table viva)	SGT FM 10.1 Alcohol, Drunkenness and legal issues
	F	Preliminary examinatio	n from 14th to 26th Novem	ber, 2022
	28-Nov-2022	29-Nov-2022	30-Nov-2022	1-Dec-2022
	Monday	Tuesday	Wednesday	Thursday

	09 AM -10 AM	Clinical Posting	Clinical Posting	Clinical Posting	Clinical Posting
	10 AM - 11 AM	Clinical Posting	Clinical Posting	Clinical Posting	Clinical Posting
	11 AM - 12 PM	Clinical Posting	Clinical Posting	Clinical Posting	Clinical Posting
Week-36	12 PM - 01 PM	Lecture CM 17.1,17.2,17.3 Primary Health Centre and Community Health Centre – Indian Public Health Standards, SC-2	lecture OG12.4 Define, classify and describe the etiology , pathophysiology, diagnosis, investigation, adverse effects on the mother and foetus and the management during pregnancy and labour, and complications of heart diseases in pregnncy.	ANAESTHESIA LECTURE- AS9.3 Describe the principles of fluid therapy in the preoperative period AS9.4 Enumerate blood products and describe the use of blood products in the preoperative period	OR 10.1 # Neck Femur benign &
	01 PM - 02 PM		Ipregrady.	Lunch Break	
	02 PM - 03 PM				
	Batch A	SGD IM 18.12 Enumerate the indications for and describe acute therapy of non hemorrhagic stroke including the use of thrombolytic agents		SGT OG 22.2 describe and discuss the etiology, characteristics, clinical diagnosis, investigations, genital hygiene, managemnet of common causes and syndromic approach	SGT SU27.4 types of gangrene and principles of amputation
	Batch B	SGT SU27.4 types of gangrene and principles of amputation	SGD IM 18.12 Enumerate the indications for and describe acute therapy of non hemorrhagic stroke including the use of thrombolytic agents		SGT OG 22.2 describe and discuss the etiology, characteristics, clinical diagnosis, investigations, genital hygiene, managemnet of common causes and syndromic approach
	Batch C	SGT OG 22.2 describe and discuss the etiology, characteristics, clinical diagnosis, investigations, genital hygiene, managemnet of common causes and syndromic approach	SGT SU27.4 types of gangrene and principles of amputation	SGD IM 18.12 Enumerate the indications for and describe acute therapy of non hemorrhagic stroke including the use of thrombolytic agents	
	Batch D		SGT OG 22.2 describe and discuss the etiology, characteristics, clinical diagnosis, investigations, genital hygiene, managemnet of common causes and syndromic approach	SGT SU27.4 types of gangrene and principles of amputation	SGD IM 18.12 Enumerate the indications for and describe acute therapy of non hemorrhagic stroke including the use of thrombolytic agents
	03 PM - 04 PM				
	Batch A	OR 14.1 Olecranon fracture	SGT EN COCHLEAR IMPLANT AND BERA AND OTHER AUDIOLOGY		Revision of Epidemiology
	Batch B	Revision of Epidemiology	OR 14.1 Olecranon fracture	SGT EN COCHLEAR IMPLANT AND BERA AND OTHER AUDIOLOGY	
	Batch C		Revision of Epidemiology	OR 14.1 Olecranon fracture	SGT EN COCHLEAR IMPLANT AND BERA AND OTHER AUDIOLOGY
	Batch D	SGT EN COCHLEAR IMPLANT AND BERA AND OTHER		Revision of Epidemiology	OR 14.1 Olecranon fracture
	04 PM - 05 PM				

	Batch A	Ortho Revision class			Revision of Epidemiology
	Batch B	Revision of Epidemiology	Ortho Revision class		
	Batch C		Revision of Epidemiology	Ortho Revision class	
	Batch D			Revision of Epidemiology	Ortho Revision class
				-	
		5-Dec-2022	6-Dec-2022	7-Dec-2022	8-Dec-2022
		Monday	Tuesday	Wednesday	Thursday
	09 AM -10 AM	Clinical Posting	Clinical Posting	Clinical Posting	Clinical Posting
	10 AM - 11 AM	Clinical Posting	Clinical Posting	Clinical Posting	Clinical Posting
	11 AM - 12 PM	Clinical Posting	Clinical Posting	Clinical Posting	Clinical Posting
Week-37	12 PM - 01 PM	Lecture CM 17.4 Sustainable Development Goals	Lecture-PE- 13.1,13.2,13.3,13.4,13.5 ,PE 29.1,29.2,29.3- Approach to a child with anemia	Lecture SU20.2 oropharyngeal cancer: Investigations & Principles of treatment	Lecture FM 9.4 Delirient Poisons
	01 PM - 02 PM			Lunch Break	
	02 PM - 03 PM				
	Batch A	SGD IM 18.13 Enumerate the indications for and describe the role of anti platelet agents in non hemorrhagic stroke			SDL SU27.5 applied anatomy of venous system of lower limb
	Batch B	SDL SU27.5 applied anatomy of venous system of lower limb	SGD IM 18.13 Enumerate the indications for and describe the role of anti platelet agents in non hemorrhagic stroke		
	Batch C		SDL SU27.5 applied anatomy of venous system of lower limb	SGD IM 18.13 Enumerate the indications for and describe the role of anti platelet agents in non hemorrhagic stroke	
	Batch D			SDL SU27.5 applied anatomy of venous system of lower limb	SGD IM 18.13 Enumerate the indications for and describe the role of anti platelet agents in non hemorrhagic stroke
	03 PM - 04 PM				
	Batch A	SGT FM 1.10 Certificate in a case of Drunkenness	SGT EN COMPLICATIONS OF CSOM		Revision of Statistics 1

	Batch B	Revision of Statistics 1	SGT FM 1.10 Certificate in a case of Drunkenness	SGT EN COMPLICATIONS OF CSOM	
	Batch C		Revision of Statistics 1	SGT FM 1.10 Certificate in a case of Drunkenness	SGT EN COMPLICATIONS OF CSOM
	Batch D	SGT EN COMPLICATIONS OF CSOM			SGT FM 1.10 Certificate in a case of Drunkenness
	04 PM - 05 PM				
	Batch A	SGT FM 9.4 Delirient poisons			Revision of Statistics 1
	Batch B	Revision of Statistics 1	SGT FM 9.4 Delirient poisons		
	Batch C		Revision of Statistics 1	SGT FM 9.4 Delirient poisons	
	Batch D			Revision of Statistics 1	SGT FM 9.4 Delirient poisons
		12-Dec-2022	13-Dec-2022	14-Dec-2022	15-Dec-2022
		Monday	Tuesday	Wednesday	Thursday
	09 AM -10 AM	Clinical Posting	Clinical Posting	Clinical Posting	Clinical Posting
	10 AM - 11 AM	Clinical Posting	Clinical Posting	Clinical Posting	Clinical Posting
	11 AM - 12 PM	Clinical Posting	Clinical Posting	Clinical Posting	Clinical Posting
Week-38	12 PM - 01 PM	Lecture CM 9.3 10.1-10.9 RCH new scheme and yojana (JSY, JSSK,PMJY, etc)- 1	lecture OG12.5 Describe the clinical features, detection, effect of pregnancy on the disease and impact of the disease on pregnancy complications and management of urinary tract infections in pregnancy	Lecture SU24.1 pancreatitis: clinical features, investigation, prognosis & management	Lecture FM 9.4, FM 10.1 CNS Depressant Poisons
	01 PM - 02 PM		programby	Lunch Break	
	02 PM - 03 PM				
	Batch A	SGD IM 18.8 Describe and distinguish, based on the clinical presentation, the types of bladder dysfunction seen in CNS disease		SDL OG 8.5describe and demonstrate pelvic assessment in a model	SGT SU27.6 DVT and Varicose veins: pathophysiology, clinical features, Investigations & management
	Batch B	SGT SU27.6 DVT and Varicose veins: pathophysiology, clinical features, Investigations & management	SGD IM 18.8 Describe and distinguish, based on the clinical presentation, the types of bladder dysfunction seen in CNS disease		SDL OG 8.5describe and demonstrate pelvic assessment in a model
	Batch C	SDL OG 8.5describe and demonstrate pelvic assessment in a model	SGT SU27.6 DVT and Varicose veins: pathophysiology, clinical features, Investigations & management	SGD IM 18.8 Describe and distinguish, based on the clinical presentation, the types of bladder dysfunction seen in CNS disease	

Batch D 03 PM - 04 PM		SDL OG 8.5describe and demonstrate pelvic assessment in a model	SGT SU27.6 DVT and Varicose veins: pathophysiology, clinical features, Investigations & management	SGD IM 18.8 Describe and distinguish, based on the clinical presentation, the types of bladder dysfunction seen in CNS disease
Batch A	SGT FM 9.6 Asphyxiants & Miscellaneous poisons	SGT EN COMPLICATIONS OF CSOM		Revision of Statistics 2
Batch B	Revision of Statistics 2	SGT FM 9.6 Asphyxiants & Miscellaneous poisons	SGT EN COMPLICATIONS OF CSOM	
Batch C		Revision of Statistics 2	SGT FM 9.6 Asphyxiants & Miscellaneous poisons	SGT EN COMPLICATIONS OF CSOM
Batch D	SGT EN COMPLICATIONS OF CSOM		Revision of Statistics 2	SGT FM 9.6 Asphyxiants & Miscellaneous poisons
04 PM - 05 PM				
Batch A	SGT FM 10.1 Cardiac poisons			Revision of Statistics 2
Batch B	Revision of Statistics 2	SGT FM 10.1 Cardiac poisons		
Batch C		Revision of Statistics 2	SGT FM 10.1 Cardiac poisons	
Batch D			Revision of Statistics 2	SGT FM 10.1 Cardiac poisons

		19-Dec-2022	20-Dec-2022	21-Dec-2022	22-Dec-2022	
		Monday	Tuesday	Wednesday	Thursday	
	09 AM -10 AM	Clinical Posting	Clinical Posting	Clinical Posting	Clinical Posting	
	10 AM - 11 AM	Clinical Posting	Clinical Posting	Clinical Posting	Clinical Posting	
	11 AM - 12 PM	Clinical Posting	Clinical Posting	Clinical Posting	Clinical Posting	
Week-39	12 PM - 01 PM	Lecture CM 9.3 10.1-10.9 RCH new scheme and yojana (JSY, JSSK,PMJY, etc)- 2	Lecture-PE-28.18- Bronchiolitis and WALRI	Lecture SU24.2 pancreatic endocrine tumours: clinical features, investigation, prognosis & management	OR 11.1 Peripheral none injuries	
	01 PM - 02 PM	Lunch Break				
	02 PM - 03 PM					
	Batch A	SGT IM 20.3 Describe the initial approach to the stabilisation of the patient who presents with snake bite		SDL OG 9.2 describe the steps and observe/ assist in performance of MTP	SGT SU27.7 Lymph edema, lymphangitis and Lymphomas: pathophysiology, clinical features, investigations & management	
	Batch B	SGT SU27.7 Lymph edema, lymphangitis and Lymphomas: pathophysiology, clinical features, investigations &	SGT IM 20.3 Describe the initial approach to the stabilisation of the patient who presents with snake bite		SDL OG 9.2 describe the steps and observe/ assist in performance of MTP	

Datab C				1
Batch C	SDL OG 9.2	SGT SU27.7 Lymph	SGT IM 20.3 Describe	
	describe the steps and observe/ assist	edema, lymphangitis and Lymphomas:	the initial approach to the stabilisation of the	
	in performance of	pathophysiology, clinical	patient who presents	
	MTP	features, investigations	with snake bite	
		& management		
Batch D		SDL OG 9.2 describe	SGT SU27.7 Lymph	SGT IM 20.3 Describe
		the steps and observe/	edema, lymphangitis	the initial approach to
		assist in performance of	and Lymphomas:	the stabilisation of the
		MTP	pathophysiology,	patient who presents
			clinical features,	with snake bite
03 PM - 04 PM			investigations &	
03 PM - 04 PM				
Batch A	Ortho Revision class	SGT OTHER		
		DISEASES OF NOSE +		
		EXTERNAL NOSE		
Batch B		Ortho Revision class	SGT OTHER	
			DISEASES OF NOSE +	
			EXTERNAL NOSE	
Batch C			Ortho Revision class	SGT OTHER
				DISEASES OF NOSE +
 				EXTERNAL NOSE
Batch D	SGT OTHER			Ortho Revision class
	DISEASES OF NOSE +			
	INUSE +			
04 PM - 05 PM				
Batch A	SDL Ortho Rib			
	fracture			
Batch B		SDL Ortho Rib fracture		
Batch C			SDL Ortho Rib fracture	
Batch D				SDL Ortho Rib fracture

		26-Dec-2022	27-Dec-2022	28-Dec-2022	29-Dec-2022
		Monday	Tuesday	Wednesday	Thursday
	09 AM -10 AM	Clinical Posting	Clinical Posting	Clinical Posting	Clinical Posting
	10 AM - 11 AM	Clinical Posting	Clinical Posting	Clinical Posting	Clinical Posting
	11 AM - 12 PM	Clinical Posting	Clinical Posting	Clinical Posting	Clinical Posting
Week-40	12 PM - 01 PM	Lecture CM 10.1 Describe the current status of Reproductive, maternal, newborn and Child Health	lecture OG12.6 Describe the clinical features, detection, effect of pregnancy on the disease and impact of the disease on pregnancy complications and management of liver diseases in pregnancy	ANAESTHESIA SDL- AS7.4 Observe and describe the bsasic set up process of ventilator	OR 12.1Congenital & aquired malformation & defect scoliosis
	01 PM - 02 PM	Lunch Break			
	02 PM - 03 PM				
	Batch A	SGT IM 20.6 Choose and interpret the appropriate diagnostic testing in patients with snake bites		SDL OG 13.4 Demonstrate the stages of normal labour in a simulated enviroment or mannequin and counsel methods of safe abortion	SGT SU28.1 Hernias: pathophysiology, clinical features, Investigations & management (abdominal hernia, Ventral hernia)

Batch B	SGT SU28.1	SGT IM 20.6 Choose		SDL OG 13.4
	Hernias: pathophysiology, clinical features, Investigations & management (abdominal hernia,	and interpret the appropriate diagnostic testing in patients with snake bites		Demonstrate the stages of normal labour in a simulated enviroment or mannequin and counsel methods of safe abortion
Batch C	SDL OG 13.4 Demonstrate the stages of normal labour in a simulated enviroment or mannequin and	SGT SU28.1 Hernias: pathophysiology, clinical features, Investigations & management (abdominal hernia, Ventral hernia)	SGT IM 20.6 Choose and interpret the appropriate diagnostic testing in patients with snake bites	
Batch D		SDL OG 13.4 Demonstrate the stages of normal labour in a simulated enviroment or mannequin and counsel methods of safe abortion	SGT SU28.1 Hernias: pathophysiology, clinical features, Investigations & management (abdominal hernia, Ventral hernia)	SGT IM 20.6 Choose and interpret the appropriate diagnostic testing in patients with snake bites
03 PM - 04 PM				
Batch A	Ortho Revision class	SGT SNORING AND OBSTRUCTIVE SLEEP APNOEAS		
Batch B		Ortho Revision class	SGT SNORING AND OBSTRUCTIVE SLEEP APNOEAS	
Batch C			Ortho Revision class	SGT SNORING AND OBSTRUCTIVE SLEEP APNOEAS
Batch D	SGT SNORING AND OBSTRUCTIVE SLEEP APNOEAS			Ortho Revision class
04 PM - 05 PM				
Batch A	Ortho Revision class			
Batch B		Ortho Revision class		
Batch C			Ortho Revision class	
Batch D				Ortho Revision class
		I	1	

		2-Jan-2023	3-Jan-2023	4-Jan-2023	5-Jan-2023	
		Monday	Tuesday	Wednesday	Thursday	
	09 AM -10 AM	Clinical Posting	Clinical Posting	Clinical Posting	Clinical Posting	
	10 AM - 11 AM	Clinical Posting	Clinical Posting	Clinical Posting	Clinical Posting	
	11 AM - 12 PM	Clinical Posting	Clinical Posting	Clinical Posting	Clinical Posting	
Week-41	12 PM - 01 PM	Lecture CM 9.3 10.1-10.9 MTP act	Lecture-PE-31.12- Anaphylaxis/Angioedem a	Lecture SU26.1 coronary heart disease, valvular heart diseases and congenital heart diseases: Outline the role of surgery in the management	Lecture FM 10.1 Cardiac poisons	
	01 PM - 02 PM	Lunch Break				
	02 PM - 03 PM					

Batch A	SGD IM 22.5 Enumerate the causes and describe the clinical features and the correct approach to the diagnosis and management of the patient with hyponatremia		SDL OG 13.5 Observe and assist the conduct of a normal vaginal delivery	SGT SU28.1 Hernias: pathophysiology, clinical features, Investigations & management (Inguinal)
Batch B	SGT SU28.1 Hernias: pathophysiology, clinical features, Investigations & management (Inguinal)	SGD IM 22.5 Enumerate the causes and describe the clinical features and the correct approach to the diagnosis and management of the patient with hyponatremia		SDL OG 13.5 Observe and assist the conduct of a normal vaginal delivery
Batch C	SDL OG 13.5 Observe and assist the conduct of a normal vaginal delivery	SGT SU28.1 Hernias: pathophysiology, clinical features, Investigations & management (Inguinal)	SGD IM 22.5 Enumerate the causes and describe the clinical features and the correct approach to the diagnosis and management of the patient with hyponatremia	
Batch D		SDL OG 13.5 Observe and assist the conduct of a normal vaginal delivery	SGT SU28.1 Hernias:	SGD IM 22.5 Enumerate the causes and describe the clinical features and the correct approach to the diagnosis and management of the patient with hyponatremia
03 PM - 04 PM				
Batch A	SGT FM 9.4, FM 10.1 Drug dependence	SGT ENT RECENT ADVANCES		
Batch B		SGT FM 9.4, FM 10.1 Drug dependence	SGT ENT RECENT ADVANCES	
Batch C			SGT FM 9.4, FM 10.1 Drug dependence	SGT ENT RECENT ADVANCES
Batch D	SGT ENT RECENT ADVANCES			SGT FM 9.4, FM 10.1 Drug dependence
04 PM - 05 PM				
Batch A	SDL FM 2.35 Preservation & Dispatch of Viscera			
Batch B		SDL FM 2.35 Preservation & Dispatch of Viscera		
Batch C			SDL FM 2.35 Preservation & Dispatch of Viscera	
Batch D				SDL FM 2.35 Preservation & Dispatch of Viscera
	9-Jan-2023	10-Jan-2023	11-Jan-2023	12-Jan-2023
	Monday	Tuesday	Wednesday	Thursday
09 AM -10 AM	Clinical Posting	Clinical Posting	Clinical Posting	Clinical Posting
10 AM - 11 AM	Clinical Posting	Clinical Posting	Clinical Posting	Clinical Posting

	11 AM - 12 PM	Clinical Posting	Clinical Posting	Clinical Posting	Clinical Posting
Week-42	12 PM - 01 PM	Lecture CM 9.3 10.1-10.9 PCPNDT act	lecture OG 12.7 Describe and discuss screening, risk factors, management of mother and newborn with HIV.	Lecture SU24.3 Pancreatic disorders excluding pancreatitis and endocrine tumors: investigation and management	Lecture FM 9.6 Asphyxiants
	01 PM - 02 PM			Lunch Break	•
	02 PM - 03 PM				
	Batch A	SGT IM 22.7 Enumerate the causes and describe the clinical and laboratory features and the correct approach to the diagnosis and management of the patient with hypokalemia		SDL OG 17.2 Counsel in a simulated enviroment, care of the breast, importance and technique of breastfeeding	SGT SU28.1 Hernias: pathophysiology, clinical features, Investigations & management (Femoral & other)
	Batch B	SGT SU28.1 Hernias: pathophysiology, clinical features, Investigations & management	SGT IM 22.7 Enumerate the causes and describe the clinical and laboratory features and the correct approach to the diagnosis and		SDL OG 17.2 Counsel in a simulated enviroment, care of the breast, importance and technique of breastfeeding
	Batch C	SDL OG 17.2 Counsel in a simulated enviroment, care of the breast, importance and technique of breastfeeding	SGT SU28.1 Hernias: pathophysiology, clinical features, Investigations & management (Femoral & other)	SGT IM 22.7 Enumerate the causes and describe the clinical and laboratory features and the correct approach to the diagnosis and management of the patient with hypokalemia	
	Batch D		SDL OG 17.2 Counsel in a simulated enviroment, care of the breast, importance and technique of breastfeeding	SGT SU28.1 Hernias: pathophysiology, clinical features, Investigations & management (Femoral & other)	SGT IM 22.7 Enumerate the causes and describe the clinical and laboratory features and the correct approach to the diagnosis and management of the patient with hypokalemia
	03 PM - 04 PM				
	Batch A	FM Revision class			
	Batch B		FM Revision class		
	Batch C			FM Revision class	
	Batch D				FM Revision class
	04 PM - 05 PM				
	Batch A	FM Revision class			
	Batch B		FM Revision class		
	Batch C			FM Revision class	
	Batch D				FM Revision class
		16-Jan-2023	17-Jan-2023	18-Jan-2023	19-Jan-2023
		Monday	Tuesday	Wednesday	Thursday
	09 AM -10 AM	Clinical Posting	Clinical Posting	Clinical Posting	Clinical Posting

Integrate Disease Suverilance Project 19.870nchial Astma metagenetic principles of management Diff Huberologie CTEV 01 PM - 02 PM		10 AM - 11 AM	Clinical Posting	Clinical Posting	Clinical Posting	Clinical Posting
Integrated Disease Surveilance Project 19-82:00:13.9.37.3 (names) Integrate Statume (names) Other Mode (names) Other Mod (names) Other Mode (names) Other Mode		11 AM - 12 PM	_	Clinical Posting	Clinical Posting	Clinical Posting
02 PM - 03 PM SGT IM 24.4 Image: Both A SGT SU26.4 tum SGT SU26.4 tum Image: Both A SGT SU26.4 tum Image: Both B SGT M 24.4 Describe and discuss the atop atop genesis, atop atop	Week-43	12 PM - 01 PM	Integrated Disease	28.19,28.20,31.6,31.7,3	mediastinal diseases: clinical features & principles of	OR 3.2 spine bifida DDH tuberculosis CTEV
Batch A SGT IM 24.4 Describe and discuss the actiopathogenesis, definition of management and rehabilitation of vascular events in the elderly SGT IM 24.4 Describe actiopathogenesis, definition of vascular events in the elderly SGT IM 24.4 Describe and discuss the actiopathogenesis, client care, stabilization, management and rehabilitation of vascular events in the elderly SGT IM 24.4 Describe and discuss the actiopathogenesis, client care, stabilization, management and rehabilitation of vascular events in the elderly SGT IM 24.4 Describe and discuss the actiopathogenesis, client presentation, functional dranges, acute care, stabilization, management and rehabilitation of vascular events in the elderly SGT IM 24.4 Describe and discuss the actiopathogenesis, client presentation, features & management and discuss the actiopathogenesis, client presentation, the elderly SGT IM 24.4 Describe and discuss the actiopathogenesis, client presentation, the elderly discuss the actiopathogenesis, client presentation, the elderly SGT IM 24.4 Describe and discuss the actiopathogenesis, client presentation, the elderly discuss the actiopathogenesis, client presentation, the elderly discuss the actiopathogenesis, client presentation, the elderly discuss the actiopathogenesis, client presentation, the elderly discuss the actiopathogenesis, client present		01 PM - 02 PM			Lunch Break	
Describe and discuss the aetiopathogenesis, chical presentation, identification, functional changes, acute care, stabilization, management and rehabilitation of vacular events in seliopathogenesis, chical presentation, identification, management and rehabilitation of vascular events in seliopathogenesis, chical presentation, arangement and rehabilitation of vascular events in seliopathogenesis, chical presentation, management and rehabilitation of vascular events in the elderlySGT IM 24 A Describe and discuss the andipostensis, chical presentation, management and rehabilitation of vascular events in the elderlySGT IM 24 A Describe and discuss the and discuss the attributed events in the elderlySGT IM 24 A Describe and discuss the and discuss the and discuss the and discuss the attributed events in the elderlySGT IM 24 A Describe and discuss the and discuss the attributed events in the elderlySGT IM 24 A Describe and discus the and discuss the attributed events in the elderlySGT WA DevelopmentGT M 24 Describe and discuss the attributed events in the elderlySGT IM 24 A Describe and discuss the attributed events in the elderlySGT IM 24 A Describe and discuss the attributed events in the elderly </td <td></td> <td>02 PM - 03 PM</td> <td></td> <td></td> <td></td> <td></td>		02 PM - 03 PM				
Batch B SGT SU26 4 tumors of lung: etiology, pathogenesis, clinical faitures, clinical faitures, clinical faitures, science and presentation, identification, functional changes, acute care, stabilization, management and rehabilitation of vascular events in the elderly SGT IM 24.4 Describe and idicuss the aetiopathogenesis, clinical faitures, stabilization, management and rehabilitation of vascular events in the elderly Batch C SGT SU26 4 tumors of lung: etiology, pathogenesis, clinical features & management and rehabilitation of vascular events in the elderly SGT IM 24.4 Describe and idicuss the aetiopathogenesis, clinical features & management and rehabilitation of vascular events in the elderly Batch D SGT SU26 4 tumors of lung: etiology, pathogenesis, clinical features & management and rehabilitation of vascular events in the elderly SGT IM 24.4 Describe and discuss the aetiopathogenesis, clinical presentation, identification, functional changes, acute care, stabilization, management and rehabilitation of vascular events in the elderly SGT IM 24.4 Describe and discuss the aetiopathogenesis clinical presentation clinical presentation rehabilitation of vascular events in elderly 03 PM - 04 PM Ortho Revision class Ortho Revision class Batch B Orth		Batch A	Describe and discuss the aetiopathogenesis, clinical presentation, identification, functional changes, acute care, stabilization, management and rehabilitation of vascular events in			SGT SU26.4 tumors of lung: etiology, pathogenesis, clinical features & management
Image: State of the second sta		Batch B	SGT SU26.4 tumors of lung: etiology, pathogenesis, clinical features &	and discuss the aetiopathogenesis, clinical presentation, identification, functional changes, acute care, stabilization, management and rehabilitation of vascular		
Image: Section of the section of th		Batch C		lung: etiology, pathogenesis, clinical	and discuss the aetiopathogenesis, clinical presentation, identification, functional changes, acute care, stabilization, management and rehabilitation of vascular events in the	
Image: series of the series		Batch D			lung: etiology, pathogenesis, clinical	aetiopathogenesis, clinical presentation, identification, functional changes, acute care, stabilization, management and rehabilitation of vascular events in the
And the second		03 PM - 04 PM				
A Batch CA Batch COrtho Revision classBatch DBatch DImage: Comparison classOrtho Revision class04 PM - 05 PMImage: Comparison classImage: Comparison classImage: Comparison classBatch AOrtho Revision classImage: Comparison classImage: Comparison classBatch BImage: Comparison classImage: Comparison classImage: Comparison classBatch CImage: Comparison classImage: Comparison classImage: Comparison class		Batch A	Ortho Revision class			
A ControlA Control		Batch B		Ortho Revision class		
Image: Constraint of the sector of the sec		Batch C			Ortho Revision class	
A control cont		Batch D				Ortho Revision class
Batch B Ortho Revision class Batch C Ortho Revision class		04 PM - 05 PM				
Batch C Ortho Revision class		Batch A	Ortho Revision class			
		Batch B		Ortho Revision class		
Batch D Ortho Revision cla		Batch C			Ortho Revision class	
		Batch D		<u> </u>		Ortho Revision class

		Γ			
		23-Jan-2023	24-Jan-2023	25-Jan-2023	26-Jan-2023
		Monday	Tuesday	Wednesday	Thursday
	09 AM -10 AM	Clinical Posting	Clinical Posting	Clinical Posting	Clinical Posting
	10 AM - 11 AM	Clinical Posting	Clinical Posting	Clinical Posting	Clinical Posting
	11 AM - 12 PM	_	-		
		Clinical Posting	Clinical Posting	Clinical Posting	Clinical Posting
Week-44	12 PM - 01 PM	Lecture CM 9.3 10.1-10.9 PCPNDT act	lecture OG12.8 describe the mechanism, prophylaxis, fetal complications,diagnosis and management of identification in pregnancy		
	01 PM - 02 PM			Lunch Break	
	02 PM - 03 PM				
	Batch A	SGT IM 24.8 Describe and discuss the aetiopathogenesis, clinical presentation, identification, functional changes, acute care, stabilization, management and rehabilitation of osteoporosis in the elderly			
	Batch B		SGT IM 24.8 Describe and discuss the aetiopathogenesis, clinical presentation, identification, functional changes, acute care, stabilization, management and rehabilitation of osteoporosis in the elderly		
	Batch C			SGT IM 24.8 Describe and discuss the aetiopathogenesis, clinical presentation, identification, functional changes, acute care, stabilization, management and rehabilitation of osteoporosis in the elderly	
	Batch D				SGT IM 24.8 Describe and discuss the aetiopathogenesis, clinical presentation, identification, functional changes, acute care, stabilization, management and rehabilitation of osteoporosis in the elderly
	03 PM - 04 PM				
	Batch A				
	Batch B				
	Batch C				

	Datah D	1	I	r	1
	Batch D				
	04 PM - 05 PM				
	Batch A				
	Batch B				
	Batch C				
	Batch D				
			ersity Examination from 1	-	
		30-Jan-2023	31-Jan-2023	1-Feb-2023	2-Feb-2023
		Monday	Tuesday	Wednesday	Thursday
	09 AM -10 AM	Clinical Posting	Clinical Posting	Clinical Posting	Clinical Posting
	10 AM - 11 AM	Clinical Posting	Clinical Posting	Clinical Posting	Clinical Posting
	11 AM - 12 PM	Clinical Posting	Clinical Posting	Clinical Posting	Clinical Posting
Week-45	12 PM - 01 PM	CM 9.3 10.1-10.9 PCPNDT act	lecture-PE- 34.1,34.2,34.3,34.4,34.5 ,34.7,34.8,34.9,34.10,34 .11,34.12,34.13- Tuberculosis		
	01 PM - 02 PM			Lunch Break	
	02 PM - 03 PM				
	Batch A	SGT IM 24.8 Describe and discuss the aetiopathogenesis, clinical presentation, identification, functional changes, acute care, stabilization, management and rehabilitation of osteoporosis in the elderly			
	Batch B		SGT IM 24.8 Describe and discuss the aetiopathogenesis, clinical presentation, identification, functional changes, acute care, stabilization, management and rehabilitation of osteoporosis in the elderly		
	Batch C			SGT IM 24.8 Describe and discuss the aetiopathogenesis, clinical presentation, identification, functional changes, acute care, stabilization, management and rehabilitation of osteoporosis in the elderly	

Batch D		SGT IM 24.8 Describe and discuss the aetiopathogenesis, clinical presentation, identification, functional changes, acute care, stabilization, management and rehabilitation of osteoporosis in the elderly
03 PM - 04 PM		cideity
Batch A		
Batch B		
Batch C		
Batch D		
04 PM - 05 PM		
Batch A		
Batch B		
Batch C		
Batch D		
 -		

Image: section of the section of th
Image: section of the section of th
Image: section of the section of th
Image: state of the state of
Image: state s
Image: state s
Image: set of the
Image: second
Image: set of the
Image: Section of the section of th
Image: state stat
Image: state of the state
Image: state stat
Image: state in the state
Image: select

Image: section of the section of th
Image: section of the section of th
Image: section of the section of th
Image: state of the state of
Image: state s
Image: state s
Image: set of the
Image: second
Image: set of the
Image: Section of the section of th
Image: state stat
Image: state of the state
Image: state stat
Image: state in the state
Image: select

Image: section of the section of th
Image: section of the section of th
Image: section of the section of th
Image: state of the state of
Image: state s
Image: state s
Image: set of the
Image: second
Image: set of the
Image: Section of the section of th
Image: state stat
Image: state of the state
Image: state stat
Image: state in the state
Image: select

Image: section of the section of th
Image: section of the section of th
Image: section of the section of th
Image: state of the state of
Image: state s
Image: state s
Image: set of the
Image: second
Image: set of the
Image: Section of the section of th
Image: state stat
Image: state of the state
Image: state stat
Image: state in the state
Image: select

Image: section of the section of th
Image: section of the section of th
Image: section of the section of th
Image: state of the state of
Image: state s
Image: state s
Image: set of the
Image: second
Image: set of the
Image: Section of the section of th
Image: state stat
Image: state of the state
Image: state stat
Image: state in the state
Image: select

Image: section of the section of th
Image: section of the section of th
Image: section of the section of th
Image: state of the state of
Image: state s
Image: state s
Image: set of the
Image: second
Image: set of the
Image: Section of the section of th
Image: state stat
Image: state of the state
Image: state stat
Image: state in the state
Image: select

Image: section of the section of th
Image: section of the section of th
Image: section of the section of th
Image: state of the state of
Image: state s
Image: state s
Image: set of the
Image: second
Image: set of the
Image: Section of the section of th
Image: state stat
Image: state of the state
Image: state stat
Image: state in the state
Image: select

Image: section of the section of th
Image: section of the section of th
Image: section of the section of th
Image: state of the state of
Image: state s
Image: state s
Image: set of the
Image: second
Image: set of the
Image: Section of the section of th
Image: state stat
Image: state of the state
Image: state stat
Image: state in the state
Image: select

Image: section of the section of th
Image: section of the section of th
Image: section of the section of th
Image: state of the state of
Image: state s
Image: state s
Image: set of the
Image: second
Image: set of the
Image: Section of the section of th
Image: state stat
Image: state of the state
Image: state stat
Image: state in the state
Image: select

Image: section of the section of th
Image: section of the section of th
Image: section of the section of th
Image: state of the state of
Image: state s
Image: state s
Image: set of the
Image: second
Image: set of the
Image: Section of the section of th
Image: state stat
Image: state of the state
Image: state stat
Image: state in the state
Image: select

Image: section of the section of th
Image: section of the section of th
Image: section of the section of th
Image: state of the state of
Image: state s
Image: state s
Image: set of the
Image: second
Image: set of the
Image: Section of the section of th
Image: state stat
Image: state of the state
Image: state stat
Image: state in the state
Image: select

Image: section of the section of th
Image: section of the section of th
Image: section of the section of th
Image: state of the state of
Image: state s
Image: state s
Image: set of the
Image: second
Image: set of the
Image: Section of the section of th
Image: state stat
Image: state of the state
Image: state stat
Image: state in the state
Image: select

Image: section of the section of th
Image: section of the section of th
Image: section of the section of th
Image: state of the state of
Image: state s
Image: state s
Image: set of the
Image: second
Image: set of the
Image: Section of the section of th
Image: state stat
Image: state of the state
Image: state stat
Image: state in the state
Image: select

Image: section of the section of th
Image: section of the section of th
Image: section of the section of th
Image: state of the state of
Image: state s
Image: state s
Image: set of the
Image: second
Image: set of the
Image: Section of the section of th
Image: state stat
Image: state of the state
Image: state stat
Image: state in the state
Image: select

Image: section of the section of th
Image: section of the section of th
Image: section of the section of th
Image: state of the state of
Image: state s
Image: state s
Image: set of the
Image: second
Image: set of the
Image: Section of the section of th
Image: state stat
Image: state of the state
Image: state stat
Image: state in the state
Image: select

Image: section of the section of th
Image: section of the section of th
Image: section of the section of th
Image: state of the state of
Image: state s
Image: state s
Image: set of the
Image: second
Image: set of the
Image: Section of the section of th
Image: state stat
Image: state of the state
Image: state stat
Image: state in the state
Image: select

Image: section of the section of th
Image: section of the section of th
Image: section of the section of th
Image: state of the state of
Image: state s
Image: state s
Image: set of the
Image: second
Image: set of the
Image: Section of the section of th
Image: state stat
Image: state of the state
Image: state stat
Image: state in the state
Image: select

Image: section of the section of th
Image: section of the section of th
Image: section of the section of th
Image: state of the state of
Image: state s
Image: state s
Image: set of the
Image: second
Image: set of the
Image: Section of the section of th
Image: state stat
Image: state of the state
Image: state stat
Image: state in the state
Image: select

Image: section of the section of th
Image: section of the section of th
Image: section of the section of th
Image: state of the state of
Image: state s
Image: state s
Image: set of the
Image: second
Image: set of the
Image: Section of the section of th
Image: state stat
Image: state of the state
Image: state stat
Image: state in the state
Image: select

Image: section of the section of th
Image: section of the section of th
Image: section of the section of th
Image: state of the state of
Image: state s
Image: state s
Image: set of the
Image: second
Image: set of the
Image: Section of the section of th
Image: state stat
Image: state of the state
Image: state stat
Image: state in the state
Image: select

18-Feb-22	19-Feb-22		
Friday	Saturday		
Clinical Posting	Clinical Posting		
Clinical Posting	Clinical Posting		
Clinical Posting	Clinical Posting		
OPHTAHL DL- 1.1	SDL ENT consent		
Physiology of vision			
Lecture IM 1.5 Describe ,discuss and			
differentiate the			
processes involved in R Vs L heart failure,			
systolic vs diastolic failure			
laiure			

	1	1
LEC EN 4.52		
DISEASES OF		
ESOPHAGUS		
Psych Lec -PS1.2		
Doctor patient		
relationship		
relationip		

	1

25-Feb-22	26-Feb-22				
Friday	Saturday				
Clinical Posting	Clinical Posting				
Clinical Posting	Clinical Posting				
Clinical Posting	Clinical Posting				
OPH LEC-1.4	SDL ENT national				
Enumerate the indications and	programme				
indications and describe the principles of refractive surgery					
or refractive surgery					
		1			
Lecture CT Define			<u> </u>	<u> </u>	
bronchopulmonary					
bronchopulmonary segments and its clinical significance					

LEC EN 1.1				
ANATOMY OF EXTERNALA &				
MIDDLE EAR				
Devilor DS21 DS22				
Psy Lec- PS2.1, PS2.2 Mental health				
Meritarneatti				
4-Mar-22	5-Mar-22			
Friday	Saturday			
		l .		

Clinical Posting	Clinical Posting		
Clinical Posting	Clinical Posting		
Clinical Posting	Clinical Posting		
OPHTAHL DL-1.5 Define, enumerate the types and the mechanism by which strabismus leads to amblyopia	SDL ENT radio chemotherapy		
			
Lecture IM 1.21 Describe and discuss and identify the clinical features of acute and			
subacute endocarditis, echocardiographic findings, blood culture and sensitivity and therapyLecture			

LEC EN 1.1			1	
ANATOMY OF INNER				
EAR & PHYSIOLOGY				
OF HEARING				
Psy Lec-PS2.3, PS2.4, PS2.5 Mental health				
PS2.5 Mental health				
	———————————————————————————————————————			
11-Mar-22 12-Mar-22	2			
Friday Saturday		L	1	
Clinical Posting Clinica				
	I Posting			

Clinical Posting	Clinical Posting		
OPHTAHL DL-2.1 anatomy and physiology of lid	SDL ENT cochlear implant		
physiology of lid			
Lecture IM 2.1 Discuss			
and describe the epidemiology, antecedents and risk			
antecedents and risk factors for atherosclerosis and			
ischemic heart disease			

LEC EN 1.1	•			
ANATOMY &				
PHYSIOLOGY OF				
NOSE				
			1	

Psy Lec- PS3.1	l		
Psy Lec- PS3.1 Introduction to Psychiatry			
r oyonica y			
18-Mar-22	19-Mar-22		
Friday	Saturday		
Holiday	Clinical Posting		
	Clinical Posting		
	Clinical Posting		
	SDL ENT speech therapy		
Holiday			
	I		

	1				
25-Mar-22	26-Mar-22				
Friday	Saturday				
Clinical Posting	Holiday				
Clinical Posting					
Clinical Posting					
OPHTHAL- DL-2.1 anatomy and physiology of lacrimal apperatus					
physiology of lacrimal					
	Lunch br	eak			
L	1		<u> </u>	1	<u> </u>

Lecture CT Define bronchopulmonary segments and its clinical significance			
sogmonts and its			
LEC EN 1.1			
ANATOMY OF			
LARYNX &			
PHYSIOLOGY OF			
PHONATION			

Psy Lec- PS3.2, PS3.6,	
Psy Lec- PS3.2, PS3.6, PS3.12 Inroduction to Psychiatry	

1-Apr-22	2-Apr-22		
Friday	Saturday		
Clinical Posting	Holiday		
Clinical Posting			
Clinical Posting			
OPHTAHL DL- 2.7 Classify the various types of orbital tumours. Differentiate the symptoms and signs of the presentation of various types of ocular tumours			
Lecture IM 4.7 Discuss and describe the pathophysiology and manifestations of the sepsis syndrome			

	, ,		1	
EC EN 1.1				
NATOMY OF SOPHAGUS &				
HYSIOLOGY OF EGLUTITION				
EGLOTHION				
Psy Lec- PS3.10				
Introduction to Psychiatry				

8-Apr-22	9-Apr-22			
Friday	Saturday			
Clinical Posting	Clinical Posting			
Clinical Posting	Clinical Posting			
Clinical Posting	Clinical Posting			
OPHTAHL DL- 2.8 List the investigations helpful in diagnosis of orbital tumors. Enumerate the indications for appropriate referral	OG LECTURE 23.1 - Describe and discuss the physiology of puberty, features of abnormal puberty, common problems and their management.			
	-		<u> </u>	
Lecture IM 5.6 Describe and discuss the pathophysiology, clinical evolution and complications of cirrhosis and portal hypertension including ascites, spontaneous bacterial peritonitis, hepatorenal syndrome and hepatic encephalopathy				

LEC EN 4.3 4.1			
OSTALGIA & ASOM			
Psy. Integrated			
teaching: General			
Medicine PS3.7, PS3.8			
Psy Integrated teaching: General Medicine PS3.7, PS3.8 Introduction to psychiatry			
psychiatry			

15-Apr-22	16-Apr-22			
Friday	Saturday			
Holiday	Clinical Posting			
	Clinical Posting			
	Clinical Posting			
	OG Lecture - 24.1 Define, classify and discuss abnormla uterine bleeding, it's etiology, clinical features, investigations, diagnosis and management.			
Holiday				
		<u> </u>	<u> </u>	

	-		
- -			
22-Apr-22	23-Apr-22		
Friday	Saturday		
Clinical Posting	Clinical Posting		
Clinical Posting	Clinical Posting		
Clinical Posting	Clinical Posting		
OPHTHAL- DL-3.4 Describe the aetiology, pathophysiology, ocular features, differential diagnosis of trachoma.	OG Lecture - 26.1 Describe and discuss the etiopathogenesis, clinical features, investigations and complications on health and fertility and management of endometriosis and adenomyosis.		

Lecture CT Describe first line anti-			
tuberculous drugs. Describe mechanism of			
action, dose, adverse drug reactions of first line anti-tuberculous drugs			
drugs			

LEC EN 4.1 4.2			
DISEASE OF EXTERNAL EAR			
Psy Lec- PS4.1, PS4.4.			
Psy Lec- PS4.1, PS4.4, PS4.6, PS4.7 Substance use			
disorders			

29-Apr-22	30-Apr-22		
Friday	Saturday		
Clinical Posting	Clinical Posting	 	
Clinical Posting	Clinical Posting		
Clinical Posting	Clinical Posting		
	-		

OPHTAHL DL-3.4 , Describe the complications and management of trachoma.	OG Lecture 29.1 - Describe and discuss the etiology, pathology, clinical features, differential diagnosis, investigations, principles of management, complications of fibroid uterus.		
Lecture CT Define			
miliary tuberculosis. Describe clinical features and management of miliary tuberculosis			

LEC EN 4.7 4.12 4.1			
TUBOTYMPANIC			
CSOM			
Psy Integrated			
Psy Integrated teaching: General Medicine Alcohol and substance use disorders			
substance use			
aisorders			

	_
·	
20-May-22 21-May-22 21-May-22	
Friday Saturday	
Clinical Posting Clinical Posting	
Clinical Posting Clinical Posting	
Clinical Posting Clinical Posting	
OPHTAHL DL-3.6 OG Lecture 29.1 - Describe the aetiology, pathophysiology, ocular features, differential diagnosis, investigations, principles of management, complications of fibroid uterus. Image: Complexity of the second	

Lecture IM 8.7Describe and discuss the clinical manifestations of the various aetiologies of			
various actiologies of secondary causes of hypertension			
LEC EN 4.8 4.12 4.1 4.18 ATTICOANTRAL CSOM			
Psy Lec- PS5.1, PS5.3, PS5.5, PS5.6			
Psychotic Disorders			

27-May-22	28-May-22		
Friday	Saturday		
Clinical Posting	Clinical Posting		
Clinical Posting	Clinical Posting		
Clinical Posting	Clinical Posting		
OPHTAHL DL-4.1 Anatomy of cornea	AETCOM SGT FM 2.32 Demonstrate ability to exchange information by verbal, or nonverbal communication to the peers, family members, law enforcing agency and judiciary		
Lecture IM 8.8 Describe, discuss and identify target organ damage due to hypertension			

LEC EN 4.12			
DEAFNESS			
Psy Lec- PS6.1, PS6.4, PS6.6, PS6.7 Depression			
PS6.6, PS6.7 Depression			
Depression			

	I	I	l	,
•				
3-Jun-22	4-Jun-22			
Friday	Saturday			
Clinical Posting	Clinical Posting			
Clinical Posting	Clinical Posting			
Clinical Posting	Clinical Posting			
OPHTAHL DL-4.1,				
Physiology of Cornea				
				
Lecture IM 9.12 Describe, develop a				
diagnostic plan to determine the aetiology				
of anemia 9.18				
Describe the precautions required				
necessary when performing a blood				
transfusion				
LEC EN 4.12 4.13				
OTOSCLEROSIS				
	l			

Psy Lec- PS7.1, PS7.4,	
PS7.6, PS7.7 Bipolar Disorder	
10-Jun-22 11-Jun-22	
Friday Saturday	
Clinical Posting Clinical Posting	
Clinical Posting Clinical Posting	
Clinical Posting Clinical Posting Clinical Posting Clinical Posting	
Clinical Posting Clinical Posting	
Clinical Posting Clinical Posting Clinical Posting Clinical Posting OPHTHAL-IS 4.1, Clinical Posting	
Clinical Posting Clinical Posting Clinical Posting Clinical Posting OPHTHAL-IS 4.1, Enumerate, describe and discuss viral Image: Clinical Posting	
Clinical Posting Clinical Posting Clinical Posting Clinical Posting OPHTHAL-IS 4.1, Enumerate, describe and discuss viral Image: Clinical Posting	
Clinical Posting Clinical Posting Clinical Posting Clinical Posting OPHTHAL-IS 4.1, Enumerate, describe and discuss viral Image: Clinical Posting	
Clinical Posting Clinical Posting Clinical Posting Clinical Posting OPHTHAL-IS 4.1, Enumerate, describe and discuss viral Image: Clinical Posting	
Clinical Posting Clinical Posting Clinical Posting Clinical Posting Clinical Posting Image: Clinical Posting OPHTHAL-IS 4.1, Enumerate, describe and discuss viral keratitis Image: Clinical Posting Image: Clinical Posting Image: Clinical Posting Image: Clinical Posting Image: Clinical Posting Image: Clinical Posting Image: Clinical Posting Image: Clinical Posting Image: Clinical Posting Image: Clinical Posting Image: Clinical Posting Image: Clinical Posting Image: Clinical Posting Image: Clinical Posting Image: Clinical Posting Image: Clinical Posting Image: Clinical Posting Image: Clinical Posting Image: Clinical Posting Image: Clinical Posting Image: Clinical Posting Image: Clinical Posting Image: Clinical Posting Image: Clinical Posting Image: Clinical Posting Image: Clinical Posting Image: Clinical Posting Image: Clinical Posting Image: Clinical Posting Image: Clinical Posting Image: Clinical Posting Image: Clinical Posting Image: Clinical Posting Image: Clinical Posting Image: Clinical Posting Image: Clinical Posting Image: Clinical Posting Image: Clinical Posting Image: Clinical Posting <th></th>	
Clinical Posting Clinical Posting Clinical Posting Clinical Posting Clinical Posting Image: Clinical Posting OPHTHAL-IS 4.1, Enumerate, describe and discuss viral keratitis Image: Clinical Posting Image: Clinical Posting Image: Clinical Posting Image: Clinical Posting Image: Clinical Posting Image: Clinical Posting Image: Clinical Posting Image: Clinical Posting Image: Clinical Posting Image: Clinical Posting Image: Clinical Posting Image: Clinical Posting Image: Clinical Posting Image: Clinical Posting Image: Clinical Posting Image: Clinical Posting Image: Clinical Posting Image: Clinical Posting Image: Clinical Posting Image: Clinical Posting Image: Clinical Posting Image: Clinical Posting Image: Clinical Posting Image: Clinical Posting Image: Clinical Posting Image: Clinical Posting Image: Clinical Posting Image: Clinical Posting Image: Clinical Posting Image: Clinical Posting Image: Clinical Posting Image: Clinical Posting Image: Clinical Posting Image: Clinical Posting Image: Clinical Posting Image: Clinical Posting Image: Clinical Posting Image: Clinical Posting Image: Clinical Posting <td></td>	
Clinical Posting Clinical Posting Clinical Posting Clinical Posting Clinical Posting Image: Clinical Posting OPHTHAL-IS 4.1, Enumerate, describe and discuss viral keratitis Image: Clinical Posting Image: Clinical Posting Image: Clinical Posting Image: Clinical Posting Image: Clinical Posting Image: Clinical Posting Image: Clinical Posting Image: Clinical Posting Image: Clinical Posting Image: Clinical Posting Image: Clinical Posting Image: Clinical Posting Image: Clinical Posting Image: Clinical Posting Image: Clinical Posting Image: Clinical Posting Image: Clinical Posting Image: Clinical Posting Image: Clinical Posting Image: Clinical Posting Image: Clinical Posting Image: Clinical Posting Image: Clinical Posting Image: Clinical Posting Image: Clinical Posting Image: Clinical Posting Image: Clinical Posting Image: Clinical Posting Image: Clinical Posting Image: Clinical Posting Image: Clinical Posting Image: Clinical Posting Image: Clinical Posting Image: Clinical Posting Image: Clinical Posting Image: Clinical Posting Image: Clinical Posting Image: Clinical Posting Image: Clinical Posting <td></td>	
Clinical Posting Clinical Posting Clinical Posting OPHTHAL-IS 4.1, Clinical Posting Image: Clinical Posting Image: Clinical Posting OPHTHAL-IS 4.1, Enumerate, describe Image: Clinical Posting Image: Clinical Posting Image: Clinical Posting OPHTHAL-IS 4.1, Enumerate, describe Image: Clinical Posting Image: Clinical Posting	
Clinical Posting Clinical Posting Clinical Posting Clinical Posting Clinical Posting Image: Clinical Posting OPHTHAL-IS 4.1, Enumerate, describe and discuss viral keratitis Image: Clinical Posting Image: Clinical Posting Image: Clinical Posting Image: Clinical Posting Image: Clinical Posting Image: Clinical Posting Image: Clinical Posting Image: Clinical Posting Image: Clinical Posting Image: Clinical Posting Image: Clinical Posting Image: Clinical Posting Image: Clinical Posting Image: Clinical Posting Image: Clinical Posting Image: Clinical Posting Image: Clinical Posting Image: Clinical Posting Image: Clinical Posting Image: Clinical Posting Image: Clinical Posting Image: Clinical Posting Image: Clinical Posting Image: Clinical Posting Image: Clinical Posting Image: Clinical Posting Image: Clinical Posting Image: Clinical Posting Image: Clinical Posting Image: Clinical Posting Image: Clinical Posting Image: Clinical Posting Image: Clinical Posting Image: Clinical Posting Image: Clinical Posting Image: Clinical Posting Image: Clinical Posting Image: Clinical Posting Image: Clinical Posting <th></th>	
Clinical Posting Clinical Posting Clinical Posting OPHTHAL-IS 4.1, Clinical Posting Image: Clinical Posting Image: Clinical Posting OPHTHAL-IS 4.1, Enumerate, describe and discuss viral keratitis Image: Clinical Posting Image: Clinical Posting Image: Clinical Posting Image: Clinical Posting Image: Clinical Posting Image: Clinical Posting Image: Clinical Posting Image: Clinical Posting Image: Clinical Posting Image: Clinical Posting Image: Clinical Posting Image: Clinical Posting Image: Clinical Posting Lecture CT Define extra pulmonary tuberculosis. Describe etiology, clinical fetures, diagnosis and management of tuberculouss Image: Clinical Posting Image: Clinical Posting Image: Clinical Posting	
Clinical Posting Clinical Posting Clinical Posting OPHTHAL-IS 4.1, Clinical Posting Image: Clinical Posting Image: Clinical Posting OPHTHAL-IS 4.1, Enumerate, describe and discuss viral keratitis Image: Clinical Posting Image: Clinical Posting Image: Clinical Posting Image: Clinical Posting Image: Clinical Posting Image: Clinical Posting Image: Clinical Posting Image: Clinical Posting Image: Clinical Posting Image: Clinical Posting Image: Clinical Posting Image: Clinical Posting Image: Clinical Posting Lecture CT Define extra pulmonary tuberculosis. Describe etiology, clinical fetures, diagnosis and management of tuberculouss Image: Clinical Posting Image: Clinical Posting Image: Clinical Posting	

LEC EN 4.18 FASCIAL NERVE PARALYSIS			
Psy Assesment & Feedback First Internal			
Feedback First Internal assesment			
	l		

17-Jun-2022	18-Jun-2022		
Friday	Saturday		
Clinical Posting	Clinical Posting		
Clinical Posting	Clinical Posting		
Clinical Posting	Clinical Posting		
OPHTHAL IS-4.1	AETCOM SGT		
Enumerate, describe	FM 2.4 Describe		
and discuss bacterial keratitis	salient features		
	of the Organ		
	Transplantation and The Human		
	Organ		
	Transplant		
	(Amendment)		
	Act 2011 and discuss ethical		
	issues regarding		
	organ donation.		
	-		
Lecture IM 10.1 Define,			
describe and differentiate between			
acute and chronic renal			
failure			

	1			
LEC EN 4.22 4.23 4.24				
3.2 DNS				
Psy Lec- PS8.1, PS8.4,				
Psy Lec- PS8.1, PS8.4, PS8.6, PS8.7 Anxiety disorders				
disorders				
8-Jul-2022	9-Jul-2022			
Friday	Saturday			
Clinical Posting	Clinical Posting			
Clinical Posting	Clinical Posting			
Clinical Posting	Clinical Posting			
OPHTHAL IS 4.3 Enumerate the causes				
of corneal edema				
I	1	1	1	1

Lecture IM 10.25	1			
Lecture IM 10.25 Identify and describe the priorities in the management of ARF including diet, volume management, alteration in doses of drugs, monitoring and indications for dialysis				
the priorities in the				
including diet, volume				
management,				
drugs, monitoring and				
indications for dialysis				
LEC EN 4.22 4.25 3.2				
NASAL POLYPS				
Psy Lec- PS8.1, PS8.4, PS8.6, PS8.7 OCD				
P50.0, P50.7 UCD				
		1		

15-Jul-2022	16-Jul-2022		
Friday	Saturday		
Clinical Posting	Clinical Posting		
Clinical Posting	Clinical Posting		
Clinical Posting	Clinical Posting		
OPHTAHL DL- 4.6, Enumerate the indications and the types of keratoplasty			
Lecture IM 10.26 Describe and discuss supportive therapy in CKD including diet, anti hypertensives, glycemic therapy, dyslipidemia, anemia, hyperkalemia,			
hyperphosphatemia and secondary hyperparathyroidism			
LEC EN 4.22 4.27 4.28 ALLERGIC & VASOMOTOR RHINITIS			

Psy Lec- PS9.1, PS9.4,	1	[
PS9.6, PS9.7 Stress				
related disorders				
22-Jul-2022	23-Jul-2022			
Friday	Saturday			
Clinical Posting	Clinical Posting			
Clinical Posting	Clinical Posting			
Clinical Posting	Clinical Posting			
OPHTAHL DL-4.9				
Describe and discuss				
the importance and protocols involved in				
eye donation and eye				
banking.				
Lecture CT Describe recent guidelines for				
management of drug				
resistance tuberculosis under NTEP				
]			

	-	 	
LEC EN 4.30 EPISTAXIS			
Psy Lec- PS11.1, PS11.4, PS11.6, PS11. 7 Personality disorders			
29-Jul-2022	30-Jul-2022	 	
Friday	Saturday		
Clinical Posting	Clinical Posting		
Clinical Posting	Clinical Posting		
Clinical Posting	Clinical Posting		

OPHTAHL DL-5.1, Define, enumerate and describe the aetiology, associated systemic conditions, clinical features complications indications for referral and management of episcleritis	SDL-Common surgical problems-PE 20.20		
Lecture CT Describe etiology, risk factors, clinical features and management of bronchial asthma			
LEC EN 4.30 4.32 ANGIOFIBROMA			

			1	· · · · · · · · · · · · · · · · · · ·
Psy Lec- PS13.1, PS13.4, PS13.6, PS13.				
7 Psychosexual and Gender Identity				
disorders (Psychosexual				
Disorders)				
	L			
5-Aug-2022	6-Aug-2022			
Friday	Saturday	 		
Clinical Posting	Clinical Posting			
Clinical Posting	Clinical Posting			
Clinical Posting	Clinical Posting			
OPHTAHL DL- 6.1 Anatomy of uvea	AETCOM SDL FM 4.4 Describe			
	the Indian			
	Medical Register			
	1			
	1			

Lecture CT Define			
COPD, Enumerate			
signs and symptoms. and management of COPD			
COPD			
LEC EN 4.22 4.33			
ACUTE & CHRONIC			
SINUSITIS			
Psv Lec- PS13 1			
Psy Lec- PS13.1, PS13.4, PS13.6, PS13.			
7 Psychosexual and Gender Identity			
7 Psychosexual and Gender Identity disorders (Gender Identity Disorders)			
identity Disorders)			

12-Aug-2022	13-Aug-2022				
Friday	Saturday				
Clinical Posting					
-	Clinical Posting				
Clinical Posting	Clinical Posting				
Clinical Posting	Clinical Posting				
OPHTAHL DL- 6.5, Anatomy of angle					
Lecture IM 11.18					
Describe and discuss the pharmacology,					
indications, adverse					
reactions and interactions of drugs					
used in the prevention and treatment of target					
organ damage and					
complications of Type II Diabetes including					
neuropathy, nephropathy,					
retinopathy,					
hypertension, dyslipidemia and					
cardiovascular disease					
LEC EN 4.38	1				
DYSPHAGIA					
	•	•	-	•	

	I		
	-		
Psy Lec- PS14.1, PS14.3, PS14.5, PS14.			
6 Emotional &			
Behavioral problems in Child and Adolescence (ADHD, ODD, CD)			
19-Aug-2022	20-Aug-2022	 	
Friday	Saturday		
Holiday	Clinical Posting		
	Clinical Posting		
	Clinical Posting		
Hellole.			
Holiday			

		 r	r	
	1			
00 4	07 4			
26-Aug-2022	27-Aug-2022			
Friday	Saturday			
Clinical Posting	Clinical Posting			
Clinical Posting	Clinical Posting			
Clinical Posting	Clinical Posting			

			1	
OPHTAHL DL 6.7- Aqueous humor dynamics	SDL-Oxygen therapy- various methods of administration of oxygen PE 27.10			
Lecture IM 12.2			<u> </u>	
Describe and discuss				
the genetic basis of some forms of thyroid dysfunction 12.4 Describe and discuss the principles of radio				
iodine uptake in the diagnosis of thyroid disorders				
LEC EN 4.38 4.39 ACUTE & CHRONIC TONSILLITIS				
1 ONGILLI 10				
	I	l	[

	I		
Psy Lec- PS14.1,			
PS14.3, PS14.5, PS14. 6 Other specific			
6 Other specific childhood psychiatric disorders (enuresis)			
disorders (enuresis)			
2-Sep-2022	3-Sep-2022		
Friday	Saturday		
Clinical Posting	Clinical Posting		
Clinical Posting	Clinical Posting		
Clinical Posting	Clinical Posting	 	
OPHTHAL DL- 6.7 classification of			
classification of glaucoma, gonioscopy			
L	1		

Lecture CT Describe clinical features.			
etiology and			
management of			
etiology and management of community acquired pneumonia			
pricamonia			
LEC EN 4.42 4.43 4.44			
LARYNGITIS &			
BENIGN VOCAL CORD LESIONS			
CORD LESIONS			

Psy Lec- PS16.1, PS16.2, PS16.3, PS16.			
5 Psychiatric disorders in elderly			
9-Sep-2022	10-Sep-2022		
Friday	Saturday		
Clinical Posting			
Clinical Posting Clinical Posting			
OPHTHAL DL-7.1 Anatomy of lens	SDL-Connective tissue diseases 22.1- 22.3		
Lecture IM 13.5 Describe the common			

issues encountered in patients at the end of life and principles of management			
managoment			
LEC EN 4.42 4.44 VOCAL CORD			
PARALYSIS			
	I I		

Pay Loo PS17.1				
Psy Lec- PS17.1, PS17.2, PS17.3				
Psychiatric emergency				
•				
16-Sep-2022	17-Sep-2022			
16-Sep-2022 Friday	17-Sep-2022 Saturday			
Friday				
Friday Clinical Posting				
Friday				
Friday Clinical Posting Clinical Posting				
Friday Clinical Posting Clinical Posting Clinical Posting				
Friday Clinical Posting Clinical Posting Clinical Posting OPHTAHL DL-7.2,				
Friday Clinical Posting Clinical Posting Clinical Posting				
Friday Clinical Posting Clinical Posting Clinical Posting OPHTAHL DL-7.2,				
Friday Clinical Posting Clinical Posting Clinical Posting OPHTAHL DL-7.2,				
Friday Clinical Posting Clinical Posting Clinical Posting OPHTAHL DL-7.2,				
Friday Clinical Posting Clinical Posting Clinical Posting OPHTAHL DL-7.2,				
Friday Clinical Posting Clinical Posting Clinical Posting OPHTAHL DL-7.2,				
Friday Clinical Posting Clinical Posting Clinical Posting OPHTAHL DL-7.2, Physiology of Cataract				
Friday Clinical Posting Clinical Posting Clinical Posting OPHTAHL DL-7.2, Physiology of Cataract				
Friday Clinical Posting Clinical Posting Clinical Posting OPHTAHL DL-7.2, Physiology of Cataract				
Friday Clinical Posting Clinical Posting Clinical Posting OPHTAHL DL-7.2, Physiology of Cataract				
Friday Clinical Posting Clinical Posting Clinical Posting OPHTAHL DL-7.2, Physiology of Cataract				
Friday Clinical Posting Clinical Posting Clinical Posting OPHTAHL DL-7.2, Physiology of Cataract				
Friday Clinical Posting Clinical Posting Clinical Posting OPHTAHL DL-7.2, Physiology of Cataract				
Friday Clinical Posting Clinical Posting Clinical Posting OPHTAHL DL-7.2, Physiology of Cataract				
Friday Clinical Posting Clinical Posting Clinical Posting OPHTAHL DL-7.2, Physiology of Cataract				
Friday Clinical Posting Clinical Posting Clinical Posting OPHTAHL DL-7.2, Physiology of Cataract				
Friday Clinical Posting Clinical Posting Clinical Posting OPHTAHL DL-7.2, Physiology of Cataract				
Friday Clinical Posting Clinical Posting Clinical Posting OPHTAHL DL-7.2, Physiology of Cataract				
Friday Clinical Posting Clinical Posting Clinical Posting OPHTAHL DL-7.2, Physiology of Cataract				
Friday Clinical Posting Clinical Posting Clinical Posting OPHTAHL DL-7.2, Physiology of Cataract				

LEC EN 4.47 4.48 STRIDOR & AIRWAY			
EMERGENCIES			

Psy Lec- PS18.3 Theraputics			
23-Sep-2022	24-Sep-2022		
Friday	Saturday		
Clinical Posting			
Clinical Posting			
Clinical Posting			
OPHTAHL DL- 7.4, Classification of	SDL-Failure to thrive PE 2.1 -2.3		
Cataract			

Lecture CT Define
bronchiectasis. Describe clinical
bioinclifectais: Describe clinical features, radilogical findings and management of bronchiectasis
findings and
bronchiectasis

LEC EN 4.36			
DISEASES OF SALIVARY GLAND			
Assessment & feedback Second			
Internal assessment			

	I		
30-Sep-2022	1-Oct-2022		
Friday	Saturday		
Clinical Posting	-		
Clinical Posting			
Clinical Posting			
OPHTAHL DL- 8.1,			
Anatomy of retina			
			
SGT CT Describe			
various causes of			
hypoxia. Describe various oxygen delivery methods			
methods			
SKIN DR 1.1,1.2.,1.3, (Acne)			
(Acne)			
	l		

	*		
Psy Integrated teaching: General			
Medicine PS12.1, PS12.4, PS12.6, PS12.			
7 Psychosomatic disorder			
7-Oct-2022	8-Oct-2022		
Friday	Saturday		
Clinical Posting	Clinical Posting		
Clinical Posting	Clinical Posting		
Clinical Posting	Clinical Posting		
OPHTAHL DL-8.1, Physiology of retina and optic nerve	SDL-Behavioural disorders - PE 4.1-		
and optic nerve	4.6,5.1-5.11		
r			
	l		

	1		
SGT CT Describe			
chest X-ray findings and its interpretation			
SKIN DR 2.1, 2.2, 4.1, 4.2, (Vitiligo + Lichen Planus)			
Planus)			
,			
Psy Integrated teaching: Dermatology PS12.1, PS12.4, PS12.			
Teaching: Dermatology			
6, PS12.7			
Psychosomatic			
Psychosomatic disorders			
	l		

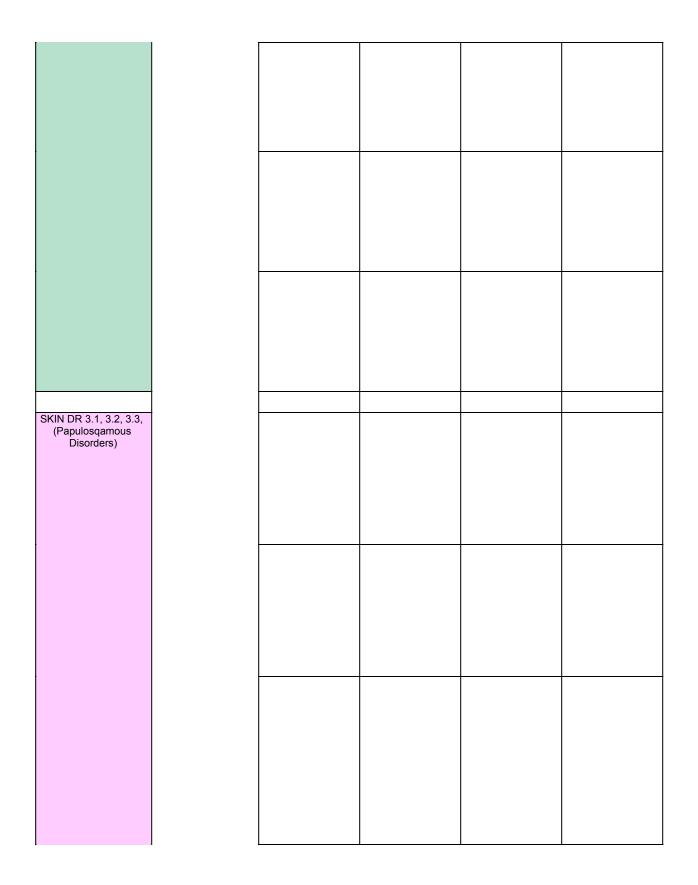
	I	r		
14-Oct-2022	15-Oct-2022			
Friday	Saturday			
Clinical Posting	Clinical Posting			
Clinical Posting	Clinical Posting			
Clinical Posting	Clinical Posting			
OPHTHAL DL-8.4,				
Enumerate and discuss treatment modalities in				
management of diseases of the retina				
Lecture IM 16.3				
Describe and discuss				
the chronic effects of diarrhea including				
malabsorption				

Psy Integrated eaching: Pediatrics S15.1, PS15.3, PS15. Mental retardation,			
SCHOIOSTIC			
backwardness, eurodevelopmental disorders, autism			
uisorders, autism			

te SS

n

21-Oct-2022	22-Oct-2022		
Friday	Saturday		
Clinical Posting	Clinical Posting		
Clinical Posting	Clinical Posting		
Clinical Posting	Clinical Posting		
OPHTHAL DL-8.5, Anatomy and physiology of visual pathway	AETCOM-PE 2.3- Counselling a parent with failing to thrive child		
SGT IM 17.2 Elicit and document and present an appropriate history including aura, precipitating aggravating and relieving factors, associated symptoms that help identify the cause of headaches			



	-			
Psy Integrated				
Psy Integrated teaching: Community medicine PS19.1,				
PS19.2, PS19.4, PS19. 5, PS19.6				
Miscellaneous				
4-Nov-2022	5-Nov-2022			
Friday	Saturday			
Clinical Posting	Clinical Posting			
Clinical Posting	Clinical Posting			
Clinical Posting	Clinical Posting			
-		-	 -	

OPHTHAL DL-91			
OPHTHAL DL-9.1, Anatomy of EOM			
Lecture IM 17.10			
Enumerate the indications for			
emergency care admission and			
admission and immediate supportive			
immediate supportive care in patients with headache			
headache			
SKIN DR 5.1, 5.2, 5.3, 6.1, 6.2 (Scabies + Pediculosis)			
Pediculosis)			
L		L	

OPHTHAL IS-9.2,]
OPHTHAL IS-9.2, Enumerate the types, methods of diagnosis and indications for referral in a patient with heterotropia/ strabismus			
11-Nov-2022	12-Nov-2022		
Friday	Saturday		
Clinical Posting	Clinical Posting		
Clinical Posting	Clinical Posting		
Clinical Posting	Clinical Posting		
OPHTHAL DL-9.2 ,	Clinical Fosting		
Classification of squint			
Lecture IM 18.11 Describe the initial supportive management of a patient presenting with a cerebrovascular accident (CVA)			

SKIN DR 7.1, 7.2, 7.3,	1		
SKIN DR 7.1, 7.2, 7.3, (Fungal Infection)			
Psy Integrated teaching: Forensic PS19.3, PS19.4 Miscellaneous			
PS19.3. PS19.4			
Miscellaneous			
2-Dec-2022	3-Dec-2022		
Friday	Saturday		
Thuay	Caldrady		

Clinical Posting	Clinical Posting		
Clinical Posting	Clinical Posting		
Clinical Posting	Clinical Posting		
OPHTHAL DL9.4 - Enumerate, describe and discuss the causes of avoidable blindness and the National Programs for Control of Blindness (including vision 2020)	AETCOM-PE 3.4- Counsel a parent of a child with developmental delay		
SGT CT Descibe interpretation of Montoux test and its significance			
SKIN DR 8.1, 8.2, 8.3, 8.4, 8.5, 8.6, 8.7 (Viral Infuctions)			
]		

	-	 	-	
Psy Integrated teaching: Tutorials PS17.1 Risk				
assessment for suicide				
9-Dec-2022	10-Dec-2022			
Friday	Saturday	 		
Clinical Posting	Clinical Posting			
Clinical Posting	Clinical Posting			
Clinical Posting	Clinical Posting			
RADIOLOGY Introduction of radiology				
	-			
Lecture IM 18.14	-			
Describe the initial management of a hemorrhagic stroke				
	1			
SKIN DR 9.1, 9.2, 9.3,	ł			
9.4, 9.5, 9.6, 9.7 (Leprosy)				
	-			

_			
	-		
Psy Integrated			
teaching: Tutorials/seminar			
PS18.2 ECT and other modalities like RTMS			
16-Dec-2022	17-Dec-2022		
Friday	Saturday		
Clinical Posting	Clinical Posting		
Clinical Posting	Clinical Posting		
Clinical Posting	Clinical Posting		
Clinical Posting RADIOLOGY X-ray	Clinical Posting AETCOM-PE-6.8- Respecting patient privacy and maintaining confidentiality while dealing with		
Clinical Posting RADIOLOGY X-ray chest findings of Koch' s and consolidation	Clinical Posting AETCOM-PE-6.8- Respecting patient privacy and maintaining confidentiality while dealing with		
Clinical Posting RADIOLOGY X-ray chest findings of Koch' s and consolidation	Clinical Posting AETCOM-PE-6.8- Respecting patient privacy and maintaining confidentiality while dealing with		
Clinical Posting RADIOLOGY X-ray chest findings of Koch' s and consolidation	Clinical Posting AETCOM-PE-6.8- Respecting patient privacy and maintaining confidentiality while dealing with		
Clinical Posting RADIOLOGY X-ray chest findings of Koch' s and consolidation	Clinical Posting AETCOM-PE-6.8- Respecting patient privacy and maintaining confidentiality while dealing with		
Clinical Posting RADIOLOGY X-ray chest findings of Koch' s and consolidation	Clinical Posting AETCOM-PE-6.8- Respecting patient privacy and maintaining confidentiality while dealing with		
Clinical Posting RADIOLOGY X-ray chest findings of Koch' s and consolidation	Clinical Posting AETCOM-PE-6.8- Respecting patient privacy and maintaining confidentiality while dealing with		
Clinical Posting RADIOLOGY X-ray chest findings of Koch' s and consolidation	Clinical Posting AETCOM-PE-6.8- Respecting patient privacy and maintaining confidentiality while dealing with		
Clinical Posting RADIOLOGY X-ray chest findings of Koch' s and consolidation	Clinical Posting AETCOM-PE-6.8- Respecting patient privacy and maintaining confidentiality while dealing with		
Clinical Posting RADIOLOGY X-ray chest findings of Koch' s and consolidation	Clinical Posting AETCOM-PE-6.8- Respecting patient privacy and maintaining confidentiality while dealing with		
Clinical Posting RADIOLOGY X-ray chest findings of Koch' s and consolidation	Clinical Posting AETCOM-PE-6.8- Respecting patient privacy and maintaining confidentiality while dealing with		

	-		
SKIN DR 10.1, 10.2, 10.3, 10.4, 10.5, 10.6,			
10.7, 10.8, 10.9, 10.10, 10.11 (Saxually Transmitted Diseases)			
Psy Integrated teaching: Tutorials/seminar			
PS18.3 Psychological aseessment			
23-Dec-2022	24-Dec-2022		
Friday	Saturday		
Clinical Posting	Clinical Posting		
Clinical Posting	Clinical Posting		
Clinical Posting RADIOLOGY How to	Clinical Posting		
read x-ray ABDOMEN			
	1		
	J		

	•	 	
SGT CT Describe 99			
DOTs under NTEP & its significance			
SKIN DR 10.1, 10.2, 10.3, 10.4, 10.5, 10.6,			
10.7, 10.8, 10.9, 10.10, 10.11 (Saxually Transmitted Diseases)			
Transmitted Diseases)			
30-Dec-2022	31-Dec-2022		
Friday Clinical Posting	Saturday Clinical Posting		
Clinical Posting	Clinical Posting		
Clinical Posting	Clinical Posting		
RADIOLOGY X-ray Spine normal	AETCOM-PE-7.9- Educate and counsel		
Spine normal radiological anatomy	mothers for best practices in breast		
	feeding.		
L	•	•	·

r			
TBCD			
SKIN DR 11.1, 11.2, 11.3 (HIV)			
11.3 (HIV)			
6-Jan-2023	7-Jan-2023		
Friday	Saturday		
Clinical Posting	Clinical Posting		
Clinical Posting	Clinical Posting		
Clinical Posting	Clinical Posting		
	Similar Osting		
RADIOLOGY Bones			
and joint - Normal radiological anatomy.			
	l		

	1			Γ	ı
TBCD					
SKIN DR 12.1, 12.2, 12.3, 12.4, 12.5, 12.6, 12.7 (Dermatitis and					
eczema)					
	-				
	l				
13-Jan-2023	14-Jan-2023				
Friday	Saturday				
Clinical Posting	Holiday				
Clinical Posting					

Clinical Posting			
RADIO LECTURE HR			
CT scan for lungs			
	-		
Lecture IM 22.9			
Enumerate the causes			
and describe the			
clinical and laboratory features of metabolic			
acidosis			
	1		
SKIN DR 13.1, 13.2,	1		
13.3 (vesicubullous Lesions)			
200.0.10)			
	-		
	ļ		
20-Jan-2023	21-Jan-2023		
Friday	Saturday		
Clinical Posting	Clinical Posting		

Clinical Posting	Clinical Posting			
Clinical Posting	Clinical Posting			
RADIO LECTURE Chest X-ray- Abnormal- CVS				
	-			
Lecture IM 22.13				
Identify the underlying acid based disorder based on an ABG report and clinical situation				
situation				
SKIN DR 14.1, 14.2,				
SKIN DR 14.1, 14.2, 14.3, 14.4, 14.5 (Urticaria Angiodema)				
	1			
	1			
	-			
L	1	I	1	<u> </u>

27-Jan-2023	28-Jan-2023		
Friday	Saturday		
Clinical Posting	Clinical Posting		
Clinical Posting	Clinical Posting		
Clinical Posting	Clinical Posting		
RADIO LECTURE X-	AETCOM-PE-8.5-		
ray SPINE and Role of MRI of Spine	Counsel and educate mothers on the best		
	practices in		
	complementary feeding.		
	Ŭ		
TBCD	1		
SKIN DR 15.1, 15.2,	1		
15.3, 15.4, 15.5, 16.1, 16.2 (Pyoderma &			
collagen vascular			
disease)			

		r		
3-Feb-2023	4-Feb-2023			
Friday	Saturday			
Clinical Posting	Clinical Posting			
Clinical Posting	Clinical Posting			
Clinical Posting	Clinical Posting			
	Chinear Posting			
RADIO LECTURE Barium Study and CT scan for bowel				
scan for bowel				
	I		1	

Lecture IM 24.9 Describe and discuss the aetiopathogenesis, clinical presentation, identification, functional changes, acute care, stabilization, management and rehabilitation of CVA in the elderly			
SKIN DR 17.1, 17.2,			
17.3, 17.4, 18.1, 18.2 (Nutritional Deficiencies			
and Systemic diseases related to skin)			
related to skin)			
L	l		L]

		-		-	
			<u> </u>	<u> </u>	
			<u> </u>		
I	1	1	I	1	

		-		-	
			<u> </u>	<u> </u>	
			<u> </u>		
I	1	1	I	1	

		-		-	
			<u> </u>	<u> </u>	
			<u> </u>	<u> </u>	
I	1	1	I	1	

		-	-	
L	I	I	I	

		-		-	
			<u> </u>		
L	I	I		I	

		-			
			<u> </u>		
L	1	I		I	

		-		-	
			<u> </u>		
L	1	I		I	

		-			
			<u> </u>		
L	I	I		I	

		-		
L	1	I	I	

		-		-	
			<u> </u>		
L	1	I		I	

		-		-	
			<u> </u>		
L	I	I		I	

		-		
L	1	I	I	

		-		-	
			<u> </u>		
L	I	I		I	

		-			
			<u> </u>		
L	1	I		I	

		-		-	
			<u> </u>		
L	1	I		I	

		-			
			<u> </u>		
L	1	I		I	

		-		-	
			<u> </u>		
L	I	I		I	

		-		-	
			<u> </u>		
L	1	I		I	

		-		-	
			<u> </u>		
L	1	I		I	

		-			
			<u> </u>		
L	I	I		I	

	<u> </u>	<u> </u>	

Image: set of the			
Image: set of the			
Image: set of the			
Image: set of the			
Image: set of the			
Image: set of the			
Image: series of the series			
Image: set of the			
Image: series of the series			
Image: series of the series			
Image: set of the			
Image: set of the			
Image: set of the			
Image: series of the series			
Image: series of the series			
Image: series of the series			
Image: series of the series			
Image: series of the series			
Image: series of the series			
Image: series of the series			
Image: series of the series			
Image: series of the series			
Image: series of the series			
Image: series of the series			
Image: series of the series			
Image: series of the series			
Image: series of the series			
Image: series of the series			
Image: series of the series			
Image: selection of the			
Image: series of the series			
Image: series of the series			
Image: series of the series			
Image: series of the series			
Image: series of the series	 		
Image: series of the series			
Image: series of the series			
Image: series of the series			
Image: series of the series			
Image: constraint of the sector of the sec			
Image: series of the series			
Image: series of the series			
Image: series of the series			
Image: series of the series			
Image: series of the series			
Image: series of the series			
Image: constraint of the second sec			
Image: state of the state of			
Image: state of the state of			
Image: series of the series			
Image: state of the state of			
Image: series of the series			
Image: selection of the			
Image: selection of the			
Image: selection of the			
Image: selection of the			
Image: select			
Image: state Image: state<			
Image: second			
Image: second			
Image: constraint of the second sec			
Image: Constraint of the second sec			
Image: Constraint of the second sec			
Image: Constraint of the second sec			

	<u> </u>	<u> </u>	

	<u> </u>	<u> </u>	<u> </u>	

	[
		<u> </u>	<u> </u>	
L	1			

1	1	1	1	

1	1	1		1

r			
1	1		ı – – – – – – – – – – – – – – – – – – –

I	I		1 1

		[
			<u> </u>	<u> </u>	
L	1	1			

Image: select	 r	r		1
Image: select				
Image: series of the series				
Image: series of the series				
Image: set of the				
Image: series of the series				
Image: set of the				
Image: set of the				
Image: set of the				
Image: select				
Image: set of the				
Image: set of the				
Image: set of the				
Image: series of the series				
Image: series of the series				
Image: series of the series				
Image: series of the series				
Image: series of the series				
Image: selection of the				
Image: selection of the				
Image: set of the				
Image: series of the series				
Image: selection of the				
Image: series of the series				
Image: series of the series				
Image: series of the series				
Image: series of the series				
Image: series of the series				
Image: border base in the section of the section o				
Image: series of the series				
Image: series of the series				
Image: series of the series				
Image: series of the series				
Image: series of the series				
Image: series of the series				
Image: series of the series				
Image: series of the series				
Image: series of the series				
Image: series of the series				
Image: series of the series				
Image: selection of the				
Image: series of the series				
Image: series of the series				
Image: series of the series				
Image: bottom stateImage: bottom stateI				
Image: series of the series				
Image: series of the series				
Image: series of the series				
Image: selection of the				
Image: series of the series				
Image: selection of the				
Image: second				
Image: series of the				
Image: second	 			
Image: series of the				
Image: Constraint of the second sec				
Image: Constraint of the second sec				

]

[I		
L	1	I	

	r		1

L	1	1	1	1	I

		1

L	1	1	1	1	

	<u> </u>	<u> </u>	

1	l		<u> </u>

		<u> </u>	

]

Image: section of the section of th			
Image: set in the			
Image: set in the			
Image: set of the			
Image: set of the			
Image: set of the			
Image: section of the section of th			
Image: section of the section of th			
Image: set of the			
Image: section of the section of th			
Image: set of the			
Image: set of the			
Image: set of the			
Image: set of the			
Image: set of the			
Image: set of the			
Image: set of the			
Image: set of the			
Image: set of the			
Image: set of the			
Image: set of the			
Image: set of the			
Image: section of the section of th			
Image: set of the			
Image: section of the section of th			
Image: set of the			
Image: set of the			
Image: set of the			
Image: set of the			
Image: series of the series			
Image: set of the			
Image: series of the series			
Image: set of the			
Image: set of the			
Image: set of the			
Image: set of the			
Image: set of the			
Image: series of the series			
Image: set of the			
Image: set of the			
Image: set of the			
Image: state in the state in			
Image: set of the			
Image: state of the state of			
Image: state of the state of			
Image: set of the			
Image: state of the state			
Image: state s			
Image: selection of the			
Image: state in the state in			
Image: selection of the			
Image: state of the state			
Image: state of the state			

[1
ļ			

		[]

 -	 	
1		

ļ			
		<u> </u>	

ļ			

ļ			
		<u> </u>	

ļ			

ļ			

ļ			

ļ			

ļ			

ļ			

ļ			

ļ			
		<u> </u>	

ļ			
		<u> </u>	

		<u> </u>	
ļ			

ļ			

ļ			
		<u> </u>	

ļ			

		<u> </u>	
ļ			

ļ			
		<u> </u>	

		<u> </u>	
ļ			

ļ			

L			· · · · · · · · · · · · · · · · · · ·

	<u> </u>	<u> </u>	

Image: set of the			
Image: set of the			
Image: set of the			
Image: set of the			
Image: set of the			
Image: set of the			
Image: series of the series			
Image: set of the			
Image: series of the series			
Image: series of the series			
Image: set of the			
Image: set of the			
Image: set of the			
Image: series of the series			
Image: series of the series			
Image: series of the series			
Image: series of the series			
Image: series of the series			
Image: series of the series			
Image: series of the series			
Image: series of the series			
Image: series of the series			
Image: series of the series			
Image: series of the series			
Image: series of the series			
Image: series of the series			
Image: series of the series			
Image: series of the series			
Image: series of the series			
Image: selection of the			
Image: series of the series			
Image: series of the series			
Image: series of the series			
Image: series of the series			
Image: series of the series	 		
Image: series of the series			
Image: series of the series			
Image: series of the series			
Image: series of the series			
Image: constraint of the sector of the sec			
Image: series of the series			
Image: series of the series			
Image: series of the series			
Image: series of the series			
Image: series of the series			
Image: series of the series			
Image: constraint of the second sec			
Image: state of the state of			
Image: state of the state of			
Image: series of the series			
Image: state of the state of			
Image: series of the series			
Image: selection of the			
Image: selection of the			
Image: selection of the			
Image: selection of the			
Image: select			
Image: state Image: state<			
Image: second			
Image: second			
Image: constraint of the second sec			
Image: Constraint of the second sec			
Image: Constraint of the second sec			
Image: Constraint of the second sec			

	<u> </u>	<u> </u>	

	<u> </u>	<u> </u>	<u> </u>	

	[
		<u> </u>	<u> </u>	
L	1			

1	1	1	1	

1	1	1		

r			
1	1		I I

I	I		1 1

		[
			<u> </u>	<u> </u>	
L	1	1			

Image: select	 r	r		1
Image: select				
Image: series of the series				
Image: series of the series				
Image: set of the				
Image: series of the series				
Image: set of the				
Image: set of the				
Image: set of the				
Image: select				
Image: set of the				
Image: set of the				
Image: set of the				
Image: series of the series				
Image: series of the series				
Image: series of the series				
Image: series of the series				
Image: series of the series				
Image: selection of the				
Image: selection of the				
Image: set of the				
Image: series of the series				
Image: selection of the				
Image: series of the series				
Image: series of the series				
Image: series of the series				
Image: series of the series				
Image: series of the series				
Image: border base in the section of the section o				
Image: series of the series				
Image: series of the series				
Image: series of the series				
Image: series of the series				
Image: series of the series				
Image: series of the series				
Image: series of the series				
Image: series of the series				
Image: series of the series				
Image: series of the series				
Image: series of the series				
Image: selection of the				
Image: series of the series				
Image: series of the series				
Image: series of the series				
Image: bottom stateImage: bottom stateI				
Image: series of the series				
Image: series of the series				
Image: series of the series				
Image: selection of the				
Image: series of the series				
Image: selection of the				
Image: second				
Image: series of the				
Image: second	 			
Image: series of the				
Image: Constraint of the second sec				
Image: Constraint of the second sec				

]

[1		
L	1	I	

	r		1

L	1	1	1	1	I

		1

L	1	1	1	1	

1	l		<u> </u>

		<u> </u>	

]

Image: section of the section of th			
Image: set in the			
Image: set in the			
Image: set of the			
Image: set of the			
Image: set of the			
Image: section of the section of th			
Image: section of the section of th			
Image: set of the			
Image: section of the section of th			
Image: set of the			
Image: set of the			
Image: set of the			
Image: set of the			
Image: set of the			
Image: set of the			
Image: set of the			
Image: set of the			
Image: set of the			
Image: set of the			
Image: set of the			
Image: set of the			
Image: section of the section of th			
Image: set of the			
Image: section of the section of th			
Image: set of the			
Image: set of the			
Image: set of the			
Image: set of the			
Image: series of the series			
Image: set of the			
Image: series of the series			
Image: set of the			
Image: set of the			
Image: set of the			
Image: set of the			
Image: set of the			
Image: series of the series			
Image: set of the			
Image: set of the			
Image: set of the			
Image: state in the state in			
Image: set of the			
Image: state of the state of			
Image: state of the state of			
Image: set of the			
Image: state of the state			
Image: state s			
Image: selection of the			
Image: state in the state in			
Image: selection of the			
Image: state of the state			
Image: state of the state			

[1
ļ			

		[]

 -	 	
1		

ļ			
		<u> </u>	

ļ			

		<u> </u>	
ļ			

ļ			

ļ			

ļ			

ļ			
		<u> </u>	

ļ			

ļ			
		<u> </u>	

ļ			

ļ			

ļ			
		<u> </u>	

ļ			

ļ			

ļ			

ļ			
		<u> </u>	


ļ			


		<u> </u>	
ļ			


ļ			
		<u> </u>	

ļ			
		<u> </u>	

L			· · · · · · · · · · · · · · · · · · ·








Г

		_
		_
		-





1		





-	


\vdash		
1		
\vdash		
⊢		
1		
-	 	
1		
\vdash		
1		
\vdash		
1		
-		
1		
1		
1		
1		
1		
1		
1		
1		
1		
1		
_		















_		 	

<u> </u>	 	
<u> </u>	 	


ļ	


I		

Г





L	







<u> </u>	









	 	_
1		

	 	_

I	

I	